# The effectiveness of advice solicitation and social peers in an energy recommender system

Alain Starke
Human-Technology Interaction Group
Eindhoven University of Technology
Eindhoven, the Netherlands
A.D.Starke@tue.nl

## **ABSTRACT**

In face-to-face interactions, advice acceptance depends on how it is presented, as well as a number of social factors. For example, some persons are inclined to accept advice from an expert if they possess little domain knowledge. In contrast, if such advice is unsolicited, persons might only accept advice from a trusted source, such as a family member. Whether these mechanisms also play a role in the recommender context is unknown, even though advice solicitation may be particularly important in domains where a recommender user seeks behavioral change (e.g. energy conservation, healthy eating). This study examines the role of advice solicitation (i.e. whether one asks for advice or simply receives it) and advice source (i.e. either explained in social terms or not) in our 'Saving Aid' energy recommender system. Through a web-based user study with 252 participants, we find that allowing users to solicit advice themselves increases their perceived level of trust with our energy recommender system, compared to users that are presented unsolicited advice. In turn, we find that trust positively affects user satisfaction levels, as well as the number of chosen energy-saving measures. We discuss how system designers should consider how advice is presented and in which context.

## **CCS CONCEPTS**

- Information Systems → Decision Support Systems
- Human-centered Computing → User Studies

#### **KEYWORDS**

Recommender Systems, Behavioral Change, Energy Conservation, User Experience, Advice Solicitation

## 1 Introduction

When one gives another person advice, it is often worded in no uncertain terms what the other person should do, for example by saying "You should buy this item". Such advice may be unsolicited by the other person and, therefore, not accepted. In other situations, much more precaution is taken by sharing one's

IntRS '19: Joint Workshop on Interfaces and Human Decision Making for Recommender Systems, September 19, 2019, Copenhagen, Denmark.

Copyright © 2019 for this paper by its authors. Use permitted under Creative Commons License Attribution 4.0 International (CC BY 4.0).

own behavior: "this is what I would do", even though this might not be as persuasive. In addition, whether one's advice is accepted might actually depend on who is giving advice: a good friend or a stranger [2, 35].

Research has examined the effects of advice form, task difficulty, and advice source on whether this advice is accepted by others [3, 6, 10]. Although each of these factors are important on their own [6], their interplay might affect advice acceptance differently. For example, advice given by those who are similar or who are trusted, is more likely to be accepted than advice given by strangers [14]. However, if the task or decision at hand is difficult, one might be more likely to trust and to accept expert advice instead [9]. Nonetheless, this also depends on whether the advice is asked for or unsolicited [12, 13].

Such mechanisms of advice-taking are given little attention in an HCI context, but may impact whether a user actually acts on presented recommendations. Most recommender systems tend to be prescriptive in presenting their content ("chosen for you"), and do not consider whether some users prefer to browse for appropriate content instead. Moreover, although it has been shown that explaining recommendation in terms of social peers increases the likelihood that items are chosen [4], as well as evaluated satisfactorily [17, 28], these findings are usually limited to social network applications.

The interplay between advice solicitation and advice source might be particularly important in domains where behavioral change is part of the recommender ecosystem, such as energy conservation and health [18, 25, 29, 33]. There, personalization is merely the starting point of persuading a user to take up a new habit [7, 24, 31]. For example, besides predicting which specific energy-saving measures are appropriate for a user, the use of social comparison and peer feedback might ultimately persuade that user to change his or her energy conservation habits [23, 27]. Moreover, there is evidence that users might only be willing to change their habits if they have solicited advice themselves, instead of the advice being 'forced' upon them [12].

Furthermore, energy recommender systems need to consider that each behavior has a different execution difficulty [25, 29]. An effective energy recommender should persuade its users to choose and perform more energy-efficient behaviors [18, 29, 32]. Whether a user is willing to only make a small change in his conservation habits (e.g. changing one's light bulbs), or a large one (e.g. installing solar PV), may depend on which other users have already adopted a certain behavior [1, 23, 27].

# 1.1 Research Question

This paper examines whether advice solicitation affects how a recommender system and its advice are evaluated. For example, some users benefit from browsing a recommender's personalized interface [15], without requiring an explicit description of each item's fit. Moreover, whether users wish to solicit advice themselves or that unsolicited advice is accepted, may depend on the advice's source. In this case, we examine whether the advice is explained in social terms or not, coming from either the system itself, a similar user, or an expert.

We posit the following research question:

[RQ]: To what extent do advice solicitation and social advice affect a user's perception and evaluation of an energy recommender system?

In the upcoming section, we discuss which psychological concepts underlie advice-giving and taking, and how advice solicitation and social advice might influence these. In addition, to generate energy recommendations, we present a 'light personalization' algorithm using the psychometric Rasch model. In section 3, we present our 'Saving Aid' recommender system.

# 2 Related Work

# 2.1 Advice form, acceptance, and autonomy

When someone receives advice in a face-to-face situation, three different motives on the advisee's part are found to be important [3, 26]: increasing one's decision accuracy, minimizing decision effort, and maintaining autonomy. Whereas the first two are typically addressed by recommender systems in the human-computer interaction domain, the latter has received less attention in a personalization context.

One's autonomy in decision-making has traditionally been defined as one's need to resist influence or coercion, or to strive for independence [22]. Although this begs the question why persons with a high need for autonomy would seek advice from others [20, 22], let alone recommender systems, much of the advice and personalization that one faces in life is unsolicited [12]. Even so, it is arguably inevitable that also a highly-autonomous person requires advice from others for complex decisions where he or she lacks domain knowledge.

How advice is evaluated, appears to depend on the interplay between how advice representation and the advisee's autonomy [5, 6]. For instance, prescriptive advice ('you should do X') is typically evaluated worse than descriptive advice ('I would do X'), if the person has a high need for autonomy [6]. However, if the advice source has a high level of perceived expertise, unsolicited and prescriptive advice tends to be evaluated more favorably, compared to advice coming from a stranger [6, 13]. This may be particularly important when a user lacks the capabilities to make an accurate decision [20], causing the user's need for autonomy to diminish. For example, a recommender system that presents items that are unfamiliar to a user, might want to explain its recommendations in terms of other expert users.

Furthermore, unsolicited advice also tends to be accepted when it is given by a friend or family member [10, 12]. However, some users might feel as if the added social sources are 'butting in', an experience that is often associated with unsolicited aid and which usually leads to poor rates of advice acceptance [3, 8].

Advice solicitation impacts advice acceptance, regardless of whether the advice is of high quality or not. According to Fisher et al. [8], negative responses to aid (e.g. recommended items) often stem from the recipient's perceived threat to self-esteem or autonomy. This is conceptualized as 'threat to face' [12]: positive face equals one's positive self-image, whereas negative face relates to one's autonomy and control over one's own life [8]. Threats to both types of face are lower when an advice recipient (or user) seems to have asked for advice [12]. Threat to face seems to be more important in conflict-avoiding cultures, such as those found in eastern Asia [21].

In the context of an energy recommender system, the addition of social sources might only work if the user has an option to solicit advice or not, as it might otherwise pose a threat to one's autonomy and, in turn, decrease the trust and quality of the recommended advice. Hence, we expect that allowing users to solicit advice leads to different evaluations of a recommender system in terms of trust and quality, compared to a system that presents unsolicited advice. Moreover, we expect this effect to depend on how the advice is explained, using either social peers or not.

# 2.2 Personalization in energy recommenders

Our research question is contextualized in the household energy domain. Previous energy recommender studies have shown that a simple personalization algorithm, based on the psychometric Rasch model, can lead to positive changes in user evaluations [29]. This item response theory model assumes that all energy-saving measures and persons share a one-dimensional trait for the goal of saving energy [34], which manifests itself as a single measurement scale.

The Rasch model is an operationalization of 'Campbell's Paradigm' [16]. This attitude theory postulates that one's energy-saving attitude becomes apparent through the behavioral steps that one is willing to take. Put differently, the more measures one takes with the goal of saving energy, the stronger one's energy-saving attitude is expected to be [16, 29, 34]. In a similar vein, these energy-saving measures are assumed to differ in how difficult they are to perform, which is operationalized as their behavioral costs [16]. Measures that are performed less often are assumed to have higher behavioral costs, and vice versa [16, 34].

The Rasch model is described in Equation 1. A person n with an attitude  $\theta_n$  that exceeds the behavioral costs  $\delta_i$  of an energy-saving measure i, has a high probability P of performing such measure:  $P\{X_{ni}=1\}$ . In contrast, that probability is expected to be low if that person's attitude is much lower than the behavioral costs of the measure at hand:

$$P\{X_{ni} = 1\} = \frac{e^{\theta n - \delta_i}}{1 + e^{\theta n - \delta_i}} \tag{1}$$

Using the Rasch model, Starke et al. [29] have reliably fitted a one-dimensional scale of 79 energy-saving measures. These are either one-time investments ("insulate the exterior walls"), or frequent curtailment behaviors ("turn off lights after leaving a room"). The construct is used in the current study to present a list of personalized energy-saving measures that strike the right balance between attractiveness (the behavioral costs are not too high for the user's attitude) and novelty (the user is expected to not already perform each measure), by minimizing the difference between a user's energy-saving attitude and a measure's behavioral costs. If attitude and behavioral costs are equal, a measure's engagement probability is 50% (cf. Equation 1).

## 3 Method

To investigate how advice solicitation and social advice explanations affect a user's evaluation of an energy recommender system, we performed a between-subjects web study. To do so, we developed the 'Saving Aid' recommender system (cf. Figure 2), a free-to-use 'web shop' that presented attitude-tailored energy-saving measures based on a user's past behavior and the Rasch model. Users could choose any number of measures they wished to perform in the weeks following the study, which would be sent to them by email.

## 3.1 Procedure

Figure 1 depicts the general procedure of the current recommender study, which was similar to the procedure used in an earlier study of Starke et al. [29]. First, we estimated each user's energy-saving attitude, by surveying their current energy-saving behavior. Similar to other studies [30, 31], we used a short survey of thirteen energy-saving measures. To do so, we divided the Rasch scale in thirteen subsets across its entire behavioral cost range (from  $\delta = -4.41$  to  $\delta = 4.42$ ;  $M_{\delta} = 0.05$ ), and randomly sampled a measure from each subset. For each measure, users had to indicate whether they already performed it ('yes' or 'no'), or that a measure did not apply to their housing situation (e.g. energy-efficient garden lighting did not apply to a user who did not own a garden).

The estimated attitude  $\theta$  was based on the number of 'yes' responses. We used the average behavioral cost level  $\delta$  of the equivalent Rasch scale subset. For example, if a user had submitted six 'yes' responses, the attitude was estimated to be equal to the average behavioral costs of the sixth subset.

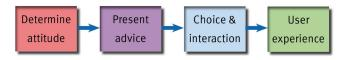


Figure 1. Procedure of the current recommender study.

Subsequently, users were navigated to the 'Saving Aid' interface, which is shown in Figure 2. It presented the Rasch scale of 79 energy-saving measures in ascending order of behavioral costs (from 'popular' to 'challenging'), which users were free to navigate. The name, costs (NL: 'Kosten') and kWh

savings (NL: 'Besparing') of each measure were listed. To personalize the Saving Aid, it first presented the best fitting measures according to the Rasch model (cf. Equation 1), presenting those that were closest to a user's attitude in terms of their behavioral costs. Users were then asked to choose (NL: 'Kies') any number of measures they would like to perform in the weeks following the study. As soon as users had finished navigating the interface and had chosen measures, they were presented a questionnaire on how they perceived the presented recommendations, as well as how they evaluated the system.

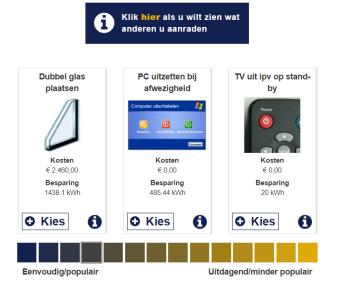


Figure 2. Interface of the 'Saving Aid' energy recommender system (in Dutch). 79 measures were presented in ascending order of behavioral costs (labeled as ranging from 'easy/popular' on the left, to 'challenging/less popular' on the right), and could be freely navigated using the colored blocks. Each measure listed its name (e.g. "Install double-glazed windows" on the left), as well as its investment costs (NL: "Kosten") and projected kWh Savings (NL: "Besparing"). The text at the top: "klik hier [...] u aanraden," translates to "click here if you would like to see what others recommend you".

## 3.2 Research Design

How the advice and the recommender interface were presented, was subject to a 3x2 between-subjects research design. For each condition, we changed how advice was presented. On the one hand, we discerned between three different sources of advice: pointing out that specific measures were recommended by either an expert, similar users, or the system itself. These would be added as explanations to the system's solicitation button (cf. top of Figure 2) or the unsolicited measures (cf. Figure 3).

On the other hand, we differentiated between two levels of advice solicitation. In the unsolicited advice condition, users were immediately presented three different energy-saving measures in the pop-up screen depicted in Figure 3. They were free to choose any of these measures, or could continue to the main interface. In the solicited advice condition, users were only shown a pop-up that explained how the interface worked, after which they could continue to the main Saving Aid interface. However, users could solicit personalized recommendations in the main interface by clicking a button, which is depicted at the top of Figure 2: 'click here if you want to see what others would recommend to you'.

Als u tevreden bent met uw keuzes gaat u naar het winkelwagentje en klikt u op de 'Doorgaan' knop. We kunnen de geselecteerde maatregelen dan naar u sturen.



Figure 3. The pop-up screen in the unsolicited condition, which presented energy-saving advice immediately after attitude calibration. Similar to Figure 2, each measure's name, costs, and kWh savings was listed. This example depicts advice explained through an expert source (NL: "expert advies"). Cropped off the top of the image is an explanatory text in Dutch. Users could choose (NL: "Kies") any of these measures if they wished to perform them.

# 3.3 Participants

In total, 260 participants used our Saving Aid recommender system and finished the subsequent questionnaire. Among them, 110 participants were recruited from the Jan Frederik Schouten database of Eindhoven University of Technology, while others were recruited through posts on social media (e.g. Twitter, Facebook, etc.) Each participant entered a raffle in which they had a 20% probability to win €15. We omitted 8 participants from analysis, as they either had finished the study in no more than 2 minutes, or showed no variation in their answers on the evaluation questionnaire.

Eventually, we analyzed a sample of 252 participants (50.8% female), which had a mean age of 31.9 years (SD = 16.0), and who on average chose 8.9 measures (SD = 9.1). Furthermore, approximately half of the sample was still a university student, who typically lived in shared apartments. Most of these students had an income that fell below  $\in 1000$ .

## 3.4 Measures

## 3.4.1. Objective aspects

The different recommender conditions (presenting either solicited or unsolicited advice, from either a similar source, an expert, or the system itself) were considered as objective changes in the interface. We tested whether these changes affected how users perceived the presented recommendations and, in turn, evaluated the system. Furthermore, we also examined whether this led to changes in the number of chosen measures.

Upon analysis, we observed that only half of all users in the 'solicited' condition had actually clicked to solicit personalized recommendations (cf. Figure 2). Since we expected that either inspecting a recommendation list or not could affect how users perceived and evaluated the system, we decided to discern between three groups of solicitation instead: unsolicited advice (i.e. baseline), no advice solicitation (did not click), and advice solicitation. Since testing a 3x3 design with a sample of 252 participants would only allow us to detect rather large effects, we collapsed the three social conditions (system, similar, or expert) into two: advice from either a social or non-social source. This allowed us to interpret the results with sufficient statistical power. Note that we found no significant differences between similar and expert advice in a separate analysis.

## 3.4.2. Subjective aspects

We surveyed users on five subjective constructs: perceived recommendation quality, perceived system trust, threat to negative face (i.e. whether one's autonomy is affected), system satisfaction, and choice satisfaction. For all these aspects, users were presented survey items on 7-point Likert scales and were asked to indicate to what extent they agreed with each item. The used questionnaire items are described in Table 1.

As prescribed by Knijnenburg and Willemsen [19], we submitted all responses to a confirmatory factor analysis (CFA) using ordinal dependent variables. Table 1 reports only three user experience constructs, as we could not include the threat to face construct in our analysis, for it had high cross loadings with all other aspects in our model. Moreover, we could not discern choice satisfaction from the system satisfaction construct, since it violated divergent validity [19]. The remaining constructs met the guidelines for convergence validity, as the average variance explained (AVE) for each construct was higher than 0.5, and had a good internal consistency (0.8 <  $\alpha$  < 0.9) [11].

# 4 Results

We used Structural Equation Modeling (SEM) to organize all objective and subjective constructs, including relevant interactions, into a path model. As prescribed by Knijnenburg and Willemsen [19], a confirmatory factor analysis was performed first (cf. Table 1), after which we tested a fully saturated model and performed stepwise removal of non-significant relations. Figure 4 depicts the final path model, which had an excellent fit:  $\chi^2(113) = 131.625$ , p = 0.11, CFI = 0.995, TLI = 0.996, RMSEA = 0.026, 90%-CI: [0.000,0.042].

Table 1. Results of the confirmatory factory analysis on user experience. Items without loading were removed from the final model, while the Choice Satisfaction and Threat to Negative Face aspects were excluded as they violated divergent validity. The average variance explained (AVE) and Cronbach's Alpha of other aspects met the prescribed guidelines [11, 19].

Aspect	Item	Loa- ding
Choice Satisfaction	I am happy with the measures I've chosen I know several measures that are better than the ones I selected I would recommend some of the chosen measures to others I am looking forward to implement the chosen measures The measures I've chosen fit me seamlessly	
Perceived Rec. Quality	I found the recommended measures to be attractive	.813
AVE: .68	The recommended measures fitted my preferences	.857
Alpha: .82	The recommended measures were relevant to	.731
	me The Saving Aid proposed too many bad measures I did not like any of the measures	
Perceived Sys. Trust	I think that the Saving Aid was telling me the truth	.756
,	I expected the Saving Aid to be truthful	.670
AVE: .72 Alpha: .88	The Saving Aid was honest The Saving Aid was sufficiently knowledgeable to present advice	.747
	The Saving Aid had the best intentions	.624
System satisfaction	The Saving Aid has made me more aware of my energy-saving behavior	.546
4177 =0	I would like to use the Saving Aid more often	.663
AVE: .70 Alpha: .88	I make better decisions using the Saving Aid The Saving Aid helps me to find appropriate measures	.710 .620
	The Saving Aid allowed me to choose measures easily	
Threat to Negative	The Saving Aid respected my autonomy and the choices I made	
Face	The Saving Aid did not impose anything on me	
	I was free to choose any measure	
	I did not feel forced to take the Saving Aid's advice	

#### 4.1 Advice solicitation

Figure 4 shows two effects of advice solicitation on how the recommender system and its advice were perceived. First, users who had the option to solicit advice and actually did so ('advice solicitation'), reported higher levels of system trust than those who were presented unsolicited advice:  $\beta$  = .414, p < 0.05. This suggested that users who asked for personalized advice perceived the system as more trustworthy, than those who immediately faced unsolicited advice, regardless of the social source. A bootstrapped test of indirect effects towards system

satisfaction showed that this effect was significant, mediated by perceived trust:  $\beta$  = .151, 95%-CI: [0.004,0.298], p = .044.

Second, Figure 4 also shows two different effects of users who were in the solicited condition, but who did not solicit advice. If such advice was offered using a socially-laden explanation (either through expert advice or similar peers), it negatively impacted the perceived recommendation quality compared to the unsolicited, non-social baseline:  $\beta$  = -1.18, p < 0.01. In contrast, non-social explanations positively affected the perceived recommendation quality compared to the unsolicited baseline:  $\beta$  = .41, p < 0.05. Since non-soliciting users did not actually see a list of highlighted energy-saving recommendations, it was possible they evaluated the main interface instead, which confounds a clear interpretation of this result.

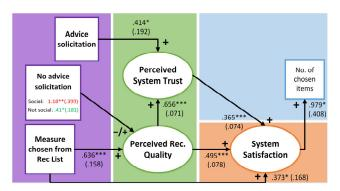


Figure 4. Structural Equation Model (SEM). The numbers on the arrows represent  $\beta$ -coefficients, standard errors are denoted between brackets. The effects between the latent subjective constructs are standardized and can be considered as correlations. Aspects are grouped by color: objective system aspects are purple, interaction aspects are blue, subjective aspects are green, and experience aspects are orange. \*\*\* p < 0.001, \*\* p < 0.01, \* p < 0.05.

## 4.2 System evaluation and choice behavior

Figure 4 depicts that users who had chosen a measure from either a solicited or unsolicited recommendation list, perceived the recommendation quality to be higher than those who did not:  $\beta$  = .636, p < 0.001. Furthermore, Figure 4 shows two different pathways in which higher levels of recommendation quality increase other subjective aspects. First, higher perceived recommendation quality positively affected perceived trust and, in turn, system satisfaction. Besides this mediated effect, Figure 4 also shows a positive, direct path from recommendation quality to system satisfaction, as well as a positive effect from users choosing a recommended measure to system satisfaction.

Moreover, a positive evaluation of the system also led users to choose more energy-saving measures:  $\beta$  = .979, p < 0.05. Although it could be possible to reverse this particular causal direction (e.g. more choices led to higher satisfaction levels), the current pathway was consistent with previous energy recommender studies [18, 29], and led to the best model fit statistics.

## 5 Discussion

As one of the first to do so, this study has applied the phenomenon of face-to-face advice solicitation (asking for advice or not) to the HCI domain. We have investigated to what extent solicitation and social explanations of advice affect how a user perceives and evaluates an energy recommender system.

To do so, we have developed the 'Saving Aid' system, from which users could choose any number of energy-saving measures they would like to perform. It employs a simple personalization algorithm, using the psychometric Rasch model, to generate appropriate attitude-tailored recommendations for each user. In this personalized advice context, we have found small differences in how our energy recommender system is evaluated, based on whether advice is solicited by users or presented without being explicitly solicited.

Our results show that users who have solicited personalized recommendations report higher system trust levels, compared to those who are presented unsolicited advice. It could be that users wish to maintain control over which items they inspect, and that a system that immediately determines which three items are appropriate, is perceived as less trustworthy. The fact that most recommender research does not consider whether some users wish to solicit advice themselves, seems to be a missed opportunity, since higher trust levels in a recommender could have important second-order effects. Indeed, in this study, we find that users who report higher trust levels, also choose more energy-saving measures as a result of a positive user experience.

Furthermore, we find mixed results for perceived recommendation quality across social conditions. Users who have the opportunity to solicit advice but do not do so, report lower levels of recommendation quality if advice is explained in terms of similar peers or experts, compared to users who face unsolicited social advice. This effect reverses for non-social explanations, as users who are presented the opportunity to solicit system advice report higher recommendation quality than those who are presented unsolicited system advice. These findings either suggest that adding social explanations to unsolicited advice could mitigate a user's feeling that the system is 'butting in', or that users who could solicit advice might not be interested in additional social advice after inspecting the main Saving Aid interface. However, these comparisons only apply to those who have not clicked, which has probably increased the differences between conditions.

Our results resonate with earlier findings on inspectability and control in social recommender systems [17], which has shown to positively affect system evaluation. Furthermore, it shows that findings from the advice-giving and taking literature on face-to-face interactions *do* translate to the HCI context [e.g. 3, 12]. Even though the interactions in a typical recommender system are hardly anthropomorphic, the principles of trust, quality, and possibly autonomy might also translate to personalized HCI. These factors may be particularly important in domains where users wish to change their lifestyle, such as health and energy conservation, which often rely on social proof to achieve behavioral change [1, 27].

## 5.1 Limitations

Unfortunately, we could not relate our path model constructs to choice satisfaction, for it violated divergent validity. However, the strong correlation between both system and choice satisfaction suggests that trust would also have a positive effect on how users evaluate their choices, which has shown to positively affect the probability that chosen measures are actually implemented and a user's behavior is changed [29].

Our findings are confounded by not all users soliciting advice in the 'solicitation condition'. This has prevented us from analyzing our original research design, which has now overlooked any differences between specific social explanations, either a similar peer or an expert. Although this should be further investigated in a follow-up study, the discrepancy between social and non-social explanations of advice seems to be an important finding in itself, which is also demonstrated by the interaction effect in our path model.

Furthermore, in studies on face-to-face interactions, advice solicitation is typically related to personality concepts as autonomy and threat to face. Due to a violation of divergent validity in our path model, we have been unable to test whether a violation of autonomy has decreased trust. Nonetheless, our study still shows that changes in the recommender interface, due to advice solicitation and social explanations, lead to changes in system perception and choice behavior, and should be considered in future recommender designs.

#### **ACKNOWLEDGMENTS**

We thank Nena van As, Jochem Bek, and Boy Janissen for their time and effort to conduct this study and discuss its implications. This work is part of the Research Talent program with project number 406-14-088, which is financed by the Netherlands Organization for Scientific Research (NWO). It was also made possible by funding from the Niels Stensen Fellowship.

# **REFERENCES**

- Allcott, H. 2011. Social norms and energy conservation. Journal of Public Economics. 95, 9–10 (Oct. 2011), 1082–1095.
   DOI:https://doi.org/10.1016/j.jpubeco.2011.03.003.
- [2] Bo Feng and MacGeorge, E.L. 2010. The Influences of Message and Source Factors on Advice Outcomes. Communication Research. 37, 4 (Aug. 2010), 553–575. DOI:https://doi.org/10.1177/0093650210368258.
- [3] Bonaccio, S. and Dalal, R.S. 2006. Advice taking and decision-making: An integrative literature review, and implications for the organizational sciences. Organizational Behavior and Human Decision Processes. 101, 2 (Nov. 2006), 127–151. DOI:https://doi.org/10.1016/j.obhdp.2006.07.001.
- [4] Bonhard, P. and Sasse, M.A. 2006. 'Knowing me, knowing you' Using profiles and social networking to improve recommender systems. BT Technology Journal. 24, 3 (Jul. 2006), 84–98. DOI:https://doi.org/10.1007/s10550-006-0080-3.
- [5] Caplan, S.E. and Samter, W. 1999. The role of facework in younger and older adults' evaluations of social support messages. *Communication Quarterly*. 47, 3 (1999), 245–264.
- [6] Dalal, R.S. and Bonaccio, S. 2010. What types of advice do decision-makers prefer? Organizational Behavior and Human Decision Processes. 112, 1 (May 2010), 11–23. DOI:https://doi.org/10.1016/j.obhdp.2009.11.007.
- [7] Ekstrand, M.D. and Willemsen, M.C. 2016. Behaviorism is Not Enough: Better Recommendations Through Listening to Users. Proceedings of the 10th ACM Conference on Recommender Systems (New York, NY, USA, 2016), 221–224.
- [8] Fisher, J.D., Nadler, A. and Whitcher-Alagna, S. 1982. Recipient reactions to aid. Psychological Bulletin. 91, 1 (1982), 27.

- [9] Gino, F. and Moore, D.A. 2007. Effects of task difficulty on use of advice. *Journal of Behavioral Decision Making*. 20, 1 (Jan. 2007), 21–35. DOI:https://doi.org/10.1002/bdm.539.
- [10] Gino, F., Shang, J. and Croson, R. 2009. The impact of information from similar or different advisors on judgment. Organizational Behavior and Human Decision Processes. 108, 2 (Mar. 2009), 287–302. DOI:https://doi.org/10.1016/j.obhdp.2008.08.002.
- [11] Gliem, J.A. and Gliem, R.R. 2003. Calculating, Interpreting, And Reporting Cronbach's Alpha Reliability Coefficient For Likert-Type Scales. (2003).
- [12] Goldsmith, D.J. 2000. Soliciting advice: The role of sequential placement in mitigating face threat. Communication Monographs. 67, 1 (Mar. 2000), 1–19. DOI:https://doi.org/10.1080/03637750009376492.
- [13] Goldsmith, D.J. and Fitch, K. 1997. The Normative Context of Advice as Social Support. Human Communication Research. 23, 4 (Jun. 1997), 454–476. DOI:https://doi.org/10.1111/j.1468-2958.1997.tb00406.x.
- [14] Harvey, N. and Fischer, I. 1997. Taking Advice: Accepting Help, Improving Judgment, and Sharing Responsibility. Organizational Behavior and Human Decision Processes. 70, 2 (May 1997), 117–133. DOI:https://doi.org/10.1006/obhd.1997.2697.
- [15] Herlocker, J.L., Konstan, J.A., Terveen, L.G. and Riedl, J.T. 2004. Evaluating Collaborative Filtering Recommender Systems. ACM Trans. Inf. Syst. 22, 1 (Jan. 2004), 5–53. DOI:https://doi.org/10.1145/963770.963772.
- [16] Kaiser, F.G., Byrka, K. and Hartig, T. 2010. Reviving Campbell's Paradigm for Attitude Research. Personality and Social Psychology Review. 14, 4 (Nov. 2010), 351–367. DOI:https://doi.org/10.1177/1088868310366452.
- [17] Knijnenburg, B.P., Bostandjiev, S., O'Donovan, J. and Kobsa, A. 2012. Inspectability and control in social recommenders. Proceedings of the sixth ACM conference on Recommender systems (2012), 43–50.
- [18] Knijnenburg, B.P., Willemsen, M. and Broeders, R. 2014. Smart sustainability through system satisfaction: Tailored preference elicitation for energy-saving recommenders. Proceedings 20th Americas Conference on Information Systems (AMCIS 2014): Smart Sustainability: The Information Systems Opportunity (Savannah, Georgia, United States, 2014).
- [19] Knijnenburg, B.P. and Willemsen, M.C. 2015. Evaluating recommender systems with user experiments. Recommender Systems Handbook. Springer. 309–352.
- [20] Koestner, R., Gingras, I., Abutaa, R., Losier, G.F., DiDio, L. and Gagné, M. 1999. To Follow Expert Advice When Making a Decision: An Examination of Reactive Versus Reflective Autonomy. *Journal of Personality*. 67, 5 (1999), 851–872. DOI:https://doi.org/10.1111/1467-6494.00075.
- [21] Meyer, E. 2014. The culture map: Breaking through the invisible boundaries of global business. Public Affairs.
- [22] Murray, H.A. 1938. Explorations in personality: A clinical and experimental study of fifty men of college age. (1938).
- [23] Nolan, J.M., Schultz, P.W., Cialdini, R.B., Goldstein, N.J. and Griskevicius, V. 2008. Normative social influence is underdetected. *Personality and social psychology bulletin*. 34, 7 (2008), 913–923.
- [24] Schäfer, H., Hors-Fraile, S., Karumur, R.P., Calero Valdez, A., Said, A., Torkamaan, H., Ulmer, T. and Trattner, C. 2017. Towards Health (Aware) Recommender Systems. Proceedings of the 2017 International Conference on Digital Health (New York, NY, USA, 2017), 157–161.
- [25] Schäfer, H. and Willemsen, M.C. 2019. Rasch-based Tailored Goals for Nutrition Assistance Systems. Proceedings of the 24th International Conference on Intelligent User Interfaces (New York, NY, USA, 2019), 18–29.
- [26] Schrah, G.E., Dalal, R.S. and Sniezek, J.A. 2006. No decision-maker is an Island: integrating expert advice with information acquisition. *Journal of Behavioral Decision Making*. 19, 1 (Jan. 2006), 43–60. DOI:https://doi.org/10.1002/bdm.514.
- [27] Schultz, P.W., Nolan, J.M., Cialdini, R.B., Goldstein, N.J. and Griskevicius, V. 2007. The constructive, destructive, and reconstructive power of social norms. *Psychological science*. 18, 5 (2007), 429–434.
- [28] Sharma, A. and Cosley, D. 2013. Do social explanations work?: studying and modeling the effects of social explanations in recommender systems. Proceedings of the 22nd international conference on World Wide Web (2013), 1133–1144
- [29] Starke, A., Willemsen, M. and Snijders, C. 2017. Effective User Interface Designs to Increase Energy-efficient Behavior in a Rasch-based Energy Recommender System. Proceedings of the Eleventh ACM Conference on Recommender Systems (New York, NY, USA, 2017), 65–73.
- [30] Starke, A., Willemsen, M.C. and Snijders, C. 2015. Saving Energy in 1-D: Tailoring Energy-saving Advice Using a Rasch-based Energy Recommender System. DMRS (2015), 5–8.
- [31] Starke, A.D. 2019. Supporting energy-efficient choices using Rasch-based recommender interfaces. (2019).
- [32] Tomkins, S., Isley, S. and Getoor, L. 2018. Sustainability at Scale: Towards Bridging the Intention-Behavior Gap with Sustainable Recommendations. Proceedings of the 12th ACM Conference on Recommender Systems (Vancouver, British Columbia, Canada, 2018), 214–218.

- [33] Trattner, C. and Elsweiler, D. 2017. Food Recommender Systems: Important Contributions, Challenges and Future Research Directions. arXiv:1711.02760 [cs]. (Nov. 2017).
- [34] Urban, J. and Ščasný, M. 2016. Structure of Domestic Energy Saving: How Many Dimensions? Environment and Behavior. 48, 3 (Apr. 2016), 454–481. DOI:https://doi.org/10.1177/0013916514547081.
- [35] Yaniv, I., Choshen-Hillel, S. and Milyavsky, M. 2011. Receiving advice on matters of taste: Similarity, majority influence, and taste discrimination. Organizational Behavior and Human Decision Processes. 115, 1 (May 2011), 111–120. DOI:https://doi.org/10.1016/j.obhdp.2010.11.006.