Overview of the HASOC track at FIRE 2020: Hate Speech and Offensive Content Identification in Indo-European Languages

Thomas Mandl^{*a*,*g*}, Sandip Modha^{*b*}, Gautam Kishore Shahi^{*c*}, Amit Kumar Jaiswal^{*d*,*h*}, Durgesh Nandini^{*e*}, Daksh Patel^{*f*}, Prasenjit Majumder^{*g*} and Johannes Schäfer^{*a*}

^aUniversity of Hildesheim, Germany

^bLDRP-ITR, Gandhinagar, India

^cUniversity of Duisburg-Essen, Germany

^dUniversity of Bedfordshire, United Kingdom

^hUniversity of Leeds, United Kingdom

^eUniversity of Bamberg, Germany

^fDalhousie University, Halifax, Canada

^gDA-IICT, Gandhinagar, India

Abstract

With the growth of social media, the spread of hate speech is also increasing rapidly. Social media are widely used in many countries. Also Hate Speech is spreading in these countries. This brings a need for multilingual Hate Speech detection algorithms. Much research in this area is dedicated to English at the moment. The HASOC track intends to provide a platform to develop and optimize Hate Speech detection algorithms for Hindi, German and English. The dataset is collected from a Twitter archive and pre-classified by a machine learning system. HASOC has two sub-task for all three languages: task A is a binary classification problem (Hate and Not Offensive) while task B is a fine-grained classification problem for three classes (HATE) Hate speech, OFFENSIVE and PROFANITY. Overall, 252 runs were submitted by 40 teams. The performance of the best classification algorithms for task A are F1 measures of 0.51, 0.53 and 0.52 for English, Hindi, and German, respectively. For task B, the best classification algorithms achieved F1 measures of 0.26, 0.33 and 0.29 for English, Hindi, and German, respectively. This article presents the tasks and the data development as well as the results. The best performing algorithms were mainly variants of the transformer architecture BERT. However, also other systems were applied with good success.

Keywords

Hate speech, Offensive Language, Multilingual Text Classification, Online Harm, Machine Learning, Evaluation, BERT

Forum for Information Retrieval Evaluation, December 16–20, 2020, Hyderabad, India

☆ mandl@uni-hildesheim.de (T. Mandl); sandip_ce@ldrp.ac.in (S. Modha); gautam.shahi@uni-due.de (G.K. Shahi); amitkumarj441@gmail.com (A.K. Jaiswal); durgeshnandini16@yahoo.in (D. Nandini);

dakshpatel68@gmail.com (D. Patel); p_majumder@daiict.ac.in (P. Majumder);

johannes.schaefer@uni-hildesheim.de (J. Schäfer)

D 0000-0002-8398-9699 (T. Mandl); 0000-0003-2427-2433 (S. Modha); 0000-0001-6168-0132 (G.K. Shahi);

0000-0001-8848-7041 (A.K. Jaiswal); 0000-0002-9416-8554 (D. Nandini)

© 2020 Copyright for this paper by its authors. Use permitted under Creative Commons License Attribution 4.0 International (CC BY 4.0).

CEUR Workshop Proceedings (CEUR-WS.org)

1. Introduction: Hate Speech and Its Identification

The large quantity of posts on social media has led to a growth in problematic content. Such content is often considered harmful for a rationale and constructive debate [1]. Many countries have defined more and more detailed rules for dealing with offensive posts [2, 3]. Companies and platforms are also concerned about problematic content. Problematic content and in particular hate speech has been a growing research area. Linguists have analysed and described various forms of hate speech [4]. Political scientists and legal experts search for ways to regulate platforms and to handle problematic content without oppressing free speech [5].

The identification of hate speech within large collections of posts has led to much research in information science and computer science. Much research is carried out within big internet platforms. It is important to provide open resources to keep the society informed about the current performance of technology and the challenges of hate speech identification.

Algorithms are continuously improved and diverse collections for a variety of related tasks and for several languages are being generated and analysed. Collections were built recently for many languages [6], e.g. for Greek, [7], Portuguese [8], Danish [9], Mexican Spanish [10] and Turkish [11]. The availability of several benchmarks allows better analysis of their differences and their reliability [12].

HASOC contributes to this research, in this second edition, a different approach for creating the data was applied. The two main tasks and the languages were kept identical for better comparison with the results from HASOC 2019 [13].

2. HASOC Task Description

In HASOC 2020, two tasks in the research area of Hate Speech detection are proposed. These two sub-tasks are offered for all three languages: Hindi, German and English. We chose in particular Hindi and German as languages fewer less resources. HASOC also provides a testbed for English to see how the algorithms perform in comparison to a language with many resources. Below is a description of each task.

2.1. Sub-task A: Identifying Hate-Offensive and Non Hate-Offensive content (Binary)

This task focuses on Hate speech and Offensive language identification offered for English, German, and Hindi. Sub-task A is coarse-grained binary classification in which participating system are required to classify tweets into two classes, namely: Hate and Offensive (HOF) and Non- Hate and offensive (NOT).

- **NOT Non Hate-Offensive**: This post does not contain any Hate speech, profane, offensive content.
- HOF Hate and Offensive: This post contains Hate, offensive, and profane content.

RT @rjcmxrell: im not fine, i need you	NOT	NONE
You be playin= I'm tryna fuck	HOF	PRFN
RT @femmevillain: jon snow a punk ass bitch catelyn was right to	HOF	OFFN
bully him		
Buhari His Not Our President, I'm Ready To Go To Prison – Ayo Ade-	NOT	NONE
banjo Dares FG https://t.co/XXR6VRRI5b		
This shit sad af "but I don't have a daddy" you niggas gotta do better	HOF	HATE
by these kids they didn't ask to be here.		
RT @GuitarMoog: As for bullshit being put about by people who do	HOF	PRFN
know better, neither of the two biggest groups in the EP are going to		
get		

Examples for each class from the data set

2.2. Sub-task B: Identifying Hate, Profane and Offensive posts (fine-grained)

This sub-task is a fine-grained classification also offered for English, German, and Hindi. Hatespeech and offensive posts from the sub-task A are further classified into three categories:

- HATE Hate speech: Posts under this class contain Hate speech content. Ascribing negative attributes or deficiencies to groups of individuals because they are members of a group (e.g. all poor people are stupid) would belong to this class. In more detail, this class combines any hateful comment toward groups because of race, political opinion, sexual orientation, gender, social status, health condition or similar.
- **OFFN Offensive**: Posts under this class contain offensive content. In particular, this refers to degrading, dehumanizing or insulting an individual. Threatening with violent acts also belongs to this class.
- **PRFN Profane**: These posts contain profane words. Unacceptable language in the absence of hate and offensive content. This typically concerns the usage of obscenity, swearwords and cursing.

Some examples for posts from all classes from the final set are shown in Table 1.

3. Dataset Description

Most hate speech datasets, including HASOC 2019 [13], are sampled by crawling social media platforms or addressing their API using keywords considered relevant for hate speech or scrapping hashtags. As a variant, these methods are used to find user of social media who frequently posts hate speech message and collect all message from their timeline [14]. All of these methods are based on hand crafted lists of hate speech related terms. This may introduce a bias because this process might limit the collection to topics and word which are remembered. An empirical analysis [15] has pointed out that these practices may lead to bias. It concluded that datasets that are created using focused sampling exhibit more bias than those crated by random sampling. Furthermore, deep learning or machine learning models that reported the

Class	English	German	Hindi
NOT	1,852	1,700	2,116
HOF	1,856	673	847
PRFN	1,377	387	148
HATE	158	146	234
OFFN	321	140	465
Sum	3,708	2,373	2,963

Statistical overview of the Training Data

Class	English	German	Hindi
NOT	391	392	466
HOF	423	134	197
PRFN	293	88	27
HATE	25	24	56
OFFN	82	36	87
Sum	814	526	663

Table 3

Statistical overview of the Development Data for providing performance measures during submission

Class	English	German	Hindi
NOT	395	393	436
HOF	418	133	226
PRFN	287	89	36
HATE	33	33	57
OFFN	87	30	104
Sum	813	526	662

Table 4

Statistical overview of the Test Data for determining the final results

best results on these biased datasets substantially underperform on benchmark datasets sampled using different keywords. Similar observations on bias induced from training data were also reported [16]. However, fully random sampling leads to dataset with very few hate speech samples which requires much more manual annotation.

One of the HASOC 2020 dataset's main objectives is to minimize the impact of bias in the training data. The observations made during previous research Wiegand et al. [15], Davidson et al. [16] inspired us to develop a hate speech dataset based on a sampling process which relies on less input. The final size of the training, development and testing sets are shown in Tables 2, 3 and 4. The development set was used to calculate the metrics for participants during the campaign.

During planning for HASOC 2020, the organizers searched for tweets collections and iden-

tified archive.org¹. We have downloaded the entire archive for month May 2019. The archive contains tweets on an hourly basis. The volume of the tweets for a full day is around 2.25 GB in compressed format and 22.9 GB in uncompressed format. To obtain a set of hateful tweet, we developed a sampling method that will be presented in the next paragraph.

After downloading the archive of tweets, we extracted English, German, and Hindi tweets using the language attribute provided by the Twitter metadata. We trained a SVM machine learning model with word features weighted by TF-IDF without considering any further features.

For the dataset development, the entire May 2019 archive was crawled for German. For English and Hindi the archives of 1st, 10th and 19th May 2019 were crawled. We used Python scripts for filtering.

We found an average of some 1301000 tweets for English from the archive for each day. We sampled only 35000 tweets as potential hate speech candidates. Similarly, the average volume of Hindi tweets is around 24000 tweets and the amount of German tweets is around 12500.

To obtain potentially hateful tweets in English, we have trained the SVM model on the OLID [17] and HASOC 2019 dataset. The purpose was to create a weak binary classifier that gives an F1-score around 0.5. We have tested these models on the English tweets that were extracted from the archive. We considered all the tweets that are classified as hateful by the week classifier. We added 5 percent of the tweets which were not classified as hateful randomly. The main idea behind this merge is to ensure that the final dataset contains an equal distribution of hateful and non-hateful tweets. Then this set of English tweets was distributed to the annotators using heuristics within the platform. Out of 35000 tweets, some 2600 tweets were labeled as potentially hateful tweets by the classifier.

The Hindi dataset was prepared using the same method, but the SVM model was trained with the TRAC corpus [18] and the HASOC 2019 corpus. The average total no of the potential hate speech around 5700 out of 24000(around 24 percent). The German dataset was extracted from the archive using the SVM model that was trained with the dataset from GERMeval 2018 [19] ² and the dataset from HASOC 2019. It is worth to note that the number of the potentially hateful tweets found for in English and Hindi is substantially higher than for German (more than ten times). Therefore, we had to crawl the entire month May 2019 to obtain a dataset of reasonable size for German. The weak classifier based on a SVM labeled only 150 (around 1.25 percent) tweets as a potentially hateful tweets.

3.1. Data Annotation

All tweets in these sets were annotated manually by people who use social media in the respective language. The annotators were students who received a small amount of money for their work. They were neither aware how the tweets were collected nor did they know about the classification result of a tweet.

Tweet allocation for annotations The tweet allocation was performed in such a way that each tweet was annotated twice. In case when there was a conflict in the annotation between

¹https://archive.org/details/archiveteam-twitter-stream-2019-05

²https://projects.cai. fbi.h-da.de/iggsa/

Annotation table en				
Show 10 + entries			Search:	
Showing 1 to 8 of 8 entries				
Text id	Text	Judgement		
1126997245847584768	@Alyssa_Milano @benshapiro He couldn't have come off like more of a terrified, whiny little baby if he tried!	Task 1	Task 2	Submit
				Submit
			OFFN	Reset
			PRFN	
	Cannot decide? Report here.			

Figure 1: Screenshot of annotation interface: Tweet View

the first two annotators, the tweet is automatically scheduled to be assigned to a third annotator who had not yet seen the respective tweet. This way we ensured the integrity of the annotation, and try to avoid human bias. Annotators could also report tweets for a variety of reasons. In cases a particular tweet was reported by both the initial annotators, then it is considered as an outlier and not used further while generating the dataset. However, the resources for labelling were limited, so not all conflict cases could be resolved by a third annotation.

Annotation Platform and Process During the labelling process, the annotators for each language engaged with an online system to judge the tweets. The online system presented the text of the tweet only and users had to make the decision. The annotation system allows the oversight of the process so that progress can be monitored.

The interface of the system can be seen in Figure 1 and Figure 2. For Hindi and German, native speakers were contracted as annotators. For English, students from India (Gujarat) were contracted who are educated in English and who use social media regularly in English. The annotators were given short guidelines that contained the information as mentioned in section 2.1 and 2.2. Apart from the definitions listed above, the guidelines listed the following rules.

- Dubious cases which are difficult to decide even for humans, should be left out.
- Content behind links is not considered
- Hashtags are considered
- · Content in other languages is not labelled, but notified

The annotators met online in brief meetings during the process at least twice for each language. They discussed the guidelines and borderline cases in order to find a common practice and interpretation of hate speech.

Nevertheless, the process remains highly subjective, and even after discussions of questionable often no agreement could be reached. This lies in the nature of Hate Speech and its perception by humans. Overall, the new sampling method led to a large portion of profane content.

♥ ^Ф Tweet Management for en			
TOTAL SINGLE ANNOTATED 3% 97%	TOTAL DOUBLE (OR MORE) ANNOTATED 84%	TOTAL REPORTED 11% E	
	Distribute REPORTED TWEETS	🕜 Update minimum annotations for a tweet	
To distribute all UNASSIGNED TWEETS, Click here	To distribute all REPORTED TWEETS, Click here		
Note: This will distribute the unassigned tweets amongst all ACTIVE the users.	Note: This will re-distribute all the reported tweets amongst all ACTIVE the users.	Note: This will re-distribute all the reported tweets amongst all ACTIVE the users.	
Choose a file to upload. (Only CSV allowed)		Browse	
L. Upload			

Figure 2: Screenshot of Annotation Interface: Management View

Language	Task	Agreement(%)
English	Task A	82.7
	Task B	69.2
Hindi	Task A	65.4
	Task B	56.4
German	Task A	83.3
	Task B	78.7

Inter-coder reliability of different task across different language

3.2. Inter-Coder Reliability

We randomly assigned the data to the annotators, and two or three annotators annotated each tweet at a time. For tweets with three annotators the majority vote was considered. For the tweets annotated by two annotators, we used these two approaches, case I: When both annotators voted for the same judgment, this majority decision is accepted. Case II: Two annotators contradict each other, and we considered the rating of the more reliable annotator. We measured the reliability of the annotators with heuristics based on the overlap of their previous annotations with others. The data were annotated by 11, 11 and 8 different annotators for Hindi, English, and German.

The first round data was annotated by different annotators, and the majority vote was considered, the annotation agreement is shown in table 5. For the disagreed data, we considered the second round of annotation. For the English and German language, we considered the voting of the most reliable voters. The algorithm used for determining the voting reliability of each annotator is shown in figure 3. For Hindi, we re-annotated the conflicted data with different annotators.

Ale	gorithm 1 To assign the best voting	
	procedure ANNOTATORS(<i>labelleddata</i>) > 1	ranking the annotator's reliability
2:	$annotators \leftarrow [List of annotators]$	taining the annotator 5 renability
<u>-</u> . 3:	$total voting \leftarrow [Number voting done by$	v each annotator]
4:	$majorityvote \leftarrow [Count the majority]$, <u> </u>
5:	$assign_score \leftarrow [Assign 1 if the the m]$	1/
6:	$averagescore \leftarrow assign_score $ \triangleright take	
	each annotator	
7:	$ranking \leftarrow averagescore$	\triangleright Ranking of all annotators
8:	if conflict in annotation then	_
9:	$annotator \leftarrow best_annotator$	\triangleright Pick the best annotator
10:	$label \gets best_voting$	\triangleright Voting of best_annotator
11:	return label	

Figure 3: Data annotation based on reliability of annotators

4. Participation and Evaluation

This section details the participants submission and the evaluation method in each of the three language sub-tasks i.e., English, German and Hindi. Each language tasks consist of 2 sub-tasks and registered teams were able to take part in any of the sub-tasks respectively. There were 116 registered participants and 40 teams finally submitted results.

4.1. Submission Format

The submission and evaluation of experiments was handled on Codalab ³. The system can be seen in figure 4.

4.2. Performance Measure

We posed two sub-tasks for each of the languages - English, German and Hindi. As each of the language sub-tasks contains multiple classes with non-uniform numbers of samples, we decided to use an item weighted measure to rank the submission of the teams, in our case the *macro* F1 measure.

4.3. Evaluation Timeline

The participants could receive online access to the training data and worked on the tasks. The data of HASOC 2019 was also available for participants, however, not many reported using it. During that phase, they could observe their performance based on the development set. In particular, the position relative to other teams is interesting.

• Release of Training data: September 15, 2020

³https://competitions.codalab.org/competitions/26027

CodaLab

CodaLab		Му	Competitions Help	DA-LD-Hildesheim 🗸
Competition				
Hate Speech and Offensive Content Identification in Multiple Landwales	DC 2020 (FIRE 2020) d by amitkumarjaiswal - Current server ti	me: Nov. 12, 2020, 3:15 p.m. UTC		
	uhase <mark>I: Sub-task A</mark> , 2020, midnight UTC	End Competition Ends Sept. 28, 2020, 11:59 a.m. UTC		
Learn the Details Phases	Participate Results F	orums Đ		
Overview Evaluation & Submission Terms and Conditions Data Timeline Organizers Results	Content Ide Languages The large fraction of hate sp societies. Offensive languag to another person and open increasingly found on the w rational critical discourse (Hi time, open societies need to regimes. As a consequence,	D Hate Speech a entification in Inc (HASOC) 2020 (exech and other offensive and objectio e such as insulting, hurtful, derogatory of or others undermines objective discu eb and can lead to the radicalization o abermas 1984). Objectionable content of find an adequate way to react to such many platforms of social media websi omatically identify suspicious posts. O	do-Europea challenge! or obscene content direct ussions. Such type of lang of debates. Public opinion can pose a threat to dem or content without imposir tes monitor user posts. Th	es a huge challenge to cted from one person juage can be more forming requires nocracy. At the same ng rigid censorship his leads to a pressing

Figure 4: Screenshot of HASOC Codablab Website

• Result submission on Codalab: September 27, 2020

Overall, more than 252 experiments were submitted.

5. Results for Tasks

This section gives the results of the participating systems. They are ordered by language and each subsection reports of both tasks. Unfortunately, a description was not submitted for all systems. All metrics in the following tables are reported for the test set 4. The results overall prove that the task of identifying and further classifying hate speech of offensive language is still challenging. No F1 score above 0.55 could be achieved. These scores are lower than those achieved for the HASOC 2019 dataset [13].

5.1. Hindi

The results for Hindi are shown in Tables 6 and 7. The submission data shows the performance and the date of submission in Figures 5 and 6. It suggests that the leaderboard on the website was helpful for some teams to improve their score.

Rank	Team Name	Entries	F1 Macro average
1	NSIT_ML_Geeks	1	0.5337
2	Siva	1	0.5335
3	DLRG	2	0.5325
4	NITP-AI-NLP	1	0.5300
5	YUN111	1	0.5216
6	YNU_OXZ	2	0.5200
7	ComMA	4	0.5197
8	Fazlourrahman Balouchzahi	3	0.5182
9	HASOCOne	1	0.5150
10	HateDetectors	2	0.5129
11	IIIT_DWD	1	0.5121
12	LoneWolf	2	0.5095
13	MUM	2	0.5033
14	IRLab@IITVaranasi	2	0.5028
15	CONCORDIA_CIT_TEAM	1	0.5027
16	QutBird	2	0.4992
17	Oreo	2	0.4943
18	CFILT IIT Bombay	1	0.4834
19	TU Berlin	1	0.4678
20	JU	1	0.4599

Results Task A Hindi: Top 20 Submission

The best result for task A received an F1 score of slightly above 0.53. This can be considered a low score and the tasks proved to be more challenging than the HASOC 2019 experiments. The 10 best submissions received very similar scores.

The best system applied a BiLSTM with 1 layer and fastText word embeddings as basic representation for the input [20]. The submission at position 3 has not used any deep learning but a lexical approach with TF-IDF weighting and a SVM for classification. This system also translated the tweets automatically to augment the set of available training samples[21]. The fourth system has applied the BERT model distilBERT-base for different languages [22].

For task B, the performance is even lower and the best experiment reaches only a score above 0.33. However, the first system has a much better performance than the following submissions. Rank 2 to 10 score again very similar.

For the best ranked system, uses fine-tuned BERT model for the classification [23]. The second-ranked system was already successful for task A. It applied a BiLSTM and fastText as basic representation[20]. The third ranked team from LDRP-ITR experimented with BERT and GPT-2. For this run, they used a CNN which conducted a bigram and a trigram analysis in parallel and fused the results [24].

Rank	Team Name	Entries	F1 Macro average
1	Sushma Kumari	1	0.3345
2	NSIT_ML_Geeks	1	0.2667
3	Astralis	1	0.2644
4	Oreo	1	0.2612
5	Siva	1	0.2602
6	HASOCOne	2	0.2574
7	MUM	3	0.2488
8	ComMA	5	0.2464
9	AI_ML_NIT_Patna	1	0.2399
10	IIIT_DWD	1	0.2374
11	CFILT IIT Bombay	1	0.2355
12	CONCORDIA_CIT_TEAM	1	0.2323
13	HateDetectors	1	0.2272
14	YUN111	1	0.2100
15	SSN_NLP_MLRG	2	0.2063

Results Task B Hindi: Top 15 Submission

5.2. German

The results for German are shown in Tables 8 and 9. The submission data is given in Figures 7 and 8. The situation for German is similar to the results of Hindi. The best F1 score is not very high and the best submissions are close to each other.

The best performance for German was achieved using fine-tuned versions of BERT, DistilBERT and RoBERTa [25]. Also the second best system used BERT. The group adapted the upper layer structure of BERT-Ger [26]. Also other systems have applied BERT and variants, e.g. position 4 [27], position 8 [22] and position 14 [28].

For task B, the results are very close together. The best model was submitted by team Siva [29]. The second best submission used ALBERT [28]. For the third rank, experiments with versions of BERT, DistilBERT and RoBERTa were submitted [25]. Huiping Shi used a self-attention model [30].

5.3. English

English attracted most experiments for both tasks. The results for English are shown in tables 10 and 11. Again, submission data is summarized in Figures 9 and 10. The performance differences between the top 30 teams are extremely small. The relative improvement is about 5%. Like for Hindi and German, the F1-measure shows rather low values. The best system achieved a performance of of 0.52.

The best result for English is based on a LSTM which used GloVe embeddings as input [31]. The TU Berlin team used a character based LSTM which performed better than their experiments with BERT [32]. Many other submissions used BERT. The team in position 6 has used a self-developed transformer architecture [30]. The team from IIT Patna used a standard BERT model and reached the third position [33]. The team from Jadavpur University (JU) [34] and one

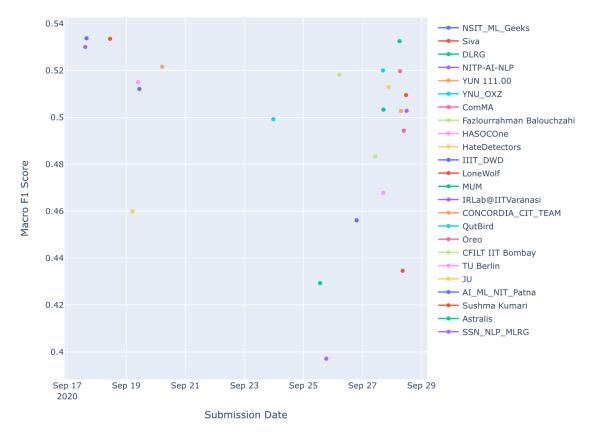


Figure 5: Hindi Task A

team from Yunnan University [27] used RoBERTa. The second team from Yunnan University applied a ensemble of three classifiers including BERT, LSTM and CNN [35].

For task B, the top three systems used BERT and variants. The best result was achieved by team Chrestotes with a F1 value of 0.26 for English [36]. They used a fine-tuned version of BERT. The team HUB from Yunnan University applied ALBERT and BERT. The team ZEUS from Yunnan University applied ALBERT and DPCNN [37].

5.4. Leaderboard

We report the participants statistics at team-level across all of the three languages for the corresponding sub-tasks in Table 12.

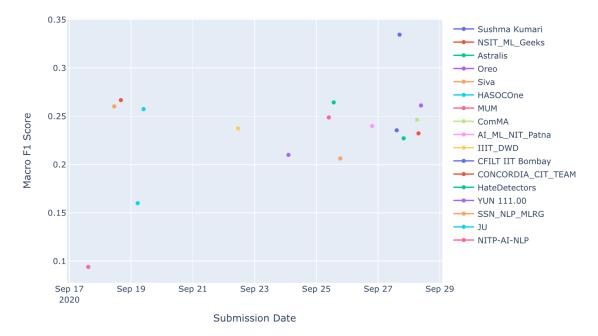


Figure 6: Hindi Task B

Rank	Team Name	Entries	F1 Macro average
1	ComMA	4	0.5235
2	simon	1	0.5225
3	CONCORDIA_CIT_TEAM	1	0.5200
4	YNU_OXZ	3	0.5177
5	Siva	1	0.5158
6	Buddi_avengers	2	0.5121
7	Huiping Shi	2	0.5121
8	NITP-AI-NLP	1	0.5109
9	MUM	1	0.5106
10	HASOCOne	4	0.5054
11	Fazlourrahman Balouchzahi	2	0.5044
12	Oreo	1	0.5036
13	CFILT IIT Bombay	1	0.5028
14	SSN_NLP_MLRG	2	0.5025
15	IIIT_DWD	1	0.5019
16	yasuo	1	0.4968
17	hub	2	0.4953
18	NSIT_ML_Geeks	2	0.4919
19	DLRG	2	0.4843
20	Astralis	1	0.4789

Results Task A German: Top 20 Submissions

#	Team Name	Entries	F1 Macro average
1	Siva	1	0.2943
2	SSN_NLP_MLRG	1	0.2920
3	ComMA	4	0.2831
4	Huiping Shi	1	0.2736
5	CONCORDIA_CIT_TEAM	1	0.2727
6	Astralis	1	0.2627
7	Buddi_avengers	2	0.2609
8	MUM	2	0.2595
9	CFILT IIT Bombay	1	0.2594
10	simon	1	0.2579
11	hub	1	0.2567
12	Oreo	1	0.2542
13	IIIT_DWD	1	0.2513
14	NSIT_ML_Geeks	2	0.2468
15	HASOCOne	4	0.2397

Results Task B German: Top 15 Submissions

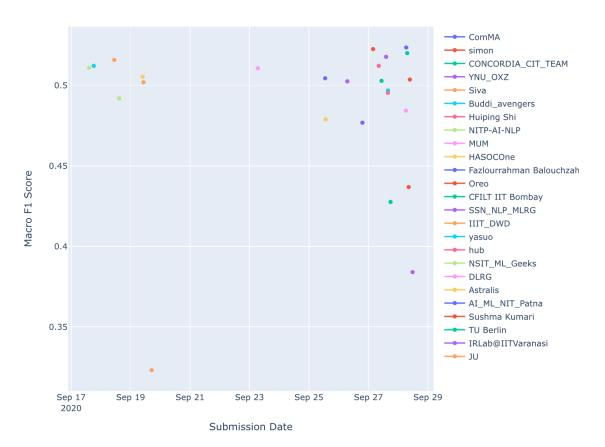


Figure 7: German Task A

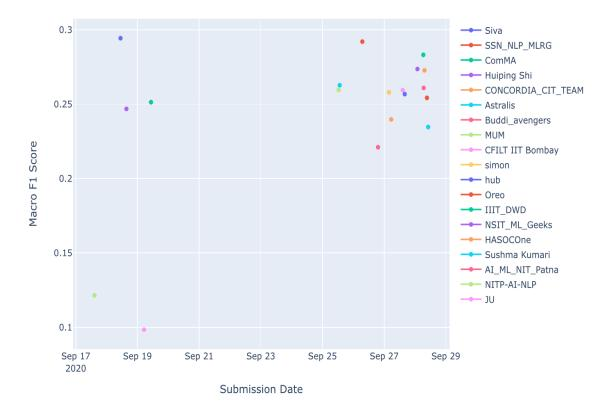


Figure 8: German Task B

Rank			F1 Macro average		
1	IIIT_DWD	1	0.5152		
2	CONCORDIA_CIT_TEAM	1	0.5078		
3	AI_ML_NIT_Patna	1	0.5078		
4	Oreo	6	0.5067		
5	MUM	3	0.5046		
6	Huiping Shi	6	0.5042		
7	TU Berlin	1	0.5041		
8	NITP-AI-NLP	1	0.5031		
9	JU	2	0.5028		
10	HASOCOne	6	0.5018		
11	Astralis	2	0.5017		
12	YNU_WU	3	0.5017		
13	YNU_OXZ	2	0.5006		
14	HRS-TECHIE	6	0.5002		
15	ZYJ	2	0.4994		
16	Buddi_SAP	2	0.4991		
17	HateDetectors	2	0.4981		
18	QutBird	8	0.4981		
19	NLP-CIC	2	0.4980		
20	SSN_NLP_MLRG	1	0.4979		
21	Fazlourrahman Balouchzahi	4	0.4979		
22	Lee	1	0.4976		
23	IRIT-PREVISION	2	0.4969		
24	chrestotes	1	0.4969		
25	zeus	1	0.4954		
26	DLRG	4	0.4951		
27	ComMA	4	0.4945		
28	Siva	1	0.4927		
29	hub	2	0.4917		
30	CFILT IIT Bombay	2	0.4889		

Results Task A English: Top 30 Submissions

Rank	Rank Team Name		F1 Macro average		
1	chrestotes	2	0.2652		
2	hub	1	0.2649		
3	zeus	1	0.2619		
4	Oreo	2	0.2529		
5	Fazlourrahman Balouchzahi	4	0.2517		
6	Astralis	1	0.2484		
7	QutBird	1	0.2450		
8	Siva	1	0.2432		
9	Buddi_SAP	2	0.2427		
10	HRS-TECHIE	4	0.2426		
11	ZYJ	1	0.2412		
12	ComMA	4	0.2398		
13	Huiping Shi	5	0.2396		
14	Buddi_avengers	1	0.2391		
15	MUM	2	0.2388		
16	NSIT_ML_Geeks	1	0.2361		
17	HASOCOne	7	0.2357		
18	IIIT_DWD	1	0.2341		
19	SSN_NLP_MLRG	1	0.2305		
20	HateDetectors	2	0.2299		

Results Task B English: Top 20 Submissions

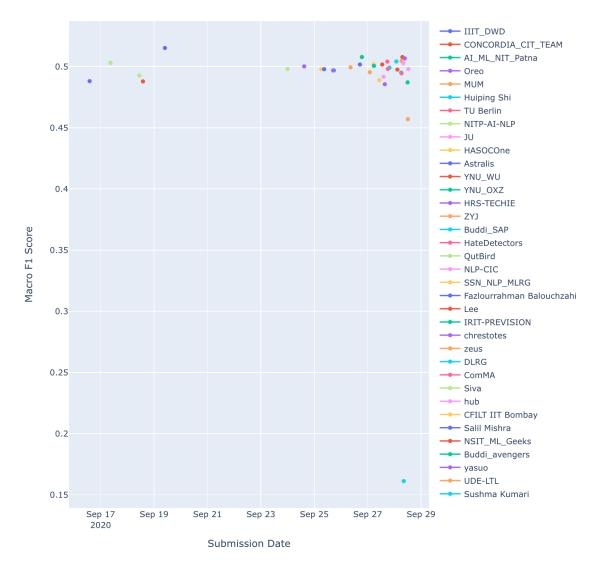


Figure 9: English Task A

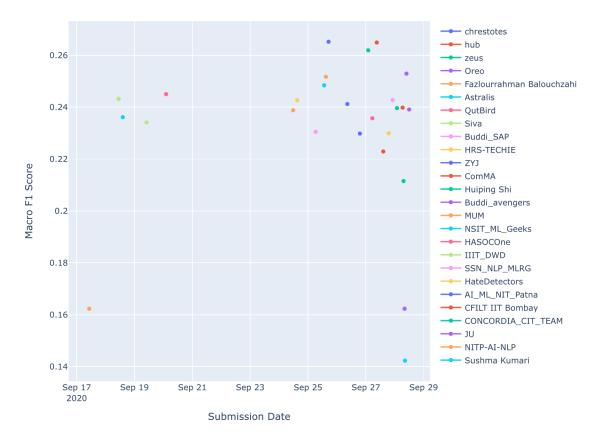


Figure 10: English Task B

DatasetTeamIIIT_DWDIIIT_DWDCONCORDIA_CIT_TEAMAI_ML_NIT_PatnaOreoMUMHuiping ShiTU Berlin	1 1 5 3		umber of F Task A 1 1 1 1	Submissio Task B 1 1 1	on Task A 1 1	Task B
IIIT_DWD1CONCORDIA_CIT_TEAM1AI_ML_NIT_Patna1Oreo6MUM3Huiping Shi6	1 1 5 3	1 1 1 2	1 1 1	1 1	1	1
CONCORDIA_CIT_TEAM1AI_ML_NIT_Patna1Oreo6MUM3Huiping Shi6	1 1 5 3	1 1 2	1	1	-	-
AI_ML_NIT_Patna 1 Oreo 6 MUM 3 Huiping Shi 6	1 5 3	1 2	1		1	
AI_ML_NIT_Patna 1 Oreo 6 MUM 3 Huiping Shi 6	5 3	2		1		1
MUM 3 Huiping Shi 6	3		1		1	1
Huiping Shi e		2	1	1	2	1
	5		1	2	2	3
		5	2	1	-	-
	1	-	1	-	1	-
NITP-AI-NLP 1	1	1	1	1	1	1
JU 2	2	2	1	1	1	1
HASOCOne	5	7	4	4	1	2
Astralis 2	2	1	1	1	1	1
YNU_WU 3	3	-	-	-	-	-
	2	-	3	-	2	-
HRS-TECHIE	5	4	-	-	-	-
ZYJ 2	2	1	-	-	-	-
Buddi_SAP 2	2	2	-	-	-	-
HateDetectors 2	2	2	-	-	2	1
QutBird 8	3	1	-	-	2	-
NLP-CIC 2	2	-	-	-	-	-
SSN_NLP_MLRG 1	1	1	2	1	2	2
Fazlourrahman Balouchzahi 4	1	4	2	-	3	-
Lee 1	1	-	-	-	-	-
IRIT-PREVISION 2	2	-	-	-	-	-
chrestotes 1	1	2	-	-	-	-
zeus 1	1	1	-	-	-	-
DLRG 4	4	-	2	-	2	-
ComMA 4	4	4	4	4	4	5
Siva 1	1	1	1	1	1	1
hub 2	2	1	2	1	-	-
CFILT IIT Bombay 1	1	1	1	1	1	1
Salil Mishra 1	1	-	-	-	-	-
NSIT_ML_Geeks 1	1	1	2	2	1	1
Buddi_avengers 1	1	1	2	2	-	-
yasuo 2	2	-	1	-	-	-
UDE-LTL 2	2	-	-	-	-	-
Sushma Kumari 1	1	1	1	1	1	1
simon -	-	-	1	1	-	-
IRLab@IITVaranasi -	-	-	1	-	2	-
YUN111 -	-	-	-	-	1	1
LoneWolf -	-	-	-	-	2	-
# Teams = 40 8	8	50	40	28	38	25

Statistics of Team-level Submission. The shaded region in yellow colour represents the team participated in all of the language sub-tasks.

6. Discussion and Interpretation

The top teams are are close together. This shows that despite a variety of approaches that was used, no advantage of a particular technology was identified. Most participants used deep learning models and in particular transformer based architectures were popular. Variants of BERT like ALBERT were used much. The best systems for the tasks have applied the following methodology. The best submission for Hindi used a CNN with fastText embeddings as input [20]. The best performance for German was achieved using fine-tuned versions of BERT, DistilBERT and RoBERTa [25]. The best result for English is based on a LSTM which used GloVe embeddings as input [31]. Very heterogeneous approaches led to the best for the respective languages.

For Task B, the best systems reached 0.29 for German, 0.33 [29] for Hindi and 0.26 for English [36]. The fine-grained classification turned out to be a big challenge.

7. Conclusion and Outlook

The results of HASOC 2020 have shown that hate speech identification remains a difficult challenge. The performance measures for the test set in HASOC 2020 have been considerably lower than those for HASOC 2019. This is likely an effect of the different data sampling method. Despite the fact that the method is close to realistic proceedings at a platform, it has led to much profane content. The best results are achieved with state of the art transformer models and its variants like ALBERT. The differences between the results for the three languages are small. This seems to indicate that pre-trained deep learning models have the potential to deliver good performance even for languages with little traditional resources. The organizers hope that the data will be used for further research related to hate speech. Apart from classification, topic modelling, analysis of the reliability of the evaluation and failure analysis seem promising areas of research.

For future evaluations, the analysis of language might need to be supplemented by an analysis of visual material posted in social media. Often, offensive intent can only be seen when considering both text and, e.g. image content [38]. Many hateful tweets are also shared as misinformation. We can also have a look at the hateful tweets, which are spread as misinformation[39, 40, 41].

The identification of offensive content still leaves the social questions unanswered: How to react? Different approaches have been proposed; they reach from deletion [42] to labeling [43] and to counter speech by either bots [44] or humans [45]. Societies need to find strategies adequate for their specific demands. We could also use a different kind of algorithm like a spiking neural network to improve the performance of hate speech detection using temporal and non-temporal features. [46, 47].

8. Acknowledgement

We thank all participants for their submissions and their valuable work. We thank all the jurors who labelled the tweets in a short period of time. We also thank the FIRE organisers for their

support in organising the track.

References

- J. S. Vedeler, T. Olsen, J. Eriksen, Hate speech harms: A social justice discussion of disabled norwegians' experiences, Disability & Society 34 (2019) 368–383.
- [2] N. Asogwa, C. Ezeibe, The state, hate speech regulation and sustainable democracy in africa: a study of nigeria and kenya, African Identities (2020) 1–16.
- [3] T. Quintel, C. Ullrich, Self-regulation of fundamental rights? the EU code of conduct on hate speech, related initiatives and beyond, Fundamental Rights Protection Online: The Future Regulation Of Intermediaries, Edward Elgar Publishing, Summer/Autumn (2019). URL: https://papers.ssrn.com/sol3/papers.cfm?abstract_id=3298719.
- [4] S. Jaki, T. De Smedt, M. Gwóźdź, R. Panchal, A. Rossa, G. De Pauw, Online hatred of women in the incels. me forum: Linguistic analysis and automatic detection, Journal of Language Aggression and Conflict 7 (2019) 240–268. doi:https://doi.org/10.1075/ jlac.00026.jak.
- [5] G. L. Casey, Ending the incel rebellion: The tragic impacts of an online hate group, Loyola Journal of Public Interest Law 21 (2019) 71. URL: https://heinonline.org/HOL/P?h=hein. journals/loyjpubil21&i=79.
- [6] F. Poletto, V. Basile, M. Sanguinetti, C. Bosco, V. Patti, Resources and benchmark corpora for hate speech detection: a systematic review, Language Resources and Evaluation (2020) 1–47. URL: https://doi.org/10.1007/s10579-020-09502-8.
- [7] Z. Pitenis, M. Zampieri, T. Ranasinghe, Offensive language identification in Greek, arXiv preprint arXiv:2003.07459 (2020).
- [8] P. Fortuna, J. R. da Silva, L. Wanner, S. Nunes, et al., A hierarchically-labeled portuguese hate speech dataset, in: Proceedings of the Third Workshop on Abusive Language Online, 2019, pp. 94–104. URL: https://www.aclweb.org/anthology/W19-3510.pdf.
- [9] G. I. Sigurbergsson, L. Derczynski, Offensive language and hate speech detection for Danish, arXiv preprint arXiv:1908.04531 (2019).
- [10] M. E. Aragón, M. Á. Á. Carmona, M. Montes-y Gómez, H. J. Escalante, L. V. Pineda, D. Moctezuma, Overview of MEX-A3T at IberLEF 2019: Authorship and aggressiveness analysis in mexican spanish tweets., in: Iberian Languages Evaluation Forum (IberLEF) SEPLN, 2019, pp. 478–494. URL: http://ceur-ws.org/Vol-2421/MEX-A3T_overview.pdf.
- [11] Ç. Çöltekin, A corpus of turkish offensive language on social media, in: Proceedings of the 12th Language Resources and Evaluation Conference, 2020, pp. 6174–6184.
- [12] K. Madukwe, X. Gao, B. Xue, In data we trust: A critical analysis of hate speech detection datasets, in: Proceedings of the Fourth Workshop on Online Abuse and Harms, 2020, pp. 150–161. URL: https://www.aclweb.org/anthology/2020.alw-1.18/.
- [13] T. Mandl, S. Modha, P. Majumder, D. Patel, Overview of the HASOC track at FIRE 2019: Hate Speech and Offensive Content Identification in Indo-European Languages), in: Working Notes of the Annual Meeting of the Forum for Information Retrieval Evaluation, FIRE, CEUR-WS, 2019. URL: http://ceur-ws.org/Vol-2517/T3-1.pdf.
- [14] J. M. Struß, M. Siegel, J. Ruppenhofer, M. Wiegand, M. Klenner, Overview of germeval

task 2, 2019 shared task on the identification of offensive language (2019). URL: https://doi.org/10.5167/uzh-178687.

- [15] M. Wiegand, J. Ruppenhofer, T. Kleinbauer, Detection of abusive language: the problem of biased datasets, in: Proceedings of the 2019 Conference of the North American Chapter of the Association for Computational Linguistics: Human Language Technologies, Volume 1 (Long and Short Papers), 2019, pp. 602–608.
- [16] T. Davidson, D. Bhattacharya, I. Weber, Racial bias in hate speech and abusive language detection datasets, arXiv preprint arXiv:1905.12516 (2019).
- [17] M. Zampieri, S. Malmasi, P. Nakov, S. Rosenthal, N. Farra, R. Kumar, Predicting the type and target of offensive posts in social media, arXiv preprint arXiv:1902.09666 (2019).
- [18] R. Kumar, A. K. Ojha, B. Lahiri, M. Zampieri, S. Malmasi, V. Murdock, D. Kadar, Proceedings of the second workshop on trolling, aggression and cyberbullying, in: Proceedings of the Second Workshop on Trolling, Aggression and Cyberbullying, 2020. URL: https://www.aclweb.org/anthology/2020.trac-1.0.pdf.
- [19] M. Wiegand, M. Siegel, J. Ruppenhofer, Overview of the GermEval 2018 shared task on the identification of offensive language, in: Proceedings of GermEval 2018, 14th Conference on Natural Language Processing (KONVENS 2018), 2018. URL: https://www.austriaca.at/ 8435-5.
- [20] R. Raj, S. Srivastava, S. Saumya, NSIT & IIITDWD @HASOC 2020: Deep learning model for hate-speech identification in indo-european languages, in: FIRE (Working Notes), CEUR, 2020.
- [21] R. Rajalakshmi, B. Y. Reddy, DLRG@HASOC 2020: A hybrid approach for hate and offensive content identification in multilingual text, in: FIRE (Working Notes), CEUR, 2020.
- [22] S. Kumar, A. Saumya, J. P. Singh, NITP-AINLP@HASOC-Dravidian-CodeMix-FIRE2020: A Machine Learning Approach to Identify Offensive Languages from Dravidian Code-Mixed Text, in: FIRE (Working Notes), CEUR, 2020.
- [23] S. Kumari, Nohate at hasoc2020: Multilingual hate speech detection, arXiv preprint (2021).
- [24] H. Madhu, S. Satapara, H. Rathod, Astralis @HASOC 2020: Analysis on identification of hate speech in indo-european languages with fine-tuned transformers, in: FIRE (Working Notes), CEUR, 2020.
- [25] R. Kumar, B. Lahiri, A. K. Ojha, A. Bansal, ComMA@FIRE 2020: Exploring multilingual joint training across different classification tasks, in: FIRE (Working Notes), CEUR, 2020.
- [26] Q. Que, R. Sun, S. Xie, Simon @HASOC 2020: Detecting hate speech and offensive content in German language with BERT and ensembles, in: FIRE (Working Notes), CEUR, 2020.
- [27] X. Ou, H. Li, YNU OXZ at HASOC 2020: Multilingual Hate Speech and Offensive Content Identification based on XLM-RoBERTa, in: FIRE (Working Notes), CEUR, 2020.
- [28] A. Kalaivani, D. Thenmozhi, SSN NLP MLRG @HASOC-FIRE2020: Multilingual hate speech and offensive content detection in indo-european languages using ALBERT, in: FIRE (Working Notes), CEUR, 2020.
- [29] S. Sai, Y. Sharma, Siv@HASOC-Dravidian-CodeMix-FIRE-2020: Multilingual Offensive Speech Detection in Code-mixed and Romanized Text, in: FIRE (Working Notes), CEUR, 2020.
- [30] H. Shi, X. Zhou, Huiping Shi @HASOC 2020: Multi-topk self-attention with k-max pool-

ing for discrimination between hate, profane and offensive posts, in: FIRE (Working Notes), CEUR, 2020.

- [31] A. K. Mishra, S. Saumya, A. Kumar, IIIT_DWD@HASOC 2020: Identifying offensive content in multitask indo-european languages, in: FIRE (Working Notes), CEUR, 2020.
- [32] S. Mohtaj, V. Woloszyn, S. Möller, TUB at HASOC 2020: Character based LSTM for hate speech detection in indo-european languages, in: FIRE (Working Notes), CEUR, 2020.
- [33] K. Kumari, J. P. Singh, AI_ML NIT Patna @HASOC 2020: BERT Models for Hate Speech Identification in Indo-European Languages, in: FIRE (Working Notes), CEUR, 2020.
- [34] B. Ray, A. Garain, JU at HASOC 2020: Deep learning with RoBERTa and random forest for hate speech and offensive content identification in Indo-European languages, in: FIRE (Working Notes), CEUR, 2020.
- [35] Z. Zhang, Y. Wu, H. Wu, YUN DE at HASOC 2020 subtask a: Multi-model ensemble learning for identifying hate speech and offensive language, in: FIRE (Working Notes), CEUR, 2020.
- [36] T. Ezike, M. Sivanesan, Chrestotes at HASOC 2020: Bert Fine-tuning for the Identification of Hate Speech and Offensive Language in Tweets, in: FIRE (Working Notes), CEUR, 2020.
- [37] S. Zhou, R. Fu, J. Li, Zeus at HASOC 2020: Hate speech detection based on ALBERT-DPCNN, in: FIRE (Working Notes), CEUR, 2020.
- [38] D. Kiela, H. Firooz, A. Mohan, V. Goswami, A. Singh, P. Ringshia, D. Testuggine, The hateful memes challenge: Detecting hate speech in multimodal memes, arXiv preprint arXiv:2005.04790 (2020). URL: https://arxiv.org/abs/2005.04790.
- [39] G. K. Shahi, A. Dirkson, T. A. Majchrzak, An exploratory study of covid-19 misinformation on twitter, arXiv preprint arXiv:2005.05710 (2020).
- [40] G. K. Shahi, Amused: An annotation framework of multi-modal social media data, arXiv preprint arXiv:2010.00502 (2020).
- [41] G. K. Shahi, D. Nandini, Fakecovid–a multilingual cross-domain fact check news dataset for covid-19, arXiv preprint arXiv:2006.11343 (2020).
- [42] B. Kalsnes, K. A. Ihlebæk, Hiding hate speech: political moderation on facebook, Media, Culture & Society (2020) 1–17. URL: https://journals.sagepub.com/doi/pdf/10.1177/ 0163443720957562.
- [43] S. Modha, P. Majumder, T. Mandl, C. Mandalia, Detecting and visualizing hate speech in social media: A cyber watchdog for surveillance, Expert Systems and Applications 161 (2020) 113725. URL: https://doi.org/10.1016/j.eswa.2020.113725. doi:10.1016/j.eswa.2020.113725.
- [44] A. M. de los Riscos, L. F. D'Haro, Toxicbot: A conversational agent to fight online hate speech, in: Conversational Dialogue Systems for the Next Decade, Springer, 2020, pp. 15-30. URL: https://doi.org/10.1007/978-981-15-8395-7_2.
- [45] A. Oboler, K. Connelly, et al., Building smarter communities of resistance and solidarity, Cosmopolitan Civil Societies: An Interdisciplinary Journal 10 (2018) 99. URL: http://dx. doi.org/10.5130/ccs.v10i2.6035.
- [46] D. Nandini, E. Capecci, L. Koefoed, I. Laña, G. K. Shahi, N. Kasabov, Modelling and analysis of temporal gene expression data using spiking neural networks, in: International Conference on Neural Information Processing, Springer, 2018, pp. 571–581.
- [47] G. K. Shahi, I. Bilbao, E. Capecci, D. Nandini, M. Choukri, N. Kasabov, Analysis, classi-

fication and marker discovery of gene expression data with evolving spiking neural networks, in: International Conference on Neural Information Processing, Springer, 2018, pp. 517–527.