Application of Online Marketing Methods and SEO Technologies for Web Resources Analysis within the Region

Volodymyr Kuchkovskiy^{*a*}, Vasyl Andrunyk^{*a*}, Maksym Krylyshyn^{*a*}, Lyubomyr Chyrun^{*b*}, Anatolii Vysotskyi^{*c*}, Sofia Chyrun^{*c*}, Nataliia Sokulska^{*d*}, Ilona Brodovska^{*e*}

- ^{*a*} Lviv Polytechnic National University, S. Bandera Street, 12, Lviv, 79013, Ukraine
- ^b Ivan Franko National University of Lviv, University Street, 1, Lviv, 79000, Ukraine
- ^c Anat Company, Chervona Kalyna Avenue, 104, Lviv, 79049, Ukraine
- ^d Hetman Petro Sahaidachnyi National Army Academy, Heroes of Maidan Street, 32, Lviv, 79012, Ukraine
- ^e Limited Liability Company Financial Company Absolute Finance, E. Konovaltsya Street, Kyiv, 01133, Ukraine

Abstract

This article presents the content analysis methods for information Web resources within a particular region. The model describes content analysis for processing Web resources in online marketing and simplifies the content automation management technology. The main problems of semantic and syntactic content analysis and functional services for textual content management are analysed. The rapid growth of Internet and e-business facilitates the publication and moderation of articles, which offers an intelligent system of marketing decisions to distribute content from a specific region to a particular target audience. The article describes developing information technology for processing Web resources of e-commerce based on online marketing and SEO methods. A new approach to the e-business processes application and implementation to such intelligent systems building is formulated. Processing content and information resource methods based on SEO technology and online marketing are described. Software for content and information resource processing is developed.


Keywords 1

Content, business process, management system, SEO-technology, Google analytics, targeting, information resource, content management, typical regional information resource, search engine, internet marketing, search engine marketing, content analysis, content management system, conversion path, conversion rate, attribution model, content management interoperability service, direct marketing, target audience, web content management, web site, commerce content system, processing information resource, e-commerce content, post-click analysis, formal content management model, content creation

1. Introduction

Available content management technology is online marketing with Public relations, information management, Internet integration, customer service and sales in various fields [1-4]. *Online marketing* utilizes all essentials and aspects of traditional marketing in conjunction with new research methods (e.g., viral marketing) and information analysis using modern IT [5-9]. These relatively constant contact with users are effective thanks to the automatic tracking of statistics, which uses the Return on Investment (ROI), Rate of Return (ROR) and visitor efficiency to analyse or convert in e-commerce. The primary

ORCID: 0000-0002-7941-6329 (V. Kuchkovskiy); 0000-0003-0697-7384 (V. Andrunyk); 0000-0002-2964-9546 (M. Krylyshyn); 0000-0002-9448-1751 (L. Chyrun), 0000-0001-9190-7051 (A. Vysotskyi); 0000-0002-2829-0164 (S. Chyrun); 0000-0002-3425-5517 (N. Sokulska); 0000-0001-8838-7788 (I. Brodovska)



Use permitted under Creative Commons License Attribution 4.0 International (CC BY 4.0).

COLINS-2021: 5th International Conference on Computational Linguistics and Intelligent Systems, April 22-23, 2021, Kharkiv, Ukraine

EMAIL: forgta.team@gmail.com (V. Kuchkovskiy); vasyl.a.andrunyk@lpnu.ua (V. Andrunyk); maksym.krylyshyn.mnsa.2020@lpnu.ua (M. Krylyshyn); Lyubomyr.Chyrun@lnu.edu.ua (L. Chyrun), anat1957@gmail (A. Vysotskyi); chyrunsofia@gmail.com (S. Chyrun); natalya.sokulska@gmail.com (N. Sokulska); Ilonabrodovska@gmail.com (I. Brodovska)

CEUR Workshop Proceedings (CEUR-WS.org)

purpose of online marketing is to get the maximum effect from the potential audience of the site with the ability to demand, sales, and visits statistics, etc. [10-12].

2. Related works

Online marketing involves using strategies and areas of traditional marketing and the particular regions of research that apply to the Internet space e-business (Fig. 1, Table 1). Online marketing is not only content trading but also e-business models, software, content spaces, etc. [1-4]. Google, Yahoo, and MSN have taken it to the next level and segmented the online advertising market by offering e-commerce inhouse advertising services. Due to the automation of the audience research process, the return on investment is increasing, and costs are decreasing. The online marketing advantages: the possibility of the most accurate targeting (Table 2-4), interactivity, the opportunity of post-click analysis to maximize website conversion rates and ROR/ROI of online advertising [1-4].

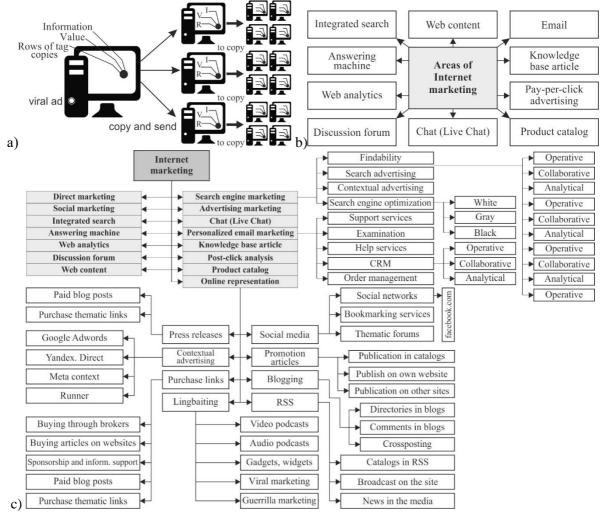


Figure 1: a) Viral marketing; b) basic directions of Internet marketing; c) areas of Internet marketing

Table 1

Areas of influence of Internet marketing

Name	The result of the impact of Internet marketing
Musical	In the music industry, many consumers have started buying and downloading MP3
industry	music over the Internet instead of buying a CD
Banking	Online banking is convenient for the customer because it eliminates the need for him
case	to visit the bank or its branches each time

Auctions	Online auctions have gained popularity. Unique things found in flea markets are now on sale at online auctions such as eBay and more. Auction development has dramatically influenced the prices of unique and antique items.
Advertising market	The impact on the advertising industry has been and still is enormous. Over the years, online advertising has grown steadily, reaching tens of billions of dollars a year.
market	Advertisers have begun to change their priorities actively, and today online
	advertising already occupies a significant market niche.
Market	It increases the volume and geography of portable electronic devices (mobile phones,
portable	players, etc.) using modern marketing methods to promote the product to the
devices	Internet market.
E-	Increase the volume, shorten the cycle of production/sale of intangible goods, and
commerce	provide relevant services.
content	
Internet	Online shopping sites have long ceased to be bulletin boards, some of which have
sites	become large corporations that provide a range of marketing services. Prices for
	participation in such venues (privileged membership) are also increasing, despite their
	increasing number.

Site conversion is the ratio of the number of visitors to the site. It is who completed the targeted actions (hidden / direct instructions from advertisers, sellers, content formation, visits a particular page of a site, passing through an advertising link), to the total number of visitors site [1-9].

Table 2

Basic Elements of Internet Marketing

Name	Definition
Product	An object sold via the Internet through a Web site; has its price and decent quality,
Price	is in demand, competes with similar things of other Web sites and traditional stores. Controlled quantitative indicator of the cost of goods with the following properties: much lower than in a regular store due to cost savings; regularly compared to prices for similar competing products.
Description	
Promotion	A set of methods of promoting the site on the Internet and goods, which includes a
	vast arsenal of tools (search promotion, contextual advertising, banner advertising,
	e-mail marketing, affiliate (affiliate, English. Affiliate) marketing, viral marketing, hidden marketing, interactive advertising, work with blogs and more
Place	Point of sale (Web site), where graphic design and usability play a significant role,
	the usability of the site, quality of processing applications from the site, speed of
	loading, work with payment systems, terms of delivery, work with customers before, during and after the sale.
Marketing	Processes aimed at creating/increasing demand and achieving e-business goals
•	
Trends	through Internet technologies to maximize customer/product needs.

Table 3

Areas of Internet Marketing

Name	Characteristic
Display	An effective way to promote (increase visits) and a powerful tool to improve the
advertising	image of website owners. Static/animated image ads (often Web-banner size 468
Media	× 60 pixels), linked via a hyperlink from the advertiser or a page with more
advertising	information. Together with content advertising is one of the significant formats
or banner	of advertising on the Internet. Classic Web Banner - A GIF, SWF or JPG image file
advertising	with static/animated image. Web banners are also created using Flash or Java
	technologies. Unlike traditional (bitmap) graphics, they use vector graphics to

	implement animation and sound effects at a small size, increasing the banner's
Deal	effectiveness as an advertising medium.
Post-click	An effective way to increase sales and marketing results by focusing on website
marketing	visitors who are responsive to Internet marketing activities (pay per click
Torrat	advertising, HTML email, search to increase conversions)
Target - goal	The advertising mechanism (Table 4) isolates from the entire existing audience only the part that meets the set criteria (for example, the target audience) and shows the advertisement to it.
Content-	The advertising principle focuses on the website content, either manually or
targeted advertising	automatically as a banner or text ad. The most robust contextual advertising - Geo-Targeting, to choose geographic display pages. Show time frame limits are also applied.
Search	A set of measures is aimed at increasing search engine traffic. Previously, the
engine	search result meant only links to relevant pages (usually on the left side of the
marketing,	page). Now they include advertisements on the right side of the page. Most
SEM	search engine technologies do not allow you to achieve your advertising goals:
	they do not always directly report the advertised product or service; do not
	continuously pursue the purpose of sale; with their help, it is challenging to rais
	brand awareness; it is not possible to bring a new product to the market. The
	results of using any search engine technology can be two: attracting users to th
	site, and for each case, the characteristics of that audience are different;
	disseminating information about your site or business to search engines.
Social media	Optimization for social media, a set of purely technical measures aimed at
optimization, SMO	transforming the site content so that it can be used as simply as possible in online communities (forums, blogs)
Social Media	Promoting or promoting anything in social media (blogs, forums, online
Marketing,	communities)
SMM	connuncesy
Direct	A type of marketing communication is based on direct personal communication
marketing	with the recipient (B2C consumer or B2B client) to build relationships and profi
using the	Direct marketing is based on the attitude towards the client as an individual,
e-mail,	provides feedback and does not use information brokers for communication.
RSS and more	Western marketing, direct marketing is referred to as BTL events (below the lin
	used instead of ATL - direct advertising), which combines promotions, Direct e
	mail, exhibitions, POS and more. Direct marketing often uses direct mailing to
	the target audience via email, e-mail, SMS and more. Direct marketing is focuse
	not on the target groups but individual individuals. Direct marketing activities
	require creating a database of clients - structured, constantly updated fresh
	information about individuals or legal entities and their consumer preferences and needs to further process this information and formulate a product offering
	that meets their needs. Databases in direct marketing are closely linked to the
	CRM concept of customer or customer relationship management, allowing you
	to consolidate all customer information and streamline all stages of customer
	relationships from marketing and sales to after-sales service.
Viral	Guidelines are based on encouraging individuals to pass on a marketing messag
marketing and	to other individuals that create the potential for exponential growth in the
viral advertising	impact of the news. Like viruses, such techniques use every opportunity to
	increase the number of messages transmitted.
Guerrilla	A marketing concept is that seeks to find a firm/entrepreneur in their marketin
marketing	niche, refusing to compete openly with their powerful competitors,

	but effective ways to advertise and promote their products/services. Partisan marketing is characterized by flexibility and mobility, sometimes called low-
	budget/low-cost.
Aiming	A method is for increasing Internet marketing success through the technology of
Precision	retaining existing customers, cross-selling and up-selling. Precision analysis and
marketing	ROI / ROR e-business and conversion rate allow you to get sales statistics,
	demand, and more instantly. Emphasizes the relevance of commercial content
	that is achieved directly through the personal preferences of site visitors, the
	collection and analysis of users' behavioural and transactional data.

Types of targeting

Name	Definition
Selection of	The most popular targeting type. It is done by selecting the advertising sites so
advertising	that their visitors match the target audience.
playgrounds	
Thematic	Show content ads on websites that are relevant to the content.
targeting	
Orientation	Display advertising (contextual advertising) by the interests of visitors to the site.
by interests	
Geo-targeting	Shows ads to a target audience that is restricted to a specific geographic region
(geo-targeting)	selected by the advertiser.
Orientation	It allows you to limit your ad delivery by the time of day (morning/evening,
by Showtime	weekdays/weekends), weeks, and years.
Socio-	Display ads that focus on a specific class of target audience: split ads by the
demographic	target audience by age, gender, revenue, position, etc.
targeting	
Quantity limit	It allows you to adjust the number of impressions of the advertising medium to
impressions to	one unique user as he interacts with the advertising platform. Most commonly
one to the user	used in banner ads with pay per 1000 impressions.
Behavioural	The most promising direction to date is to introduce a mechanism for collecting
targeting	user actions on the Internet through cookies.
Geo-	AlterGeo first mentioned the concept. The bottom line is that knowing about the
dinky	object's movement (the exact location up to the institution where the thing is
targeting	located can determine modern geo-social services. For example, AlterGeo.ru). It
	stops at some points, and you can represent the habits and passions of the
	object. For instance, if a thing goes to a beerhouse, the beer is probably
	interested.
Psycho-	Also, one of the most promising areas is based on information on psychological
angry	qualities (psycho-type, society), various advertising is published. Theoretical
targeting	background - Socionics.
MSB	The newest technology, the essence of which is: For each customer, based on the
(Matrix Shop	specifics of communication of their managers with clients, a behavioural matrix is
Behaviors)	created, which contains not only stereotypical models of thinking of customers in
	this business model, but also weighting coefficients of their importance in
	percentage. This detail allows you to evaluate the site's quality (structure,
	usability, design, the text content), not at the level of good/bad, but the group of
	specific figures.

Staying in touch with users is effective thanks to the automatic tracking of statistics, which uses ROI/ROR rates and Web resources conversion to analyse. The modification or performance of Web

resource visit is the ratio of the number of information resource visitors who completed the targeted activity to the total number of Web site visitors [3]. It is hidden/direct instructions from sellers, advertisers, and content creators, i.e. subscribe, purchase, sign up, visit of a particular Web resource page, and navigate to an advertising link (Table 5) [1-4].

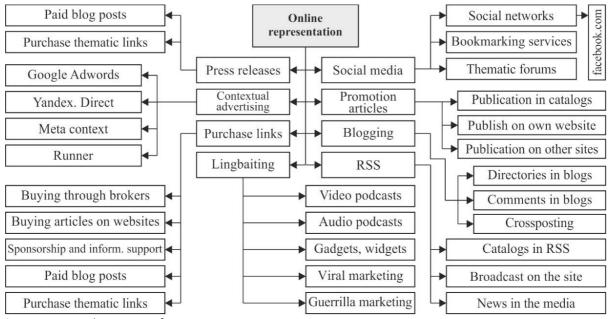


Figure 2: Main directions of Internet representation

Table 5

The online marketing advantages, developed by [1, 3 - 4]

Name	Definition
Interactivity	The principle of organizing a system where the goal is achieved by exchanging
(Interaction)	content between the environment and system elements
Search Engine	The increasing search engine traffic, generating search results lists and
Marketing	advertisements (Table 6)
Targeted	An advertising mechanism allows you to allocate an information resource from
advertising	the entire audience to a target resource that meets the set criteria for its
	advertising
Post-click	A post-click marketing method that maximizes the performance and conversion
analysis	of your information resource and Internet ROI

Usability user is total fertility convenience when using the object. The user interfaces development of e is focused on the maximum visual/psychological comfort; coefficient of efficiency of execution of menu design and system of navigation on the information resource; convenience and ease of use, user-friendliness, and practicality of the user interface.

Table 6

Search engine-marketing (SEM) technology developed by [1]

-	
Technology	Purpose of search engine technology
Search advertising	Distribute information to search by placing keyword-targeted ads
Search engine	Actions to change the status of an Web resource and elements of the
optimization	external environment to gain high positions in search results
Contextual	Advertise on thematic Web resources
advertising	

SEM technology (Fig. 3, a) has following characteristics [1-4]:

- Context analysis (advertising site topics, etc.).
- Dealing with queries by specific keywords.
- Search Engagement (Website Search, Search Engines).
- Increase of the Findability content of the Web site content (Fig. 3b).

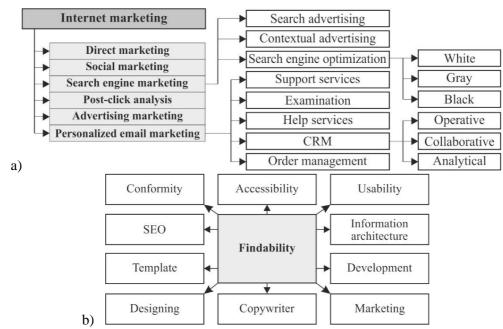


Figure 3: Technologies: a) search engine marketing and b) Findability

Usability – user is a general convenience factor when using object; the user interfaces development focused on the maximum visual/psychological convenience; menu design performance and site navigation; convenience and ease of use, user-friendliness, and practicality of the software interface. Search engine marketing does not reach advertising goals due to the following factors [3]: they do not always directly report the advertised product; do not continuously pursue the purpose of selling the product/service; with their help, it is challenging to increase brand recognition; it is impossible to market a new service /product/content.

Using SEM result is [3]:

- 1. Attracting users to an information resource where the audience differs on a case-by-case basis, therefore attracting a broad (increasing attendance rate of the Web resource) or an interested audience;
- 2. Content dissemination about Web resources in SEO.

The criterion of a successful SEM strategy is the number of visitors to the Web resource and the quality of the resulting audience. A simple measure for checking the popularity of Web resource is the dynamics of the number of external links to the Web resource and the increase in references to the name of a service/product/content or company trademark. The marginal case of SEO and contextual advertising is the placement of advertisements in the content search results of the Web resource. The development of the Internet has fostered new search engine marketing technologies for social networks (Video Marketing Marketing). The separation of search engine marketing into a separate standalone strategy is associated with [1]:

- The continued growth of the Internet market;
- The growth of the contextual / search advertising market;
- Using SEO technology [1];
- The need for optimal surfing/navigation in content;
- Supporting the complex content lifecycle process it goes through while managing the various stages of publishing.

The process of designing and creating an electronic content commerce systems (ECCS) based on the results of online marketing is iterative and proceeds from analysis, design, plan development to prototype creation and experimental testing, starting with the specification, layout, template creation, content formation, and content according to the structure of the information resource (Fig. 4).

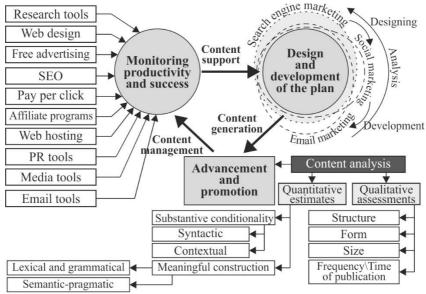


Figure 4: Internet marketing for e-commerce content systems

Concentrate on end-user business goals and needs. In the initial stages, users are connected to the definition/development of functional requirements using survey letters, design alternatives, and prototypes of varying degrees of readiness. They collect valuable information, giving users a sense of direct involvement in the design process and gaining their trust.

A well-known method of analysing textual information is *that content analysis is a standard research method* in the social sciences (Fig. 42, Table 7-9). The subject is the analysis of the content of text arrays and communicative correspondence (comments, forums, electronic mail, articles, etc.). The concept of content analysis is not uniquely defined [4], so systems built on different approaches are incompatible. Applying the content analysis to e-commerce content systems offers several benefits for simplifying your business and resolves some problems facing business process participants, namely:

- 1. Filtering user content on an information resource;
- 2. The ability to automatically create a portrait of a regular user based on the analysis of his comments;
- 3. The ability to automatically create a "portrait" of the target audience based on the analysis of "portraits" of regular users;
- 4. Reducing the number of moderators of the information resource in the ECS;
- 5. Reducing the time for posting user content on an information resource due to its automatic processing, not by moderators;
- 6. Elimination of the language barrier due to the automatic formation of dictionaries of regular users and automatic translation.

Table 7

Ambiguous	definitions	of	content analy	sis
7 mbiguous	actinitions	01	content unury	515

Author	Definition
D. Jerry, JJ.	The method of objective qualitative and systematic research of the content of
Jerry	communication media
D.	Systematic quantitative elaboration, evaluation, and interpretation of the form and
Mannheim,	content of the information source
R. Rich	

V. Ivanov	The qualitative and quantitative method of document research (characterized by the objectivity of conclusions and rigour of the procedure) and quantitative
	processing of the text further interprets the results. The subject of the study - the
	problems of social reality, which are expressed and hidden in the documents, and
	the internal laws of the object of study
B. Krasnov	It consists of searching in the text definite meaningful concepts (units of analysis),
	identifying the frequency of their appearance and correlation with the content of
	the whole document
E. Tarshish	Research technique for obtaining results by analysing the content of the text about
	the state and properties of social reality

The main components of content analytic research

Name	Properties of the main components of content analytic research
Observation	Elaboration of the mass of texts, using the typical sociological procedures of
	continuous/selective observation, with the observance of representativeness
	requirements
Structuring	The assumption of structuring, segmentation, dismemberment of texts or the
	separation of meaningful invariants (repetition in all / several texts) in the studied
	mass population
Formalization	They ensure the uniformity of segmentation and isolation of invariants, application
	of a high degree of formalization, strict operating rules and formal algorithms in
	analytical procedures
Abstracting	Formalized separation of whole texts or selection of individual elements for
	subsequent collection using the analytical and synthetic procedures
Analysis	Use of probability theory and mathematical statistics methods for text processing.

Table 9

Types of content analysis methods

Types of con	iterit analysis methous	
Name	Quantitative (meaningful)	Quality (structural)
Definition	A study of words, topics, and	A study that examines not its content but its
	messages that focuses on content.	form and structure
Example	As a first step, the researcher should	Determining the period or amount of print
	create a dictionary in which each	space that is assigned to a topic in a given
	observation will identified and	source, or how many words or columns are
	assigned to the appropriate	allocated to each topic in the appropriate
	category.	category.
Feature	Before analysing the selected	The specific weights of <i>P</i> each topic and
	linguistic units, predict their content	category are calculated ($P = \frac{R}{T}$, where R is the
	(create a dictionary) and determine	number of units of this category, T is the total
	each possible observation result by	number of units) and a comparative analysis of
	the researcher's expectations.	the relevant topics is carried out to further
		predict events, processes.

Most definitions of content analysis are constructive, that is, procedural (Table 7). Due to different initial approaches, they generate different algorithms, which are sometimes contradictory [1]. The most questionable is the neglect of the role of context (Table 8). The practical importance of the method avoids many contradictions. Rev ' union means, and methods of natural selection and repeated evaluation of the results obtained provide the opportunity to release or confirm factual knowledge and power/utility toolkit (tab. 9). Content analysis is a quantitative and qualitative analysis of text arrays for further meaningful

interpretation of the obtained quantitative and qualitative patterns. The method is to create from a variety of text an abstract model of content. It is used to analyse sources invariant by structure/content in the form of unsystematic, disorderly organized text [1].

The content analysis of commercial text content is used to determine the tone of the text, duplicate content, and spam and identify new events to identify thematic plots of text content.

Content analysis is used to study sources invariant in structure/content and existing as non-systematic, disorderly organized textual material [6]. *The method of content analysis* is to form from a variety of text material abstract models of the text's content. There are two methods of content analysis: *quantitative* and *qualitative*. In a study of the mechanisms of generating textual information, it is found in [6] that the choice of a text description model depends on constructing a probabilistic linguistic test and organizing the selection from the text of its units. Probabilistic modelling of textual information and its components is an introductory, preparatory stage for describing the functions of linguistic units in the text. The study of language and speech functioning through probabilistic modelling of content relies on quantitative linguistics, probability theory, mathematical statistics, information theory, and combinatorics. In linguistic studies, especially during the implementation of content search algorithms [6], there are constant problems associated with predicting the occurrence of a certain number of word-forms/phrases in specific classes in a segment. Probabilistic modelling of text and syllables, word combinations, grammatical categories allows determining the sample required to provide the corresponding linguistic unit [6]. Quantitative evaluations of content information in text, words, and phrases (Fig. 5, a) are obtained based on the meaning of syntactic information and using the idea of contextual conditioning [6].

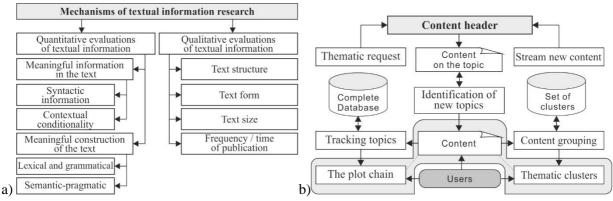


Figure 5: Mechanisms a) research and b) content formation

During the experiment of guessing letters of unknown text in work [6], it was noticed that the participants of the investigation make their hypotheses about the most probable continuation of the text, based on two types of combinatorial constraints: combinatorics of figures (letters and syllables) and combinatorics of signs (morphemes, words, words). The experiment shows that even at the fourth or fifth letter steps, the combinatorics of letters and syllables are suppressed by the constraints related to the compatibility of morphemes and words. As the text is expanded, word combinations are compounded with word combinations and sentences, and restrictions associated with the combinatorics of paragraphs, chapters, book sections, or articles appear. Thus, when guessing letters located at a sufficient distance from the beginning of the text, the experiment participant relies not on the statistical combinatorics of letters and syllables but on the text's meaningful (lexical-grammatical) construction. Suppose the content removed from the original text section acts as a quantitative assessment of the distribution (distribution) and letter statistics. In that case, the syntactic information obtained from the outer areas of the text serves as a reflection of meaningful (semantic-pragmatic) information. These considerations make it possible to propose a content analysis method for quantifying meaningful information in text and its segments. In identifying new events, stream content consistently to the input ECCS using scanning or content router and thematically selected results (Fig. 5, b) identify new developments in the content description [2, 8]. For them, they form story chains of similar content [8-10]. Content that reflects new events is the basis of interdependent content clusters (Table 10) [11-13]. Each set can be the basis for the formation of a complete story chain.

Table 10

Author	Stages of discovering new events
G. Salton	1. The first content under review is the first cluster. Each cluster is represented by a vector of terms (keywords) included in the content of that cluster. The term vector,
	normalized in some way, is a centroid. Sometimes centroid is content that is closest in
	some measure to the term vector of a given cluster, which does not change the essence
	of this algorithm [11-12].
	Each subsequent content is compared to the centroids of the existing clusters (some degree of closeness is introduced).
	3. If the content is closed enough for some cluster, it is attributed to that cluster, after
	which the corresponding centroid is enumerated.
	If the content is not close to the existing clusters, then a new set is formed to which such content is attributed.
	5. The time range of the content under consideration is commonly referred to as the
	"observation window". Clusters whose entire content is outside the observation window are taken out of the scope of review.
	The algorithm, as a result, every new cluster that arises corresponds to a new event reflected in the content of that cluster.
R. Papka	1. Requests for general topics are formed (using Text Mining techniques - identifying and
	selecting concepts from content) [13].
	New incoming content is compared to existing requests.
	3. If the content does not respond, it is associated with a new event.
	4. A new request corresponding to such content is included in the system (optional).

Processes for detecting new events [11-13]

Determining the content tone based on text analysis is more complex than detecting spam. When seeing spam, consider two hypotheses (spam, not spam) and select the vibrant colour style (positive, negative, neutral) and their combinations. The Bayesian method uses spam databases to determine spam, two content corpses, one of which is made up of spam and the other is not [8]. For each content, the frequency of use of each word and the weight rating (0 to 1) are calculated, that is, the conditional probability that the content with that word is spam [9]. Weight values close to $\frac{1}{2}$ are not considered in the integrated calculation, so talks with such weights are ignored and deleted. The hypothesis space contains the *Tonality* = H_{-1} (negative), *Tonality* = H_0 (neutral) and *Tonality* = H_1 (positive) key. In the case of hypotheses H_1 from the set with a positive tone, choose the terms specific to this content. They choose words t with a probability calculated by Bayes formula and greater than $\frac{1}{2}$. Decisions about the content tonality are made considering the difference between the values of the weighted estimates of the hypotheses H_1 and H_{-1} [9]. According to the Paul Graham method, if the content n contains terms with the weighted forecast w_1, \ldots, w_n , then the conditional probability of spam occurrence [9-12] is based on the data from the evaluation bodies and is calculated as

$$Spm - \prod w_i / \left(\prod w_i + \prod (1 - w_i) \right).$$

If S is an event that is that list is spam, A is an event that a letter has contains the word t. According to Bayes' formula [9].

$$P(S | A) = \frac{P(A | S)P(S)}{P(A | S)P(S) + P(A | \overline{S})P(\overline{S})}$$

To detect such content c_i and duplicate c_j , the rule of reflectivity is valid, but the condition of transitivity is not fulfilled $c_i \prec c_j, c_j \prec c_k \not\simeq c_i \prec c_k$. The content is similar to the text in the mix that includes it, but the combination is not like it. Alternatively, content identical to the other two is compiled, but the originals are significantly different. For the duplication relation, symmetry and transitivity are

performed, that is, $c_i \equiv c_j \Rightarrow c_j \equiv c_i$ and $c_i \equiv c_j, c_j \equiv c_k \Rightarrow c_i \equiv c_k$. The relation of reflexivity, symmetry, and transitivity is related to equivalence [1-8], i.e. the relation of duplication. Each content c_i according to the above algorithm of coincidence of terms in signatures is assigned a vector with elements [9]:

$$a_{ij} = \begin{cases} 1, & c_i \equiv c_j, \\ 0, & i \text{ Hakue}, \end{cases}, \text{ at } U_B = \begin{vmatrix} a_{11} \dots a_{1n} \\ \dots & \dots \\ a_{n1} \dots & a_{nn} \end{vmatrix}.$$

In the analysis of similarity criteria, the conditions of symmetry $\forall i, j : a_{ij} = a_{ji}$ and transitivity are used $\forall i, j, k : a_{ij} = 1, a_{jk} = 1 \Rightarrow a_{ik} = 1$, changing the volume of comparison terms to find the corresponding coefficients [110-111], i.e.

$$\left(\left(\sum_{i}^{N}\sum_{j}^{N}\left|a_{ij}-a_{ji}\right|\right) \middle/ \left(\sum_{i}^{N}\sum_{j}^{N}a_{ij}\right)\right) \to 0 \text{ and } \left(\left(\sum_{i}^{N}\sum_{j}^{N}\sum_{k}^{N}a_{ij}a_{jk}a_{ik}\right) \middle/ \left(\sum_{i}^{N}\sum_{j}^{N}a_{ij}\right)\right) \to \max,$$

where N is the amount of content. The asymmetry coefficient is associated with the definition of duplicates approximately and the transitivity level with completeness.

When new events are detected from a content stream sequentially fed to an ECCS input from a scanner or content router and selected on a thematic request, recent events are described in the content [9-15]. For them, they form story chains of similar content. Content that reflects new possibilities is the basis of interdependent content clusters [9-12]. The collection becomes the basis for the formation of the story chain $u_{t_1} = sim(c_i, Dictionary) > \alpha$, $u_{t_2} = \sum_{j=2}^n sim(c_i, Dictionary) > \beta$, where *n* is the volume of content flow; c_1 is current content; c_n is the latest content; c_i is *i* the content; *Dictionary* is the dictionary; $sim(c_i, c_j)$ is a measure of the content's proximity *i* to *j*; $sim(c_i, Dictionary)$ is a measure of the closeness of the content to the dictionary, α and β are empirically determined parameters [9]. If the content is a plurality of terms $c_i = \{w_{ik}\} = \{w: w \in c_i\}$, then $c_i + c_j = \{w: w \in c_i \mid w \in c_j\}$ it is the union of terms from the content c_i and c_j into a vector $E_i = \{e_{ik}\}$ of dimension N, which is defined as

$$e_{ik} = \begin{cases} 1, & w_{ik} \in c_i, \\ 0, & w_{ik} \notin c_i, \end{cases} \text{ that is } E = \begin{vmatrix} e_{11} \dots e_{1n} \\ \dots \\ e_{n1} \dots e_{nn} \end{vmatrix}.$$

The proximity measure is given

$$sim(c_i,c_j) = \left(\sum_{k=1}^N e_{ik}e_{jk}\right) / N$$

In [9], the proximity apparatus uses a conditional probability apparatus (the entry of some term w into the content c_i , provided that it is included in the content c_i).

To develop ECCS, a Web Content management system, CMS [1-3], if it meets a specific set of requirements (Fig. 6). CMSs do not support the entire life cycle of the content stream and do not solve the main problems of information resource development is content creation and maintenance [4]. The main disadvantage of CMS is the lack of communication between the input information, the content and the output information (Fig. 7) [14-18].

Usually, such systems are used to store and publish a large amount of content (documents, images, music, videos, etc.). Such CMSs allow you to manage text and graphics content by providing users with convenient tools for storing and publishing information. CMS is a tool (Table 11) for modelling the branched structures of information resources in the SEC and managing their content [1-13] without special technical skills such as programming or HTML layout. CMS is developed to generate content using dynamic collection and content caching, so its safety [2]. CMS provides control over access to the information resource and changes and aims to simplify managing the information resource while maintaining the flexibility of settings and management. The main components of the information resource in CMS are presented in Table 12 [14-18].

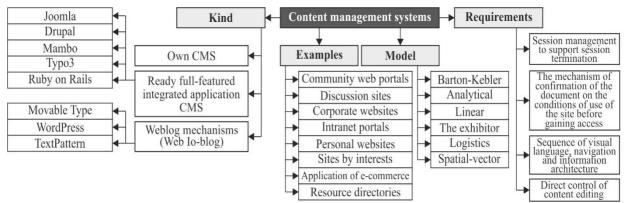


Figure 6: Basic requirements for content management systems for the construction of e-commerce content systems

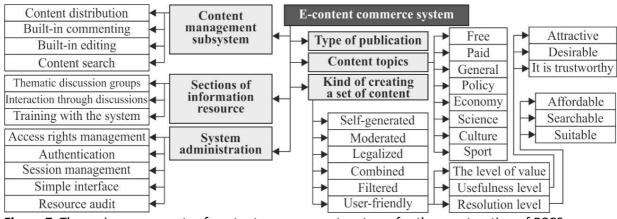


Figure 7: The main components of content management systems for the construction of ECCS

Characteristics of major content management systems for the development of e-commerce content systems, developed by [4]

	Name	Softwar	re Requirer	nents	Eas						In	
N	systems manage ment content	Webserv er	Databa se	Langu age	y to inst all	Learn ing curve	Session manage ment	User manage ment	Extensi bility	Scalab ility	use of the mes	XHT ML / CSS
1	Ruby on	Apache,	MySQL,	Ruby	+/-	+/-	+/-	+/-	+	+	+/-	+
	Rails	FastCGI	Postgre SQL									
2	Drupal	Apache IIS	MySQL, Postgre SQL	PHP	+/-	+/-	+	+	+	+	+	+
3	Mambo	Apache IIS	Apache IIS	PHP	+	+/-	+/	+	+/	+	+/-	+
4	Туро3	Apache IIS	Apache IIS	PHP	-	-	+	+	+	+	+/-	
5	Movable Type	Apache IIS, Jetty	Apache IIS, Jetty	Perl	+	+/	-	+/	+/	+	+/-	-
6	Word Press	Apache, mod_re write	Apache	РНР	+	-	-	+/-	+/	-	+/-	+
7	Text Pattern	Apache	Apache	PHP	+	-	-	+/	-	-	+/-	+
8	Joomla!	Apache	MySQL	PHP	+	+	+	+	+	+	+	+

Using CMS does not require software installation. They use a browser for editing and administration. The intuitive interface and ease of use of the system make it easier to manage the information resource and reduce its cost. [14-18]. CMS includes the following features: rapid updating and retrieval of content in an information resource; collecting customer and lead data; forming and editing polls; analysis of information resource visit. There are large streams and volumes of different content in ECCS. Most of these streams of content drawn from easily formalized and automated procedures and commercial content. However, there is no overall approach to formalizing, designing, developing and implementing the ECS. Such systems do not describe or disclose the relationships and dependencies between input data, commercial content, output data and processes of processing information resources (Table 12).

Table 12

Name	Feature Content management system
Menu items	Adding, editing, managing menu items of information resources of any
	level
Articles	Adding, editing, scheduling and publishing articles (information resource
	pages)
News	Adding, editing, and publishing news
Photo gallery	The ability to do photo galleries with sub-galleries, automatic photo zoom
Board	Adding ads with photos, descriptions and contact information
Settings	Storage of all settings of the information resource and its management
	system
Users	Management of the rights of registered users
Catalogue of	Adding, editing, publishing firms in subgroups of any nesting
companies	
Poll	Adding / editing polls results as graphs

The value of the content determines its attractiveness to the consumer. Integrating content makes an attractive resource and the integration of applications - useful [14-18]. Using CMS does not require software installation. They use a browser for editing and administration. The intuitive interface and ease of use of the system make it easier to manage the information resource and reduce the further costs of maintaining it. [14-18]. CMS includes the following features: rapid updating and retrieval of content in an information resource; collecting customer and lead data; forming and editing polls; analysis of information resource visit.

3. Materials and methods

3.1. Content management tools in e-commerce

Several content lifecycle models (Tables 13-14) are proposed and described by several authors with properties supported set by different technologies and processes [19-29].

Define the term content [1-18]				
Appointment	Define the term content			
Algebra	For example, the common determinant of the coefficients is the value among the plurality of data (the largest, smallest, average computation time of a function).			
Measurement theory	An additive function that determines the value of a field (variable)			
Web content	The information published on the Internet			
Media content	The published information by users, designers, or administrators of Web portals, such as audio/video/graphics.			

Table 13

Quantitative determinant	Volume, sphere, space, size
Applied Linguistics	System of definitions or semantics of language; subject matter/question formed in the form of a book or document; part of the language being examined, for example, content in a sentence - noun or verb; the information conveyed in a conversation and easily perceived after reading and analysing.
Formatted content	Encoded format for displaying melons, such as password hash or private/public key for network communication.
Free content Open content	Published material that is legally protected by copyright through free licenses. Published material free use based on creating material for publications
Mathematical Linguistics	An object that contains contextual information (explaining an area or its meaning, explaining the difference between objects)
Content table	The content of the document, for example, the contents of a scientific book or administrative document
Information Technology	The object of an information resource of predefined form; text content on the Website

Content life cycle classification [19-29]

Author	Stages	Features of the model
McKeever	collection,	Web Content Management has four levels of hierarchy: content,
Susan	delivery / publication	activity, output, and audience to illustrate WCM latitude [23]
Bob	collection,	The build stage is the collection, creation, and editing,
Boiko	management, publication	management, workflows, reconciliation, versioning, archiving, syndication, metadata management [19]
Gerry	creation,	Knowledge, content and map information are suitable for three
McGovern	editing, publication	key processes: creation, editing, publishing. Creation is an approximate definition of knowledge for a particular idea or set of ideas. Editing is the process of modifying professional content with these ideas in mind. The publication is the submission of content to the right person at the appropriate time. The creating editing and publishing processes are required to generate content benefits. Thus, the benefits of content are described by the formula: <i>ContentBenefit = Create × Edit × Publish.</i> [22]
JoAnn	creation,	The module covers the concept of metadata. She is deeply
Hackos	archiving, drafting/ combination, publication	immersed in terms of metadata and how it should be used. Focuses is on data legalization, database searching, and information transformation into knowledge. The author gives an idea of the correspondence of information accumulation to a solid and stable information model. She describes a merger of usability ideas, information architecture, and content management in the model to focus on end-users [20].
Ann Rockley	creation, revision, management, delivery	The creation phase consists of planning, designing, authorization and verification. A unified content strategy is a systematic method of identifying all the major content requirements to create consistently structured content, reuse, manage recognise content sources, and edit content based on user requirements and needs [26].

Russell Nakano	presentation, comparison, updates, mergers, publication	The author paid particular attention to the process of managing Web content, including collecting versions and simultaneous changes [24].
The State government of Victoria (Australia)	development, quality approval, publication, cancellation publications, archiving	The archiving stage consists of the sub-stages of accumulation, archiving, recycling. In addition, this model reflects three significant aspects of Web content flow: status, process, and role (author content, quality management content, quality management process, management records).
AIIM	capture / absorption, management, accumulation, delivery, storage	The model's focus is on the ability to organize the collection, management, storage, accumulation, and supply of the necessary information to the right people at the right time.
CMP org-tion	planning, development, management, deployment, storage, evaluation	Each stage is divided into sub-stages. For example, the planning stage consists of sub-stages of alignment, analysis, modelling, design. Stage of development - creation, collection, collecting, classification, editing [11-15].
Bob Doyle	organization, creation, accumulation, workflow, version control, publication, archiving	The model is based on the principle of seven +/- two. That is, it allows making changes (increase/decrease the number of stages) in the model itself, depending on the purpose of Internet marketing.
Woods Randy	legalization, template, creation, modification, version control, rotation, monitoring and success management	In the model, the focus is on the categories of problem-solving rather than the very stages from the initial (content creation) to final (content publishing). Most content management issues fall into one of the following categories: legal content migration, reasoning template, content creation and reuse, controlled version and site rollback, content and end rotation, process monitoring, and success management (results) [25].
Halverson	audit, analysis, strategy, classification, structuring, create, view, re-viewing, final viewing, approval, testing, formatting, publishing, updating, archiving.	This model focuses on content strategies, provides a high-level overview of the benefits, roles, activities, and outcomes associated with strategy content. Model Purpose: Web consulting, design, and industry development describes processes and methodologies applied to all types of content: text, images, video, and audio [21].

In some content lifecycle models (Table 15), project management concepts, information management, information architecture, content strategies, Web site management, and semantic printing are provided 30-38]. Different authors suggest different stages of the content lifecycle [49-54]. The main steps (content creation, development, viewing, distribution and archiving) are present in almost all proposed models [55-64]. The lifecycle of processes, actions, content status, and content management role differ in models depending on organizational strategies, needs, requirements, and capabilities [11-29].

Author	No	Development of information resources			
Author	NO	Formation	Management	Realization	
McKeever S.	1	+/-	-	+/-	
The State Victoria	2	+/-	-	+/	
Russell Nakano	3	+/-	-	+/	
Ann Rockley	4	+/-	+/	+/	
Jo Ann Hackos	5	+/-	-	+/	
McGovern G.	6	+/-	-	+/	
Bob Boiko	7	+/-	+/	+/	
Bob Doyle	8	+/-	+/	+/	
CMP organization	9	+/-	+/	-	
AIIM	10	+/-	+/	+/	
Woods Randy	11	+/-	+	+	
Halverson	12	+	+/-	+/-	

Table 15

Content life cycle classification [19-29]

Web Content Lifecycle Models 1-7 do not solve the problems of content creation and implementation, and they do not solve all of the issues of managing a convention, for example:

- Submitting a plurality of content to an end-user according to their request, history or data portfolio;
- Generation of digests and user or content portraits;
- Automatic discovery of thematic subjects;
- Construction of tables of the interrelation of concepts;
- Calculation of ratings of terms;
- Collection of information from different sources and its formatting;
- Identification of keywords and concepts of content;
- Content categorization, identification of duplicate content, selectively distributing content.

Models 8-10 successfully cope with content management issues and some content generation issues but ignore content implementation issues. Models 11-12 solve content generation and content management issues and partially address content implementation issues. Not all of these models support Web 2.0-3.0 (Table 16) [66-75].

Table 16

Comparison of Web 1.0-2.0 parameters

Name	Web 1.0	Web 2.0	New properties
	User developer or content	User as co-developer, reader as co-	The right to
	creator and reader	author or partner	participate;
Actor			cancellation of third party regulatory side (moderation)
Software	The software was created	Create software for the Web;	Web as a platform;
	for the PC; Software -	Software - service, application;	removal and erosion
	goods; closed source	open-source, API, open-source	of barriers and
	codes, ARI; licensed sale;	software; The software may be	restrictions (free

	binding of software to equipment; focus on invention; scheduled release; use a browser to view content.	free; software over the equipment; search for applications already invented; eternal beta; alternative means of perception.	access, versatility, simplification).
Content	Database replenishment: payment to the content provider or hiring moderators; taxonomic organization of data; hierarchy of headings; data storage facilities - catalogue, library, storage; one-way links submission form - personal pages; static site; the site page has an address; the source is the mind of the content creator; menu navigation site to work with its data; copyright; to view the content, visit the site by clicking on a link or bookmark.	Database replenishment - having one becomes immediately accessible to everyone; the data is organized in a volatile manner; data usage tools - APIs; automatic two-way links submission form - blogs; dynamic site; the address has a trace element of content; the source is the collective mind; an interface for handling data across the network; "Free" GNU FDL license; content is not required to visit the site - read RSS feeds.	Network as a single collective mind, content atomization, aggregation, syndication.
Events	Software ordering and manufacturing; publication of the content by the authors and their readers' perception; appeal to a third party - a mediator to use its resources; big, not many deals.	Collaboration through the Software Support Department; interacting, adding properties, values, creating shared content with each participant; self-service based on the partner architecture of the service, which is merely an intermediary between users using their resources; small many numerous transactions.	Cooperation; amateur; single mass relationships
Value/ cost	Value in the software - the software owner makes money; The Internet is valuable as a source of information.	Value in the database - the database owner and services to work with them make money; The Internet is valuable as a communication tool.	Working with the database; service, not product; saving time and attention

A well-known content management tool is the Content *Management System* (CMS), software for organizing Websites or other Web resources or individual computer networks [1-9]. CMS must meet certain requirements set (Fig. 8). Usually, such systems are used to store and publish a large amount of content (documents, images, music, videos, etc.) [10-13]. Such CMSs allow you to manage text and graphics content by providing users with convenient tools for storing and publishing information. In Fig. 8, b is a CMS classification [14-18]. CMSs do not support the entire content lifecycle and do not solve the main problems of Web resource development - content generation and implementation. The main drawback of CMS is that there is no link between the input, content, and output. CMS is often used for the construction of SEC and ECCS (Table 17-20), such as online newspapers (Fig. 9, a) [14-18]. Web Content management system, WCMS developed to generate content within portals with the same problems (dynamic collection, caching content, security, etc.) and other Web applications [76-83]. The

value of the content determines its attractiveness to the consumer [84-99]. Content integration makes portals attractive and application helpful integration. As users are increasingly drawn to portal applications, there are more and more applications, including ECM. The WCMS admin panel allows you to change/add new information for different language versions of the Web site [100-112]. Changes to the site are displayed immediately after making and saving.

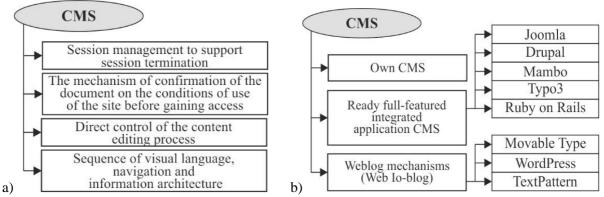


Figure 8: a) Requirements and b) CMS classification

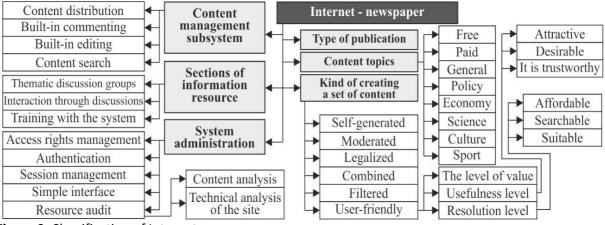


Figure 9: Classification of Internet newspapers

Table 17

The main differences between ECS and ECCS [30-38]

Characteristic	ECS	ECCS
Type of goods	Material	Intangible (content).
Volume of goods	Decreases	Constantly.
Availability of a warehouse	Present	Missing.
Product DB	Product description	Content and its description
Promotion	By keywords in the product	By keywords in the content
goods	description	description and the content itself
Product search	By keywords in the product description	By keywords in the content description and the content itself
Detection duplication goods	Manually	Automatically (programmatically), application of known methods of detection and elimination of duplication of information.

Definition of ageing goods	Manually or on time	Automatically (programmatically), application of known methods of research of information on ageing
Definition	Manually or by the number of	Automatically
relevance	recent orders compared to	(programmatically),
goods	other charges or periods	application of known methods of information research for relevance
Analysis	By orders, visits, and	On content orders and
the audience	comments; a limited number of product attributes for analysis; comments do not capture the opinion of the audience	content, page views and comments
Automatic	Impossible;	For example, the automatic
formation	a short description is formed	generation of descriptions
digest	manually	(digest, i.e. brief content) of
		articles in an online newspaper
Automatic	Impossible	For example, it may be
formation		possible to generate a new
goods		article in an online newspaper
		from a trusted news source.
Automatic	Impossible	Such as, for example,
formatting		automatic formatting of
goods		articles in an online newspaper
		according to audience class
		(age, gender, profession, etc.).
Experience	It does not significantly affect	Significantly affects the level of
user	the increase in sales of goods	subscription of goods.

Classification of Internet newspapers by type of articles created [113-119]

Articles	Characteristic
Actually	Own journalists describe events, interview participants of events.
generated	
Moderated	Journalists/moderators independently search for material on the Internet, analyse and
	organize the material received, write based on this material of the article.
Legalized	Material for future articles looks for a module of the system by links or subscriptions,
	moderators analyse and organize the material received, write based on this material
	of the article.
Combined	A combination of the first three types
Filtered	Material for future articles searches for the module of the system by links or
	subscriptions and filters according to the dictionaries contained in the module, and
	moderators analyse and organize the material received, write based on this material
	of the article.
Aimed at	Filtered, but the formation of the article considers the level of user experience,
user	formed pieces primarily for users with more experience.

Formal Content Management Models [9, 39-48]

Name	Formal Content Management Model
	$C = \langle A, B, T \rangle$. Internet space is divided into stable and dynamic components with
Barton-	different characters and joints regarding content flow management integration. The regular Internet component contains "Long-lasting" content, and the active ingredient has constantly updated resources. Some of this component then flows into the stable, the other part and to disappear or fall into the hidden Web-segment space is not available for additional users of my public information retrieval systems. The most dynamic segment of the content is news, which is also the highest level of upgrades, and it generated and distributed large amounts of data. Therefore, it is the best object of research. The processes of content ageing, the loss of its
Kebler	relevance, are described by an equation of two components $m(t) = 1 - ae^{-T} - be^{-2T}$,
	where $m(t)$ is part of the helpful information in the total flow over time T, the first
	denial corresponds to the stem and flax resources, and the second - dynamic (news). Content dynamics in the network is conditioned with many factors that cannot be accurately analysed. Within modelling, a reasonable assumption is the general nature of the temporal dependence of the number of thematic publications determined by simple laws. For more adequately support should refer to the complex of about actually.
	C = TF, $IDF > .$ The model described by the equation $C = TF * IDF$ where TF is the
	local frequency Terms (Term Frequency, level of significance of terms within the content), and <i>IDF</i> is the reciprocal frequency of the message throughout the stream of content that E s tit this term (Inverse Document Frequency, level of uniqueness Term throughout the content stream). The product of these values - a criterion for determining the significance of what was the (weight). Content (messages, news) is ageing, losing its relevance with an intensity determined by some empirical law. For illustration, let's assume that it's exponential law. One of the suggested approaches
Classic space-vector	to that pare of generalization, such as message ranking, is the use of dependent parametric factors. For example, it is determined the weight of the message as the product multiplication $TF * IDF * e^{-\alpha t}$. Value α is some constant, t is the length of time that has elapsed since the notification in the stream of content. Value α is a factor n and the half-life relevance of content. If the expected use exponential model is $e^{-\alpha t} = 1/2$ determined with expert route by which the message through
	ageing loses its significance in half. Accounting for content ageing (loss of some relevance) is of great importance in analytical studies, the creation of information products (information portraits), the central storylines of events, and the ranking of information retrieval systems. An approximate estimation of the rate of content ageing is of practical value in determining the set of topical content. $C = \langle Y, T, T_0, V \rangle$. Management Dynamics thematic content (relevance/ageing) is done linearly. The number of messages in the time <i>t</i> described by the formula
Linear	$y(t) = y(t_0) \pm v(t-t_0)$ where $y(t)$ is some notes at a time t , v is the average speed of increase/decrease of content intensively in time (e.g., due to ageing). Content component content quantitatively assessed as fluctuation (deviation from but he mi) stream content. It is change the default critically departed
	$\sigma(t_i) = \sqrt{\frac{1}{i} \sum_{k=0}^{i} \{y(t_k) - (y(t_0) \pm v(t_i - t_0))\}^2}.$ With change $\sigma(t)$ process of changing the subject
	content is a process independent of magnification (do not include links to the

	μ (degree of connection between random events $\lfloor \frac{1}{2}; 1 \rfloor$) the higher is the correlation between the current and previous content. $C = \langle N, T_0, T, \lambda \rangle$. The process of increasing the relevance/ageing of content is
	described by dependency $N(t) = N(t_0)e^{\lambda(t-t_0)}$, where λ is the average relative change in the intensity of the content stream. With a shift in power at a specific time $\lambda(t_i) = (N(t_i) - N(t_{i-1}))/N(t_{i-1})$. Change the value fluctuations $\lambda(t_i)$ about the mean
Exponential	options $\sigma(t_i) = \sqrt{\frac{1}{i}\sum_{k=0}^{i} \{\lambda(t_k) - \lambda\}^2}$. When changing $\sigma(t)$ as a square root of time, the
	process is independent increases (correlation between individual and m content is insignificant). A significant amount of dependent content is valid $\sigma(t) \infty t^{\mu}$ within the
	range $\left(\frac{1}{2};1 ight)$, which indicates the presence of long-term system memory. Such
	systems make class-similar processes taking into account correlations between content at different times.
Logistic	$C = \langle N, T, M \rangle$. Generators of content in most operating in a steady-state characterized by maximum content space capacity N (the dimensionality of the parameters and their measurement are not taken into account). Each organization generator generates a stream of content on average constant for the number of signs and messages of Laziness. Over time, only the volume of notes on a topic changes. Increased number one topic content accompanied in decline in the range
	of another issue because $\forall \Delta T$ we $\int_{0}^{T} \sum_{i=1}^{M} n_i(t) dt = NT$ were the amount of content per
	unit of time and the total number of all the possible problems. The part is $n_i(t)$
	always 0.
	$C = \langle W, D \rangle$. Weight content is defined as $W_D = \frac{\sum_{w \in D} w}{ D }$ where W_D is weight content w is
Analytical	weight keyword content (it is a monotonically increasing function of n) $ D $ is the
	number of keywords in the content ($1 \le D \le 12$). Average weight University and
	locally keyword are $w(n) = n/v(n) = n^{1-\beta}/K$ where <i>n</i> is the total number of words stream <i>K</i> is the number of unique words.
	Sucan A is the number of unique words.

CMS components	[9,	39-48]
----------------	-----	--------

Model	Advantage	Drawback
R.E. Burton	Describes the ageing process of content, the	It isn't peculiar in terms of
and R.W.	loss of its relevance. The equation of the	interpretation of the results. It
Kebler	model has an exact solution in an elementary	grows monotonically and does not
	and convenient function - exponents. It is	describe the processes that must
	determining the speed of development of	have local extremes by their
	individual thematic.	nature.
Spatially-	Defining a meaningful term across the entire	Mandatory ' these patterns ranking
vector	content stream. Ability to identify the most	content using pairs of parametrical
	up-to-date content from the many available	multipliers that depend on the time
	ones	
Linear	Determining the intensity of a thematic	They are applied with linear
	content stream over time (e.g., as a result of	dynamics control of thematic
	ageing)	content.

Exponential	Describes the ageing process of content, the loss of its relevance.	There is no correlation between unique content and content.
Logistic	It combines the relative simplicity of problem formulation with the ability to vary the solution using a set of parameters with more or less transparent physical content.	Study the dynamics of only a single thematic flow. The dimensionality of the parameters and their measurement is not taken into
Analytical	Describes the ageing process of content, the loss of its relevance.	account. Mandatory ' compulsory presence dictionary of keywords

Using a CMS does not require installing special software in the workplace. They use a regular browser (Google Chrome, Internet Explorer or Opera) for editing and administration. The intuitive interface and ease of use of the system make it easier to manage the site and reduce the further costs of maintaining the Web resource. To work with the design, you need only have basic Internet skills. The most popular CMS is Drupal and Joomla! When considering the content item dynamics at current content in the county limited models (Table 19-20) that paves the way for further research [1-18]. Content management models are designed to determine the ageing/relevance of content flow. They do not solve the problems of content creation, implementation, and they do not solve all content management problems:

- Submission of a plurality of content to the end-user according to his / her request, history or portfolio;
- Formation of digests; automatic information portraits;
- Automatic detection of thematic subjects;
- Automatic construction of tables of the interrelation of concepts;
- Calculation of concept ratings;
- Automatic collection of information from various sources;
- Automatic formatting of information;
- Automatic detection of keywords;
- Automatic content categorization;
- Duplicate detection and selective dissemination of content;
- Attract potential users.

Fig. 8 is a graphical diagram of a typical regional information resource developed by CMS Joomla! Apply method and online marketing for the analysis of Web resources in the region. Fig. 10 shows IDF0 diagram of a typical regional information resource.

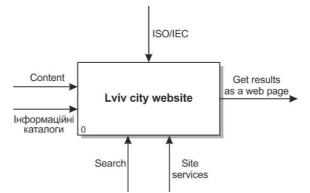


Figure 10: Context diagram of a typical regional information resource

3.2. The most effective methods of attracting potential customers

Forms on the information resources of some advertiser-friendly are due to both. They have the right to send their contact details and additional information about the products/services of the advertiser. Persons who have provided information through such forms on an advertiser's information resource are potential customers. Analysing this data and using it effectively helps build a profile for your possible audience. To do this, you must use the following methods.

1. Optimize your AdWords campaigns. After clicking on the ad, visitors expect to take some action on the landing page. The visitor must have the right idea of what he can expect before clicking on an advertisement. For this optimization campaign AdWords, will establish rates for the required keywords if necessary using negative keywords (search terms reports analysis), uses UT accurate yet descriptive and engaging ad text and set up conversion tracking. Tracking the landing page bounce rate and conversion rate and comparing them to different variations of ad text that drives traffic to the page can help you determine how well your ad was performing (Fig. 11).

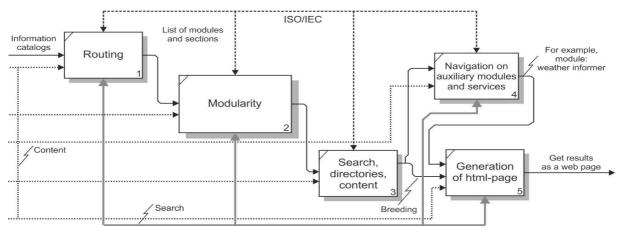


Figure 11: IDFO diagram of a typical regional information resource

2. Landing page optimization. When a visitor lands on a landing page, their expectations must be met or exceeded. Goal pages will upload fast; transitions between them should be convenient and satisfy you with Google's landing page. To expand the client base with the use of forms, landing pages have to be done very simply and understandable. Visitors landing page may feel uncomfortable providing their information if they think the site is trustworthy. Reducing the amount of information a visitor needs to enter and solely requesting the information they need to continue communicating with the visitor will increase the likelihood of completing the form. If a visitor starts filling in your paper but then decides to leave before submitting (such as the form is too long), the program Web - analysts register it as a rejection.

3. Involvement of interested clients. Not every potential customer who fills in the form will become a real customer. There may be several reasons: the landing page is not clear; the record does not confirm the information provided; a unique program that scans sites and distributes spam and more automatically fills the form. Google cannot control user behaviour on the site. In addition to optimizing your AdWords campaign and landing page, there are several other ways to prevent bogus customers from registering on your site.

1. Add word verification.

2. *Enable auto-tagging in AdWords*. To URL-address of the target page linked the GCLID parameter for defined spare revision of the page because of clicking on an ad.

3. *Registration of applications*. Each time a visitor submits a form, you can log their IP address, GCLID parameter (if available), referrer URL, and user agent. Based on this data, you can determine if there is traffic from ad clicks and whether there is suspicious activity. When questionable first asset of art and visitors coming to your site via AdWords can resend to Google GCLID options or the visitor's IP address. Google's Advertising Traffic Quality team will check your account.

3.3. View your Google Analytics data in AdWords reports

By looking at Google Analytics site engagement statistics along with AdWords performance data, you can find out what users do after they click on your ads and land on a landing page. These statistics submitted the following information.

• % New Sessions is the approximate percentage of first-time user visits.

- Pages / Session is the average number of pages viewed per session.
- Average Session Duration is the average amount of time a user stayed on the site.
- **Bounce Rate**. If a site visitor has viewed only one page or triggered only one event, Analytics counts it as an *opt-out*. Bounce Rate is the percentage of sessions that are interrupted.

This content shows how effective the content is on the content resource and helps you decide on optimising your budget, bids, landing pages, and ad text. For example, by comparing the bounce rate and CTR for the content group (Fig. 12), you can get an idea of how well the site meets the users' expectations involved in the ads.

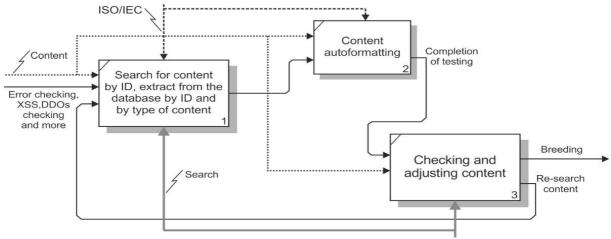


Figure 12: IDF0 diagram of Content Search Ads

For example, in Table 21 that the *Topic* 1 ad group has not only a higher CTR (8%) compared to the similar *Topic* 2 ad group (6%) but also a higher bounce rate (60%).

Table 21

An example of analyzing	content ad groups	on an information resource

Ad group topics	CTR	Impressions	Bounce Rate	Ad clicks	Users who remain on the site
Theme 1	8%	1000	60%	80	32
Theme 2	6%	1000	30%	60	42

The means that more than half of the users who visited the site after clicking ads in *topic* group 1 did not stay there to view the offers or make a purchase in more detail. Even though ad group *topic* 2 receives fewer clicks, the return on investment in them is higher because users involved in this advertising are more likely to linger on a typical regional information resource (Fig. 13).

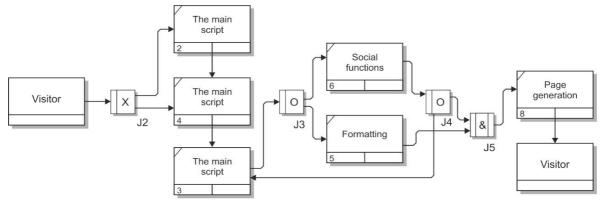


Figure 13: IDF3 diagram of a typical regional information resource

3.4. Analysis of indicators of refusal to visit the information resource

Bounce Rate is the percentage of visitors who view only one page when they visit your site. There are reasons number why there may be a high failure rate (Fig. 14) [120-124].

срыть 🔁 Сохранить 🖶 Печать 🔎 Найти 🚓 Домой III Мо И Загрузки × 😰 Розклад для викладачі… × 🜌				
+ > D @- Везопасный www.google.com/analyt			🚖 😥 👻 Искать в Поис	k@mail.ru
😚 Усі облікові записи	•		Am	іністратор Довідка 🗈
Показати показники 上 Т		Режим 🔳 📔	Показати Усі 🜟 🔍	
	Відвідування	Сер. час сеансу	Показник відмов	Показник досягнути конверсій
📩 📔 kursyvalyut.com				Konsapan
🚴 kursyvalyut.com (UA-20259980-1)				
🔆 🚫 kursyvalyut.com	998	00:00:50	80,26%	0,00%
📩 🖿 www.fotoghalereja-vysocjkykh.com/				
http://fotoghalereja-vysocjkykh.com/ (UA-202	71484-1)			
☆ 💿 www.fotoghalereja-vysocjkykh.com	n/ 157	00:02:30	61,78%	4,46%
📩 http://tatjana.in.ua (UA-20271484-3)				
📩 🔇 tatjana.in.ua	124	00:03:50	65,32%	0,00%
http://www.autochip.vn.ua (UA-20271464-2)				
☆ S www.autochip.vn.ua	215	00:02:52	57,21%	16,28%
📩 🖿 Блог Вікторії Анатоліївни				
📩 🛅 Блог Вікторії Анатоліївни (UA-37443859-1)				
🔆 🚫 Усі дані веб-сайту	332	00:07:00	34,94%	0,00%
☆ 🖿 Добрий ранок, бухгалтер!				
📩 🛅 Добрий ранок, бухгалтер! (UA-35780409-1)				
🚖 💿 Добрий ранок, бухгалтер!	4 195	00:01:56	68,89%	0,00%
			Цю таблицю створено	01.03.13 о 02:45:23 - Оновити табл

Figure 14: Examples of bounce rates

For example, visitors may leave the site on the sign-in page because of the site design or usability issues. Alternatively, it may be that only certain pages on the site have a high bounce rate for excellent reasons. Here are some of the problems that can cause a high bounce rate: To understand the difference between an Exit Rate and a Bounce Rate for a specific site page, you should consider these three aspects [120-124].

- For all page-views, the exit metric is the percentage of recent views per session.
- For all sessions initiated from a page, the bounce rate is the percentage of visits per session.
- The bounce rate for the page is calculated based only on the hits that started from that page

Consider this last aspect in a simple example. The site has pages A through C. There is only one session per day with the page view below [120-124].

Monday: Page $A \rightarrow$ Page $B \rightarrow$ Page CTuesday: Page $B \rightarrow$ Page $A \rightarrow$ Page CWednesday: Page $A \rightarrow$ Exit

The Content Report for Page A will show you three page views and a bounce rate of 50%. The bounce rate will not be 33% because Thursday's page-view A is not considered in the bounce rate calculation. A speech is a session in which there is only one interaction with the visitor. The bounce rate for a page is only relevant when a session starts from this page. Now let's examine the performance and failure rates for a group of days with one session on the site [120-124].

Monday: Page $B \rightarrow page A \rightarrow page C$ Tuesday: Page $B \rightarrow out$ Wednesday: Page $A \rightarrow Page C \rightarrow Page B$ Thursday: Page $C \rightarrow Exit$ Friday: Page $B \rightarrow Page C \rightarrow Page A$

Below are the calculated percentages of outputs and failures [120-124]. Output metric:

Page A: 33% (Only 3 of 5 sessions featured Page A) Page B: 50% (Only 4 of 5 sessions contained Page B) Page C: 50% (Only 4 of 5 sessions included Page C)

Bounce Rate:

Page A: 0% (No session started from Page A, so no Bounce Rate)

Page B: 33% (Bounce Rate is Higher than Exit because Page B has 3 sessions, and one of them has failed) Page C: 100% (one session started from Page C and led to opt-out)

3.5. Goal Conversion Rate

For chosen objective *i*, where $i = \overline{1,20}$, this figure represents the percentage of visits that resulted in a conversion (this goal). Transformation occurs when a visitor reaches a destination. There are three types of plans [120-124]:

- *The destination URL* is the page that visitors see immediately after the action is completed. To sign up for an account, thank you for registering or thank you for your purchase page or a receipt page. This goal initiates a conversion when a visitor views the specified page.
- *Site Time is the time* limit you specify for a site moderator. When a visitor spends more or less time on a site than a specific time limit, a conversion is made.
- *The number of pages viewed per visit* allows you to determine the page-view threshold. When a visitor views more or fewer pages than the limit, the conversion is completed.

Goals and Funnels is a versatile way to determine the success of an information resource or program based on your goals. The funnel can be used to specify the expected traffic path to reach a goal. The combination of goals and funnels allows you to analyse how effectively a site or program is driving users toward the goal. Each time a user action meets a goal, a conversion is recorded in Google Analytics. If you set a goal value in monetary terms, your conversion data will also contain the corresponding values. Goals with Goal Completions (i.e. Goal Completions Levels) can be viewed in Goal reports. You can also analyse goal completion conversions with other messages, including visitor reports, traffic, Site Search reports, and event reports [120-124].

There are four types of targets to choose. When a visitor completes a selected action, a conversion is triggered and recorded in goal reports. You can choose the type of tracking goal you want from the list when setting up goals in your account [120-124].

- <u>Destination URL</u>: The address of a specific placement, such as a web page (or virtual page) or application screen that has been downloaded. Thus, a webpage or screen of a sign-up application can be a destination for an e-commerce campaign to identify potential customers. This goal goes well with the sequences.
- <u>Visit Duration</u>: Visits that last for a fixed time or longer. You can use this goal to determine the number of visitors who stay on the page or purchase screen for more than 2 minutes.
- <u>Pages / Visits (For Web Pages) Screens / Visits (For Applications)</u>: A visitor views a certain number of pages or screens during a session. Uses UT this type of goal when you want to capture visitors who see, for example, less than three pages.
- <u>Event</u>: The visitor triggers an action that the moderator defines as an event (such as a social recommendation or an ad click). You must first set up Event Tracking before setting up a Goal of this type.

Goals are automatically grouped in sets, but the moderator determines which plans should belong to each location. Uses UT sets to categorize the different types of goals for the site. You can track downloads, signups, and receipt pages in separate goal sets. Goals are set at the profile level (up to 20 in a single profile). Each profile can create four groups with a maximum of five goals. To track more than 20 goals for a website or program, create a new profile for that property [120-124].

When setting goals conversion value of a dollar, each time the goal is reached, that number will be logged. Then, all cases of the registered number will be added and displayed as *Goal Cost*. Any action taken by a user on a website or program can be carried over in dollars. One way to determine the value of a goal is to calculate how often customers who have reached a goal become customers. If the sales team is addressed by 10% of subscribers to newsletters, and the average transaction amount is 500, then the cost of a *subscription to newsletters* can be set at 50 (i.e. 10% of 500). Visitors reach their goals when they go to the last sign-up page. However, if only 1% of all subscribers make a purchase, then the cost of the *Newsletter subscription* can only be assigned a value of five. Although it is unnecessary to set prices when setting goals, they use this option to estimate weight and profit from any visitor interaction with the

site. System Google Analytics also uses the Goal Value data to calculate other indicators such as return on investment (ROI) and average. You can use the *funnel* to specify the expected traffic path to reach your destination. Focusing on the steps of the funnel fixed by the moderator, Analytics tracks the times when visitors come and leave the goal. This WMS to obtain valuable information about the site. For example, you could identify a page in a funnel that captures many exits on the way to a goal, indicating problems with that page. If there are many missed steps, this will display difficult navigation or too many conversion paths with many unnecessary steps. Funnels can only use in conjunction with a destination. The last page in the funnel is a goal page (entered as a goal), while the previous pages form a funnel. If the goal of the funnel is to attract leads, then the first page of the funnel can be assigned the URL of the contact request form, and the landing page is the URL for the thank you page for the request that is displayed after the user requests the contact [120-124].

3.6. Calculation of indicators

1. "Compared to homepage" metric. This metric compares the conversion rates of the experiment page and the original page [120-124].

The following formula makes the comparison:

For example, if case Variation effective than the original:

- Experiment Conversion Rate = 35%
- Initial conversion rate = 25%

Then, value index n is compared to your original $\left(\frac{35}{25}-1\right) \cdot 100 = 40$ %.

If the experimental variant is less effective than the original variant:

- Experiment Conversion Rate = 20%
- Initial conversion rate = 40%

Metric value Compared to % original page $\left(\frac{20}{40} - 1\right) \cdot 100 = -50$.

The assist-to-recent conversions ratio results are from dividing the number of conversions. If a channel has repeatedly played an ancillary role on the path to one conversion, only one conversion is counted as an associate conversion for the metric. Associated conversions for different channels do not exclude each other. Associated conversion is taken into account for all channels that have an ancillary role in one conversion path [120-124].

To view a subset of conversion funnels, you need to apply conversion segments instead of filters with filters. Using a filter profile can adversely affect the accuracy of Multi-Channel Funnels reports. Using means the creation of conditions to specify the conversion paths to be included in the segment. For example, to set up a conversion segment that contains only conversion courses that begin with example.com, you must specify the following [120-124].

An Attribution Model is a rule or set of rules that defines how credits for sales and conversions are assigned to touchpoints with audiences in the path to conversions. For example, the Last Engagement attribute gives 100% credit to endpoints with audiences (i.e., clicks) that precede sales or conversions. The First Engagement attribute assigns 100% credit to the audience touchpoints that begin the path to conversions. Below is an example of attribution models. The calculated conversion value (and the number of modifications) for each marketing channel will vary according to the attribution model. A track that is mostly starting to drive conversions will have a higher conversion value than the Last Interaction attribution model, thanks to its attributive First Interaction model. A customer found the site by clicking on one of the paid ads. He returns in a week via a social network. On the same day, he produced a third time to get the goods - this time for one campaign through email. In the Attribution Model:

- *Last Interaction* last touchpoint in this case, channel email receive 100% credit for the sale.
- *First Engagement, The first point of contact with your audience,* is the paid ad channel will get 100% credit for the sale.

- *Linear* every touchpoint on the path to conversion in this case, the Paid Advertising channel, social network feeds and email share equal credit (33.3% each) credit for the sale.
- *Over time*, audience touchpoints that are closest in time to sales or conversions get the most credit. In this case, email and social network channels will receive most of the credit because the customer interacted with them on the conversion day. Since engagement with a paid ad occurred a week earlier, this channel will receive much less recognition.
- *Based on the position*, 40% of the credit is assigned to the first interaction, 20% to intermediate interactions, and 40% to the last interaction. Feeds paid ad and email receives 40% credit, and social network 20%.

<u>Attribution Modelling</u> lets you compare the impact of different attribution models on evaluating marketing channels. In the tool, select an attribution model (such as Last *Interaction*). Then the table will show the number of conversions (or, depending on your choice, the cost) for each channel calculated by the model you selected. You can select up to three attribution models at a time and compare the results of each one in the table. After importing cost data into AdWords or other similar information, columns will appear to help you analyse and compare the metrics. In addition to basic models, you can use attribution modelling to create, save, and apply a custom model that uses the rules specified by the moderator. It allows you to tailor the models specifically to the set of assumptions that need to estimate in the conversion path data. In the "Applying Special Credit Rules" section, you can specify conditions that determine touch points on the conversion path based on characteristics such as position (first, last, average, assist), touchpoint type (click, impression, direct visit), and also the type of campaign or traffic source (campaign, keyword, or other dimensions). After defining the touchpoints you want, you can specify how you would allocate the conversion credit for those points to other points [120-124].

All the rules is determined by the relative distribution of loans. For example, a linear model splits the conversion credit equally between touchpoints. Therefore, on the way to a four-conversion conversion, each touchpoint will receive 25% credit. However, if a paid ad channel is credited with 2 points and the third point on the path is "Paid Ads" [120-124], the credit will be applied as follows, as shown in Fig. 15.



Figure 15: Paid Ads Example

After applying multiple rules to a single point of contact, the weight of the credit rules overlap will multiply. The *Last Interaction* Model transfers 100% of the conversion price to the last channel that the user interacted with before purchasing or completing the conversion. Google Analytics uses this default model to pass conversion costs into reports that are not multi-channel funnels. Because the Last Interaction model is the default model for messages that do not relate to multi-channel funnels, it provides valuable results compared to other models. Also, suppose ads and campaigns are designed to attract people at the time of purchase or are primarily engaged in transactions and have sales cycles that do not reflect phase. In that case, the Last Interaction model may be acceptable [120-124].

The *First Interaction* Model transfers 100% of the conversion cost to the first channel, with the user interacted. This model is acceptable if you are running ads or campaigns to create initial awareness. For

example, if a brand is poorly known, you can focus on the keywords or channels that are the first to represent the brand to the customer [120-124].

Model *Line* distributes equal credit to each channel interaction on the conversion path. The model is helpful if campaigns are designed to keep in touch with the customer and keep him informed throughout the sales cycle. In this case, each point is vital for the reflection process. If the sales cycle involves a brief reflection phase, you can use the *Impairment* Model *over time*. This model transfers most of the credit to the touchpoints that occurred in time closest to the conversion. If you run one- or two-day advertising campaigns, you can give more credibility to your interactions during the advertising days. In this case, the interactions that occurred a week before the promotion would receive only a tiny fraction of the credit compared to the touchpoints near the conversion. *Over time, the Attenuation* model appropriately credits touch points during the one or two days leading up to a conversion [120-124].

4. Experiments, results and discussion

Fig. 16 shows a contextual diagram of data flows of a typical regional information resource, and Fig. 17 shows a detailed flow chart of a specific regional information resource. Model *Position-based* allows you to combine the *Last Interaction* and *First Interaction* models. Instead of giving all the credit to the first or last interaction, it can split between them. Typically, 40% of the credit is assigned to first and last interactions, and 20% is to intermediate interactions. If they value more points of contact, which introduced a user's brand and points that led to the sale, uses a model *based on the position*. Fig. 18 shows an ERD of a typical regional information resource.

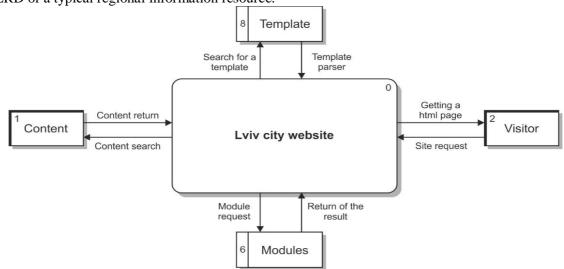


Figure 16: Contextual DFD is a typical regional information resource

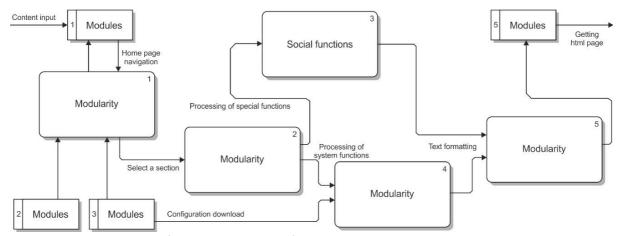


Figure 17: A detailed DFD of a typical regional information resource

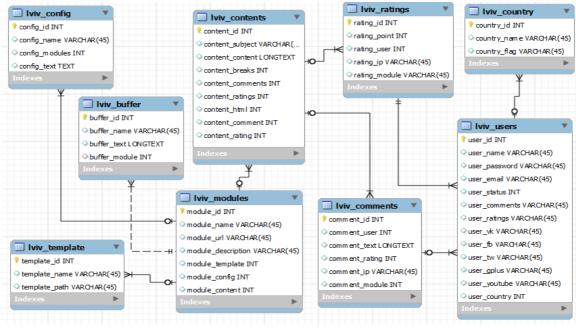


Figure 18: An ERD of a typical regional information resource

Mathematical relation for deterministic systems in the general case [125-136]:

$$\frac{dy}{dt} = f(y,t), y(t_0) = y_0, y = \begin{pmatrix} y_1 \\ \cdots \\ y_n \end{pmatrix}.$$

For the site of the Lviv city of consider the model administrator-visitor [125-136]:

$$\begin{cases} \frac{dy_1}{dt} = \frac{(y_2^{Cavg})}{ALL} y_1 \\ \frac{dy_2}{dt} = \left(\frac{y_2}{ALL}\right)^{Call} , ALL \in (0;1] \end{cases}$$

where y_1 is the number of administrators, y_2 is the number of visitors, Cavg is the amount of content, Call is the total amount of content, ALL is useful information determined scale from 0 to 1.

The managed system based on Lotka-Volterra equations, also known as the predator-prey equations, looks like [125-136]:

$$\begin{cases} \frac{dy_1}{dt} = \frac{\left(y_2^{\text{Cavg}}\right)}{\text{ALL}} y_1 + f_1 u_1(t) \\ \frac{dy_2}{dt} = \left(\frac{y_2}{\text{ALL}}\right)^{\text{Call}} + f_2 u_2(t) \qquad I = \int_0^T \left[\frac{1}{2}\left(y - y^*\right)^T R\left(y - y^*\right) + \frac{1}{2}u^T Qu\right] dt \rightarrow \min_y t dt \\ \text{of function:} \end{cases}$$

Linearization of function:

$$\frac{dy_1}{dt} = \frac{(y_2^{\text{Call}})}{\text{ALL}} y_1 = 0(y_1 - y_1^*) + \frac{\ln \text{Call}}{\text{ALL}} \cdot y_1^*(y_2 - y_2^*) + o(y - y^*)$$

$$\frac{dy_2}{dt} = \left(\frac{y_2}{\text{ALL}}\right)^{\text{Cavg}} y_1 = \left(\frac{1}{\text{ALL}}\right) y_2^*(y_1 - y_1^*) + 0(y_2 - y_2^*) + o(y - y^*)$$

$$A = \begin{pmatrix} 0 & \frac{\ln \text{Call}}{\text{ALL}} y_1^* \\ \frac{1}{\text{ALL}} y_2^* & 0 \end{pmatrix}$$

Discrete-deterministic model of information system. To implement this system, you can use 1 of 2 machines: the Mealy or Moore machine [125-136].

Type 1: Mealy Machine (Fig. 19-20, Table 22-23): $\begin{cases} z(t+1) = \varphi[z(t), x(t)], t = 0, 1, 2, ...; \\ y(t) = \psi[z(t), x(t)], t = 0, 1, 2, ...; \\ y(t) = \psi[z(t-1), x(t)], t = 0, 1, 2, ...; \\ y(t) = \psi[z(t-1), x(t)], t = 0, 1, 2, ...; \\ y(t) = \psi[z(t)], t =$

Figure 19: Mealy Machine Example, where Z_0 is request to the server, Z_1 is the processing of the request, Z_2 is running of the script, Z_3 is the connection to the database, Z_4 is generation and delivery of the page to the visitor.

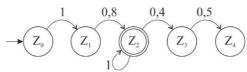


Figure 20: Discrete-stochastic model of information system example

Table 22Mealy Machine Example

Xi	Z _k							
	Z ₀	<i>Z</i> 1	Z ₂	Z3	Z4			
Transitions between system states								
<i>X</i> 1	Ζ1	-	-	-	-			
<i>X</i> ₂	-	Z ₂	-	-	-			
<i>X</i> 3	-	-	Z ₂	-	-			
X_4	-	-	-	Z3	-			
X_5	-	-	-	-	Z_4			
Exits								
X 1	<i>Y</i> ₁	-	-	-	-			
X ₂	-	Y ₂	-	-	-			
<i>X</i> ₃	-	-	Y_2	-	-			
X_4	-	-	-	<i>Y</i> ₃	-			
X 5	-	-	-	-	<i>Y</i> ₄			

Table 23

Discrete-stochastic model of information system

Z ₀	<i>Z</i> ₁	Z ₂	Z3	Z4
1	0	0	0	0
0	0.8	1	0	0
0	0	0.4	0	0
0	0	0	0.5	1
0	0	0	0	0

Continuous-stochastic model of information system. Every day new articles and new information are added to the database. Therefore, there is nothing in the drive at the beginning of the day. Thus, the states of the subsystem will be described by the system of equations [125-136]:

$$\begin{cases} P_n(t+\Box t) = P_n(t) \Big[1 - (\lambda + \mu) \Box t \Big] + P_{n-1}(t) \lambda \Box t + P_{n+1}(t) \mu \Box t, n \ge 1 \\ P_0(t+\Box t) = P_0(t) (1 - \lambda \Box t) + P_1(t) \mu \Box t, \end{cases}$$

where $P_n(t)$ is the probability of the system being in a state, $z_n(t) \in \mathbb{Z}$ at time *t*, that is, *n* applications, we differentiate a system if it has *n* applications [125-136]:

$$\begin{cases} \frac{dP_{n}(t)}{dt} = -(\lambda + \mu)P_{n}(t) + \lambda P_{n-1}(t) + \mu P_{n+1}(t) \\ \frac{dP_{0}(t)}{dt} = -\lambda P_{0}(t) + \mu P_{1}(t) \end{cases}$$

When equating time to zero [125-135]:

$$\begin{cases} (\lambda + \mu) p_n = \lambda p_{n-1} + \mu p_{n-1}, n \ge 1, \\ \lambda p_0 = \mu p_0, \end{cases} \begin{cases} (1 + \rho) p_n = p_{n+1} + \rho p_{n-1}, n \ge 1, \\ p_1 = \rho p_0. \end{cases}$$

when $P_1 = 1$: $p_n = \rho^n (1 - \rho)$

The mathematical expectation of the amount of content in the system [125-136]:

$$l_{n} = \sum_{n=0}^{\infty} np_{n} = (1-\rho) \sum_{n=0}^{\infty} n\rho^{n} = \rho(1-\rho)$$

Average stay:

$$l_{H} = \frac{l_{n}}{\lambda} = \frac{\rho^{2}}{[\lambda(1-\rho)]}$$

Network model. With the help of the network model, I will build the principle of CMS work for the project (Fig. 21). To begin with, a user has requested a server [125-136]:

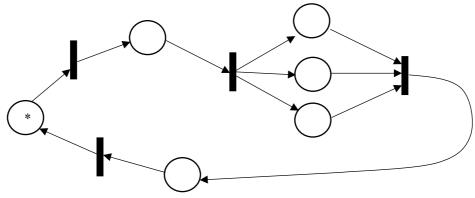


Figure 21: Network model example

Then the server transmits data to the script handler, the script itself to routing, and routing to modularity (Fig. 22). There is the module search, GET query template.

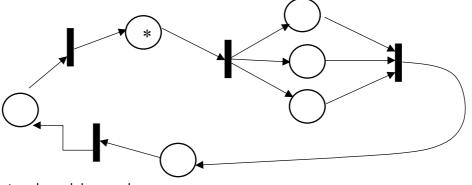


Figure 22: Network model example

After routing, the script selects the module type (content, directory, search) shown in Fig. 23.

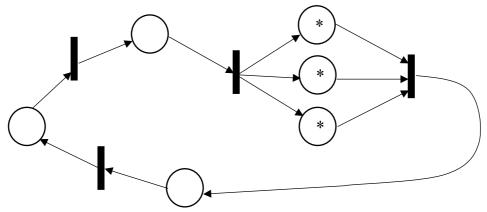


Figure 23: Network model example

The content type, module template, system module options, content and module itself are downloaded (Fig. 24). The server outputs the generated page to the user in the browser.

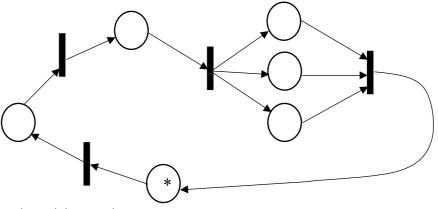


Figure 24: Network model example

Combined model. Fig. 25 shows Aggregation system [125-136], where A_1 is server, A_2 is CMS of

our project, A_3 is DB and

- 1 is a server request.
- 2 is the connection to the database.
- 3 is errors.
- 4 is giving the client a generated page, shutting down.
- 5 is data transmission via POST, GET, HEAD method.
- 6 is data acquisition by POST, GET, HEAD.
- 7 is delivery of content by criteria.

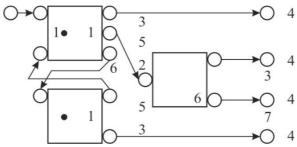


Figure 25: Aggregation system Example

5. Conclusions

- 1. The analysis of ways of forming commercial content is carried out. The known models of a life cycle of content and the standardized services of management of content give the chance to define requirements for creating an optimum life cycle of commercial content.
- 2. Internet technologies for the construction of service-oriented e-commerce systems are studied, making it possible to classify e-commerce systems and e-content commerce systems.
- 3. Information resources and production processes of e-commerce systems are considered in detail, making it possible to develop an optimal content life cycle and a typical architecture of e-commerce systems.
- 4. The technology of content management in e-commerce is analyzed, allowing the development of formal models, unified methods and software tools for processing information resources in e-content commerce systems.
- 5. From the standpoint of a systematic approach, an analysis of modern methods and tools for designing, modelling, and implementing electronic content commerce systems and substantiated the need and feasibility of creating unified procedures and software for processing information resources.

6. References

- [1] V. Vysotska, R. Hasko, V. Kuchkovskiy, Process analysis in electronic content commerce system, in: Proceedings of the International Conference on Computer Sciences and Information Technologies, CSIT, 2015, pp. 120-123.
- [2] J. Su, V. Vysotska, A. Sachenko, V. Lytvyn, Y. Burov, Information resources processing using linguistic analysis of textual content, in: Proceedings of the International Conference on Intelligent Data Acquisition and Advanced Computing Systems Technology and Applications, Romania, 2017, pp. 573-578.
- [3] V. Lytvyn, V. Vysotska, Designing architecture of electronic content commerce system, in: Proceedings of the International Conference on Computer Sciences and Information Technologies, CSIT, 2015, pp. 115-119.
- [4] V. Vysotska, V.B. Fernandes, M. Emmerich, Web content support method in electronic business systems, volume Vol-2136 of CEUR Workshop Proceedings, 2018, pp. 20-41.
- [5] V. Vysotska, L. Chyrun, L. Chyrun, Information Technology of Processing Information Resources in Electronic Content Commerce Systems, in: Proceedings of the International Conference on Computer Sciences and Information Technologies, CSIT, 2016, pp. 212-222.
- [6] B. Rusyn, V. Vysotska, L. Pohreliuk, Model and architecture for virtual library information system, in: Proceedings of the International Conference on Computer Sciences and Information Technologies, CSIT, 2018, pp. 37-41.
- [7] Y. Matseliukh, V. Vysotska, M. Bublyk, T. Kopach, O. Korolenko, Network Modelling of Resource Consumption Intensities in Human Capital Management in Digital Business Enterprises by the Critical Path Method, volume Vol-2851 of CEUR Workshop Proceedings, 2021, pp. 366-380.
- [8] V. Vysotska, Y. Burov, V. Lytvyn, O. Oleshek, Automated Monitoring of Changes in Web Resources, volume of 1020 Advances in Intelligent Systems and Computing, 2020, pp. 348-363.
- [9] D. Lande, Basis of information flow integration, Handbook, Engineering, 2006.
- [10] V. Vysotska, I. Rishnyak, L. Chyrun, Analysis and evaluation of risks in electronic commerce, in: Proceedings of the International Conference on CAD Systems in Microelectronics, 9th International Conference, 2007, pp. 332-333.
- [11] G. Salton, Developments in automatic text retrieval, volume 253(5023) of science, 1991, pp. 974-980.
- [12] G. Salton, D. Harman, Information retrieval, in: Encyclopedia of computer science, 2003, pp. 858-863.
- [13] R. Papka, On-line News Event Detection, Clustering, and Tracking. Amherst, Massachusetts University, 1999.

- [14] Metatorial Services, Inc., The Content Management Possibilities Poster. URL: http://metatorial.com/pagea.asp?id=poster.
- [15] EMC, IBM, Microsoft. Content Management Interoperability Services. Part II SOAP protocol binding. Version 0.5. Hopkinton, 2008.
- [16] EMC, IBM, Microsoft. Content Management Interoperability Services. Part II REST protocol binding. Version 0.5. Hopkinton, 2008.
- [17] EMC, IBM, Microsoft. Content Management Interoperability Services. Part I. Version 0.5. Hopkinton, 2008.
- [18] EMC, IBM, Microsoft. Content Management Interoperability Services. Appendices. Version 0.5. Hopkinton, 2008.
- [19] B. Boiko, Content management bible. John Wiley & Sons, 2005.
- [20] J. Hackos, Content Management for Dynamic Web Delivery. Hoboken, Wiley, 2002.
- [21] K. Halverson, Content Strategy for the Web. Reading, New Riders Press, 2009.
- [22] G. McGovern, R. Norton, Content Critical. Upper Saddle River, FT Press, 2001.
- [23] S. McKeever, Understanding Web content management systems: evolution, lifecycle and market, volume 103 (9) of Industrial Management & Data Systems (MCB UP), 2003, pp. 686-692.
- [24] R. Nakano, Web content management: a collaborative approach. Boston, Addison Wesley Professional, 2002.
- [25] R. Woods, Defining a Model for Content, 2010. URL: www.contentmanager.net/magazine/article_785_defining_a_model_for_content_governance.html.
- [26] A. Rockley, Managing Enterprise Content: A Unified Content Strategy. Reading, New Riders Press, 2002.
- [27] W.R. Stone, Plagiarism, Duplicate Publication and Duplicate Submission: They Are All Wrong!, volume 45(4) of IEEE Antennas and Propagation, 2003, pp. 47-49.
- [28] D. Sullivan, Invisible Web Gets Deeper. Search Engine Report, 2002. URL: http://searchenginewatch.com/sereport/article.php/2162871.
- [29] CMP, CM Lifecycle Poster. URL: http://www.cmprosold.org/resources/poster/.
- [30] C. Osgood, The nature and measurement of meaning, volume 49 of Psychological Bulletin, 1952, pp. 197-237.
- [31] O. Kanishcheva, V. Vysotska, L. Chyrun, A. Gozhyj, Method of Integration and Content Management of the Information Resources Network, volume 689 of Advances in Intelligent Systems and Computing, 2018, Springer, pp. 204-216.
- [32] A. Gozhyj, V. Vysotska, I. Yevseyeva, I. Kalinina, V. Gozhyj, Web Resources Management Method Based on Intelligent Technologies, volume 871 of Advances in Intelligent Systems and Computing, 2019, pp. 206-221.
- [33] A. Gozhyj, I. Kalinina, V. Vysotska, V. Gozhyj, The method of web-resources management under conditions of uncertainty based on fuzzy logic, in: Proceedings of the International Conference on Computer Sciences and Information Technologies, CSIT, 2018, pp. 343-346.
- [34] C. R. Rao, V. N. Gudivada, Computational analysis and understanding of natural languages: Principles, methods and applications. Elsevier, 2018.
- [35] P.J. Hayes, S.P. Weinstein, Construe/TIS: A system for content-based indexing of a database of news stories, volume 2 of Innovative Applications of Artificial Intelligence, The AAAI Press/The MIT Press, Cambridge, MA, 1991, pp. 49-64.
- [36] O. Naum, L. Chyrun, O. Kanishcheva, V. Vysotska, Intellectual System Design for Content Formation, in: Proceedings of the International Conference on Computer Sciences and Information Technologies, CSIT, 2017, pp. 131-138.
- [37] B. Rusyn, V. Lytvyn, V. Vysotska, M. Emmerich, L. Pohreliuk, The Virtual Library System Design and Development, volume 871 of Advances in Intelligent Systems and Computing, 2019, pp. 328-349.
- [38] V. Lytvyn, V. Vysotska, Y. Burov, O. Veres, I. Rishnyak, The Contextual Search Method Based on Domain Thesaurus, volume 689 of Advances in Intelligent Systems and Computing, 2018, pp. 310-319.
- [39] D. Lande, O. Dmytrenko, O. Radziievska, Subject Domain Models of Jurisprudence According to Google Scholar Scientometrics Data, volume Vol-2604 of CEUR workshop proceedings, 2020, pp. 32-43.

- [40] A. Boychenko, D. Lande, Generation of Information Impacts Scenarios in Management Decision Support Systems, in: International scientific-practical conference, Springer, 2020, pp. 175-185.
- [41] D. Lande, I. Subach, A. Puchkov, A System for Analysis of Big Data from Social Media, volume 47(1) of Information & Security, 2020, pp. 44-61.
- [42] M. Zgurovsky, A. Boldak, D. Lande, K. Yefremov, M. Perestyuk, Predictive Online Analysis of Social Transformations based on the Assessment of Dissimilarities between Government Actions and Society's Expectations, in: IEEE 2nd International Conference on System Analysis & Intelligent Computing, SAIC, 2020, pp. 1-6.
- [43] D. Lande, M. Fu, W. Guo, I. Balagura, I. Gorbov, H. Yang, Link prediction of scientific collaboration networks based on information retrieval, in: World Wide Web, 2020, pp. 1-19.
- [44] N., Kunanets, Y., Oliinyk, D., Kobylynskyi, A., Rzheuskyi, K., Shunevich, V. Tomashevskyi, The Model" Information Gatekeepers" for Sentiment Analysis of Text Data, in: ICTERI, 2019, pp. 164-177.
- [45] M. Fu, H. Yang, J. Feng, W. Guo, Z. Le, D. Lande, D. Manko, Preferential information dynamics model for online social networks, volume 506 of Physica A: Statistical Mechanics and its Applications, 2018, pp. 993-1005.
- [46] M. Fu, J. Feng, D. Lande, O. Dmytrenko, D. Manko, R. Prakapovich, Dynamic model with super spreaders and lurker users for preferential information propagation analysis, volume 561 of Physica A: Statistical Mechanics and its Applications, 2021, p. 125266.
- [47] D. Lande, V. Andrushchenko, I. Balagura, Data Science in Open-Access Research on-Line Resources, in: IEEE Second International Conference on Data Stream Mining & Processing, DSMP, 2018, pp. 17-20.
- [48] D. Lande, A. Snarskii, D. Manko, The Model of Words Cumulative Influence in a Text, in: XVIII International Conference on Data Science and Intelligent Analysis of Information, Springer, Cham, 2018, pp. 249-256.
- [49] V. Vysotska, L. Chyrun, Analysis features of information resources processing, in: Proceedings of the International Conference on Computer Sciences and Information Technologies, CSIT, 2015, pp. 124-128.
- [50] M. Korobchinsky, V. Vysotska, L. Chyrun, L. Chyrun, Peculiarities of Content Forming and Analysis in Internet Newspaper Covering Music News, in: Proceedings of the International Conference on Computer Sciences and Information Technologies, CSIT, 2017, pp. 52-57.
- [51] V. Lytvyn, V. Vysotska, O. Veres, I. Rishnyak, H. Rishnyak, The Risk Management Modelling in Multi Project Environment, in: Proceedings of the International Conference on Computer Sciences and Information Technologies, CSIT, 2017, pp. 32-35.
- [52] V. Vysotska, Linguistic Analysis of Textual Commercial Content for Information Resources Processing, in: Proceedings of the International Conference on Modern Problems of Radio Engineering, Telecommunications and Computer Science, TCSET, 2016, pp. 709-713.
- [53] L. Vasyl, V. Victoria, D. Dmytro, H. Roman, R. Zoriana, Application of Sentence Parsing for Determining Keywords in Ukrainian Texts, in: Proceedings of the International Conference on Computer Sciences and Information Technologies, CSIT, 2017, pp. 326-331.
- [54] P. Zdebskyi, V. Lytvyn, Y. Burov, Z. Rybchak, P. Kravets, O. Lozynska, R. Holoshchuk, S. Kubinska, A. Dmytriv, Intelligent System for Semantically Similar Sentences Identification and Generation Based on Machine Learning Methods, volume Vol-2604 of CEUR workshop proceedings, 2020, pp. 317-346.
- [55] V. Andrunyk, L. Chyrun, V. Vysotska, Electronic content commerce system development, in: Proceedings of 13th International Conference: The Experience of Designing and Application of CAD Systems in Microelectronics, CADSM, 2015.
- [56] L. Chyrun, Model of Adaptive Language Synthesis Based on Cosine Conversion Furies with the Use of Continuous Fractions, volume Vol-2604 of CEUR workshop proceedings, 2020, pp. 600-611.
- [57] R. Bekesh, L. Chyrun, P. Kravets, A. Demchuk, Y. Matseliukh, T. Batiuk, I. Peleshchak, R. Bigun, I. Maiba, Structural Modeling of Technical Text Analysis and Synthesis Processes, volume Vol-2604 of CEUR workshop proceedings, 2020, pp. 562-589.
- [58] K. Alieksieieva, A. Berko, V. Vysotska, Technology of commercial web-resource processing, in: Proceedings of 13th International Conference: The Experience of Designing and Application of CAD Systems in Microelectronics, CADSM, 2015.

- [59] R. Perkhach, D. Kysil, D. Dosyn, I. Zavuschak, Y. Kis, M. Hrendus, A. Vasyliuk, M. Sadova, M. Prodanyuk, Method of Structural Semantic Analysis of Dental Terms in the Instructions for Medical Preparations, volume Vol-2604 of CEUR workshop proceedings, 2020, pp. 662-669.
- [60] P. Kravets, V. Lytvyn, V. Vysotska, Y. Burov, I. Andrusyak, Game Task of Ontological Project Coverage, volume Vol-2851 of CEUR Workshop Proceedings, 2021, pp. 344-355.
- [61] P. Kravets, Y. Burov, O. Oborska, V. Vysotska, L. Dzyubyk, V. Lytvyn, Stochastic Game Model of Data Clustering, volume Vol-2853 of CEUR Workshop Proceedings, 2021, pp. 214-227.
- [62] M. Bublyk, V. Vysotska, L. Chyrun, V. Panasyuk, O. Brodyak, Assessing Security Risks Method in E-Commerce System for IT Portfolio Management, volume Vol-2853 of CEUR Workshop Proceedings, 2021, pp. 462-479.
- [63] V. Lytvyn, V. Vysotska, V. Kuchkovskiy, I. Bobyk, O. Malanchuk, Y. Ryshkovets, I. Pelekh, O. Brodyak, V. Bobrivetc, V. Panasyuk, Development of the system to integrate and generate content considering the cryptocurrent needs of users, volume 1(2-97) of Eastern-European Journal of Enterprise Technologies, 2019, pp. 18-39.
- [64] V. Vysotska, L. Chyrun, Methods of information resources processing in electronic content commerce systems, in: Proceedings of 13th International Conference: The Experience of Designing and Application of CAD Systems in Microelectronics, CADSM, 2015.
- [65] A. Berko, V. Alieksieiev, A Method to Solve Uncertainty Problem for Big Data Sources, in: Proceedings of International Conference on Data Stream Mining and Processing, DSMP, 2018, pp. 32-37.
- [66] A.Y. Berko, K.A. Aliekseyeva, Quality evaluation of information resources in web-projects, volume 136(10) of Actual Problems of Economics, 2012, pp. 226-234.
- [67] A. Berko, Consolidated data models for electronic business systems, in: Proceedings of International Conference on The Experience of Designing and Application of CAD Systems in Microelectronics, CADSM, 2007, pp. 341-342.
- [68] A.Y. Berko, Methods and models of data integration in E-business systems, volume of 10 Actual Problems of Economics, 2008, pp. 17-24.
- [69] A.Y. Berko, Models of data integration in open information systems, volume 10 of Actual Problems of Economics, 2010, pp. 147-152.
- [70] B. Rusyn, L. Pohreliuk, O. Kapshii, J. Varetskyy, A. Demchuk, I. Karpov, A. Gozhyj, V. Gozhyj, I. Kalinina, An Intelligent System for Commercial of Information Products Distribution Based SEO and Sitecore CMS, volume Vol-2604 of CEUR workshop proceedings, 2020, pp. 760-777.
- [71] S. Makara, L. Chyrun, Y. Burov, Z. Rybchak, I. Peleshchak, R. Peleshchak, R. Holoshchuk, S. Kubinska, A. Dmytriv, An Intelligent System for Generating End-User Symptom Recommendations Based on Machine Learning Technology, volume Vol-2604 of CEUR workshop proceedings, 2020, pp. 844-883.
- [72] A. Rzheuskyi, O. Kutyuk, O. Voloshyn, A. Kowalska-Styczen, V. Voloshyn, L. Chyrun, S. Chyrun, D. Peleshko, T. Rak, The Intellectual System Development of Distant Competencies Analyzing for IT Recruitment, volume 1080 of Advances in Intelligent Systems and Computing IV, Springer, Cham, 2020, pp. 696-720.
- [73] M. Hrendus, V. Andrunyk, M. Yavir, Y. Ryshkovets, A. Khudyi, V. Hryhorovych, M. Korobchynskyi, Developing an Intelligent Online Learning System for Foreign Language Vocabulary Training Based on Gamification, volume Vol-2604 of CEUR workshop proceedings, 2020, pp. 1075-1101.
- [74] A. Bomba, M. Nazaruk, N. Kunanets, V. Pasichnyk, Modeling the Dynamics of Knowledge Potential of Agents in the Educational Social and Communication Environment, volume 1080 of Advances in Intelligent Systems and Computing IV, Springer Nature Switzerland AG, Springer, 2020, pp. 17-24.
- [75] R. Kubik, Y. Ryshkovets, M. Hrendus, A. Khudyi, A. Vysotskyi, V. Hryhorovych, S. Chyrun, Development of an Intelligent System for Selecting Songs According to the User Needs, volume Vol-2604 of CEUR workshop proceedings, 2020, pp. 1251-1279.
- [76] M. Bublyk, Y. Matseliukh, U. Motorniuk, M. Terebukh, Intelligent System of Passenger Transportation by Autopiloted Electric Buses in Smart City, volume Vol-2604 of CEUR workshop proceedings, 2020, pp. 1280-1294.
- [77] V. Andrunyk, V. Pasichnyk, N. Antonyuk, T. Shestakevych, A Complex System for Teaching Students with Autism: The Concept of Analysis. Formation of IT Teaching Complex, volume 1080

of Advances in Intelligent Systems and Computing IV, Springer Nature Switzerland AG, Springer, Cham, 2020, pp. 721-733.

- [78] R. Holoshchuk, V. Pasichnyk, N. Kunanets, N. Veretennikova, Information Modeling of Dual Education in the Field of IT, volume 1080 of Advances in Intelligent Systems and Computing IV, Springer Nature Switzerland AG, Springer, Cham, 2020, pp. 637-646.
- [79] N. Antonyuk, M. Medykovskyy, L. Chyrun, M. Dverii, O. Oborska, M. Krylyshyn, A. Vysotsky, N. Tsiura, O. Naum, Online Tourism System Development for Searching and Planning Trips with User's Requirements, volume 1080 of Advances in Intelligent Systems and Computing IV, Springer Nature Switzerland AG, 2020, pp. 831-863.
- [80] O. Veres, B. Rusyn, A. Sachenko, I. Rishnyak, Choosing the method of finding similar images in the resverse seach system, volume 2136 of CEUR Workshop Proceedings, 2018, pp. 99-107.
- [81] Y. Varetskyy, B. Rusyn, A. Molga, A. Ignatovych, A new method of fingerprint key protection of grid credential, volume 84 of Advances in Intelligent and Soft Computing, 2010, pp. 99-103.
- [82] L. Chyrun, A. Gozhyj, I. Yevseyeva, D. Dosyn, V. Tyhonov, M. Zakharchuk, Web Content Monitoring System Development, volume 2362 of CEUR Workshop Proceedings, 2019, 126-142.
- [83] A. Gozhyj, L. Chyrun, A. Kowalska-Styczen, O. Lozynska, Uniform Method of Operative Content Management in Web Systems, volume Vol-2136 of CEUR Workshop Proceedings, 2018, pp. 62-77.
- [84] L. Chyrun, Y. Burov, B. Rusyn, L. Pohreliuk, O. Oleshek, A. Gozhyj, I. Bobyk, Web Resource Changes Monitoring System Development, volume Vol-2386 of CEUR Workshop Proceedings, 2019, pp. 255-273.
- [85] O. Lozynska, V. Savchuk, V. Pasichnyk, Individual Sign Translator Component of Tourist Information System, volume 1080 of Advances in Intelligent Systems and Computing IV, Springer Nature Switzerland AG, Springer, Cham, 2020, pp. 593-601.
- [86] L. Chyrun, A. Kowalska-Styczen, Y. Burov, A. Berko, A. Vasevych, I. Pelekh, Y. Ryshkovets, Heterogeneous Data with Agreed Content Aggregation System Development, volume Vol-2386 of CEUR Workshop Proceedings, 2019, pp. 35-54.
- [87] B. Rusyn, L. Pohreliuk, A. Rzheuskyi, R. Kubik, Y. Ryshkovets, L. Chyrun, S. Chyrun, A. Vysotskyi, V. B. Fernandes, The Mobile Application Development Based on Online Music Library for Socializing in the World of Bard Songs and Scouts' Bonfires, volume 1080 of Advances in Intelligent Systems and Computing IV, Springer, 2020, pp. 734-756.
- [88] Y. Kis, L. Chyrun, T. Tsymbaliak, L. Chyrun, Development of System for Managers Relationship Management with Customers, volume 1020 of Lecture Notes in Computational Intelligence and Decision Making, 2020, pp. 405-421.
- [89] L. Chyrun, L. Chyrun, Y. Kis, L. Rybak, Automated Information System for Connection to the Access Point with Encryption WPA2 Enterprise, volume 1020 of Lecture Notes in Computational Intelligence and Decision Making, 2020, pp. 389-404.
- [90] N. Chukhray, N. Shakhovska, O. Mrykhina, M. Bublyk, L. Lisovska, Methodical Approach to Assessing the Readiness Level of Technologies for the Transfer, volume 1080 of Advances in Intelligent Systems and Computing IV, Springer Nature Switzerland AG, 2020, pp. 259-282.
- [91] O. Kuzmin, M. Bublyk, Economic evaluation and government regulation of technogenic (manmade) damage in the national economy, in: Proceedings of International Conference on Computer sciences and information technologies, CSIT, 2016, pp. 37-39.
- [92] N. Chukhray, N. Shakhovska, O. Mrykhina, M. Bublyk, L. Lisovska, Consumer aspects in assessing the suitability of technologies for the transfer, in: Proceedings of International Conference on Computer sciences and information technologies, CSIT, 2019, pp. 142-147.
- [93] M. Bublyk, O. Rybytska, A. Karpiak, Y. Matseliukh, Structuring the fuzzy knowledge base of the IT industry impact factors, in: Proceedings of International Conference on Computer sciences and information technologies, CSIT, 2018.
- [94] M.I. Bublyk, O. M. Rybytska, The model of fuzzy expert system for establishing the pollution impact on the mortality rate in Ukraine, in: Proceedings of International Conference on Computer sciences and information technologies, CSIT, 1, 2017, pp. 253-256.
- [95] T. Basyuk, The Popularization Problem of Websites and Analysis of Competitors, volume 689 of Advances in Intelligent Systems and Computing, Springer, Cham, 2018, pp. 54-65.

- [96] T. Basyuk, Popularization of website and without anchor promotion, in: Proceedings of International Scientific and Technical Conference on Computer science and information technologies, CSIT, 2016, pp. 193-195.
- [97] T. Basyuk, Innerlinking website pages and weight of links, in: Proceedings of International Scientific and Technical Conference on Computer science and information technologies, 2017, pp. 12-15.
- [98] E. Vasilevskis, I. Dubyak, T. Basyuk, V. Pasichnyk, A. Rzheuskyi, Mobile application for preliminary diagnosis of diseases, volume 2255 of CEUR Workshop Proceedings, 2018, 275-286.
- [99] S.S. Shcherbak, Interoperability web application models based on microformats, in: CriMiCo, 21 International Crimean Conference: Microwave and Telecommunication Technology, 2011, pp. 57-58.
- [100] I. Galushka, S. Shcherbak, Devising a mathematical model for pattern-based enterprise data integration, volume 2(9) of Eastern-European Journal of Enterprise Technologies, 2015, pp. 59-64.
- [101] I. Oksanych, I. Shevchenko, I. Shcherbak, S. Shcherbak, Development of specialized services for predicting the business activity indicators based on micro-service architecture, volume 2(2-86) of Eastern-European Journal of Enterprise Technologies, 2017, pp. 50-55.
- [102] L. Chyrun, I. Turok, I. Dyyak, Information Model of the Tendering System for Large Projects, volume Vol-2604 of CEUR workshop proceedings, 2020, pp. 1224-1236.
- [103] A. Stefanchuk, O. Lozynska, T. Basyuk, O. Oborska, A. Vysotskyi, K. Mykich, I. Zavuschak Intelligent System of Visualization and Creation of Choreographic Setting, volume Vol-2604 of CEUR workshop proceedings, 2020, pp. 1196-1223.
- [104] O. Veres, P. Ilchuk, O. Kots, Application of Data Mining to Exchange Rate Influence Identification, volume Vol-2604 of CEUR workshop proceedings, 2020, pp. 1117-1126.
- [105] A. Vysotsky, V. Lytvyn, V. Vysotska, D. Dosyn, I. Lyudkevych, N. Antonyuk, O. Naum, A. Vysotskyi, L. Chyrun, O. Slyusarchuk, Online Tourism System for Proposals Formation to User Based on Data Integration from Various Sources, in: Proceedings of the International Conference on Computer Sciences and Information Technologies, CSIT, 2019, pp. 92-97.
- [106] V. Andrunyk, A. Berko, B. Rusyn, L. Pohreliuk, S. Chyrun, B. Dokhniak, I. Karpov, M. Krylyshyn, Information System of Photostock Web Galleries Based on Machine Learning Technology, volume Vol-2604 of CEUR workshop proceedings, 2020, pp. 1032-1059.
- [107] V. Andrunyk, A. Vasevych, L. Chyrun, N. Chernovol, N. Antonyuk, A. Gozhyj, V. Gozhyj, I. Kalinina, M. Korobchynskyi, Development of Information System for Aggregation and Ranking of News Taking into Account the User Needs, volume Vol-2604 of CEUR workshop proceedings, 2020, pp. 1127-1171.
- [108] O. Garasym, L. Chyrun, N. Chernovol, A. Gozhyj, V. Gozhyj, I. Kalinina, B. Rusyn, L. Pohreliuk, M. Korobchynskyi, Network Security Analysis Based on Consolidated Threat Resources, volume Vol-2604 of CEUR workshop proceedings, 2020, pp. 1004-1018.
- [109] V. Lytvyn, V. Vysotska, Y. Burov, A. Demchuk, Architectural ontology designed for intellectual analysis of e-tourism resources, in: Proceedings of the International Conference on Computer Sciences and Information Technologies, CSIT, 2018, pp. 335-338.
- [110] V. Lytvyn, V. Vysotska, V. Shatskykh, I. Kohut, O. Petruchenko, L. Dzyubyk, V. Bobrivetc, V. Panasyuk, S. Sachenko, M. Komar, Design of a recommendation system based on Collaborative Filtering and machine learning considering personal needs of the user, volume 4(2-100) of Eastern-European Journal of Enterprise Technologies, 2019, pp. 6-28.
- [111] Y. Tverdokhlib, V. Andrunyk, L. Chyrun, L. Chyrun, N. Antonyuk, I. Dyyak, O. Naum, D. Uhryn, V. Basto-Fernandes, Analysis and Estimation of Popular Places in Online Tourism Based on Machine Learning Technology, volume Vol-2631 of CEUR Workshop Proceedings, 2020, pp. 457-470.
- [112] V. Lytvyn, A. Gozhyj, I. Kalinina, V. Vysotska, V. Shatskykh, L. Chyrun, Y. Borzov, An intelligent system of the content relevance at the example of films according to user needs, volume Vol-2516 of CEUR Workshop Proceedings, 2019, pp. 1-23.
- [113] N. Antonyuk, A. Vysotsky, V. Vysotska, V. Lytvyn, Y. Burov, A. Demchuk, I. Lyudkevych, L. Chyrun, S. Chyrun, I. Bobyk, Consolidated Information Web Resource for Online Tourism Based on Data Integration and Geolocation, in: Proceedings of the International Conference on Computer Sciences and Information Technologies, CSIT, 2019, pp. 15-20.

- [114] V. Lytvyn, V. Vysotska, M. Osypov, O. Slyusarchuk, Y. Slyusarchuk, Development of intellectual system for data de-duplication and distribution in cloud storage, volume 16(2) of Webology, 2019, pp. 1-42.
- [115] P. Kravets, V. Lytvyn, V. Vysotska, Y. Burov, Promoting training of multi-agent systems, volume Vol-2608 of CEUR Workshop Proceedings, 2020, pp. 364-378.
- [116] P. Kravets, V. Lytvyn, V. Vysotska, Y. Ryshkovets, S. Vyshemyrska, S. Smailova, Dynamic Coordination of Strategies for Multi-agent Systems, volume 1246 of Advances in Intelligent Systems and Computing, Lecture Notes in Computational Intelligence and Decision Making, 2020, pp. 653-670.
- [117] V. Vysotska, A. Berko, V. Lytvyn, P. Kravets, L. Dzyubyk, Y. Bardachov, S. Vyshemyrska, Information Resource Management Technology Based on Fuzzy Logic, volume 1246 of Advances in Intelligent Systems and Computing, Lecture Notes in Computational Intelligence and Decision Making, 2020, pp. 164-182.
- [118] D. Uhryn, O. Naum, N. Antonyuk, I. Dyyak, L. Chyrun, A. Demchuk, V. Vysotska, Z. Rybchak, T. Batiuk, Tourist Itineraries Plan Design Based on the Behavior of Bee Colonies, volume Vol-2631 of CEUR Workshop Proceedings, 2020, pp. 516-539.
- [119] A. Gozhyj, I. Kalinina, V. Vysotska, S. Sachenko, R. Kovalchuk, Qualitative and Quantitative Characteristics Analysis for Information Security Risk Assessment in E-Commerce Systems, volume Vol-2762 of CEUR Workshop Proceedings, 2020, pp. 177-190.
- [120] V. Vysotska, A. Berko, M. Bublyk, L. Chyrun, A. Vysotsky, K. Doroshkevych, Methods and tools for web resources processing in e-commercial content systems, in: Proceedings of IEEE 15th International Scientific and Technical Conference on Computer Sciences and Information Technologies, CSIT, 2020, 1, pp. 114-118.
- [121] B. Clifton. Advanced web metrics with Google Analytics. John Wiley & Sons, 2012.
- [122] B. Clifton, Google analytics. Podrobný průvodce webovými statistikami, 1, 2009.
- [123] R. Kashyap, M. Fatehkia, R. A. Tamime, I. Weber, Monitoring global digital gender inequality using the online populations of Facebook and Google, volume 43 of Demographic Research, 2020, pp. 779-816.
- [124] H. Davis, Google advertising tools: Cashing in with AdSense, AdWords, and the Google APIs. O'Reilly Media, Inc., 2006.
- [125] B. Geddes, Advanced Google AdWords. John Wiley & Sons, 2014.
- [126] A. Gozhyj, I. Kalinina, V. Gozhyj, V. Vysotska, Web service interaction modeling with colored petri nets, in: Proceedings of International Conference on Intelligent Data Acquisition and Advanced Computing Systems: Technology and Applications, IDAACS, 1, 2019, pp. 319-323.
- [127] P. Bidyuk, A. Gozhyj, I. Kalinina, V. Vysotska, Methods for Forecasting Nonlinear Nonstationary Processes in Machine Learning, volume 1158 of Communications in Computer and Information Science, Springer, Cham, 2020, pp. 470-485.
- [128] V. Lytvynenko, N. Savina, M. Pyrtko, M. Voronenko, R. Baranenko, I. Lopushynskyi, Development, validation and testing of the Bayesian network to evaluate the national law enforcement agencies' work, in: Proceedings of 9nd International Conference on Advanced Computer Information Technologies, ACIT, 2019, pp. 252-256.
- [129] V. Lytvynenko, N. Savina, J. Krejci, M. Voronenko, M. Yakobchuk, O. Kryvoruchko. Bayesian Networks' Development Based on Noisy-MAX Nodes for Modeling Investment Processes in Transport, volume Vol-2386 of CEUR Workshop Proceedings, 2019, pp. 1-10.
- [130] V. Lytvynenko, I. Lurie, M. Voronenko, N. Savina, J. Krejci, A. Fefelov, I. Lopushynskyi, P. Vorona, The use of Bayesian methods in the task of localizing the narcotic substances distribution, in: Proceedings of the IEEE 14th International Scientific and Technical Conference on Computer Sciences and Information Technologies, CSIT, 2019, pp.60-63.
- [131] V. Lytvynenko, N. Savina, M. Voronenko, N. Doroschuk, S. Smailova, O. Boskin, T. Kravchenko, Development, Validation and Testing of the Bayesian Network of Educational Institutions Financing, in: Proceedings of International Conference on The crossing point of Intelligent Data Acquisition & Advanced Computing Systems and East & West Scientists, IDAACS, 2019, pp. 412-418.

- [132] R. Yurynets, Z. Yurynets, I. Myshchyshyn, N. Zhyhaylo, A. Pekhnyk, Optimal Strategy for the Development of Insurance Business Structures in a Competitive Environment, volume Vol-2631 of CEUR Workshop Proceedings, 2020, pp. 79-94.
- [133] R. Yurynets, Z. Yurynets, M. Kokhan, Econometric Analysis of the Impact of Expert Assessments on the Business Activity in the Context of Investment and Innovation Development, volume Vol-2604 of CEUR workshop proceedings, 2020, pp. 680-694.
- [134] A. Vasyliuk, T. Basyuk, V. Lytvyn, Specialized Interactive Methods for Using Data on Radar Application Models, volume Vol-2631 of CEUR Workshop Proceedings, 2020, pp. 1-11.
- [135] V. Lytvynenko, N. Savina, M. Voronenko, A. Pashnina, R. Baranenko, N. Krugla, I. Lopushynskyi, Development of the Dynamic Bayesian Network to Evaluate the National Law Enforcement Agencies' Work, in: The crossing point of Intelligent Data Acquisition & Advanced Computing Systems and East & West Scientists, IDAACS, 2019, pp. 418-424.
- [136] V. Lytvyn, I. Peleshchak, R. Peleshchak, V. Vysotska, Information Encryption Based on the Synthesis of a Neural Network and AES Algorithm, in: Proceedings of 3rd International Conference on Advanced Information and Communications Technologies, AICT, 2019, pp. 447-450.