Bi-objective Circular-Hole Based Topology Optimization Problem in Additive Manufacturing

Georgiy Yaskov^{*a,b*}, Andrey Chugay^{*a,c*}, Tatiyana Romanova^{*a,d*} and Sergey Shekhovtsov^{*c,d*}

Abstract

The paper deals with the circle packing problem which arises in topology optimization for additive manufacturing. The problem consists in packing a number of circles of radii within a particular range imposed by technical limitations, the packing factor being maximized. A biobjective formulation for the problem compromising the packing factor and the maximum mechanical stress of parts is suggested. The ε -constraint method is applied to search for a trade-off solution of the problem. A new packing approach based on a modified Apollonian circle packing and nonlinear optimization is developed. Numerical examples and graphical illustration of results are given.

Keywords 1

Additive manufacturing, topology optimization, mechanical stress, bi-objective optimization, ϵ -constraint method, packing, circle, polygon, Apollonian circle packing, nonlinear optimization

1. Introduction

One of the most important topics of modern mechanical engineering is reducing weight while maintaining specific characteristics of structures designed. Such problems with conflicting criteria are related to decision making in a formidable manufacturing process. A key objective of the problems is finding optimal geometric shape and topology of the designed product ensuring minimum weight at specified strength. To this end, topology optimization methods [1] are used to find the best design parameters satisfying the technological and strength constraints and thus providing the objective function extremum. When optimizing topology of a structure, the stress level in a particular part of the structure can be used as an indicator of ineffective material usage. Ideally, the stress level in the structure should be uniform, close to the limiting, but safe value [2].

Applying topology optimization methods in mechanical engineering is a newish development in the design procedure. The methods received the greatest impetus in their development when it became possible to use additive technologies in the manufacturing process [3] instead of classical subtractive methods. Additive technologies enable to expand the range of designs for the same product.

In the last two decades, topology optimization became an active field for scientific research. This led to the use of a multidisciplinary approach in the search for solutions to the problems, which use the methods of solid mechanics, thermodynamics, biology simultaneously [4].

Paper [2] reviews modern topology optimization methods.

ORCID: 0000-0002-1476-1818 (G. Yaskov); 0000-0002-4079-5632 (A. Chugay); 0000-0002-8618-4917 (T. Romanova) ; 0000-0003-2381-7999 (S. Shekhovtsov) © 2020 Copyright for this paper by its authors.



Use permitted under Creative Commons License Attribution 4.0 International (CC BY 4.0).

^a Institute for Mechanical Engineering Problems of the National Academy of Sciences of Ukraine, 2/10 Pozharskogo st., Kharkiv 61046, Ukraine

^b Kharkiv Aviation Institute, National Aerospace University, 17 Chkalov st., Kharkiv 61070, Ukraine

^c National University of Internal Affairs, L. Landau av., 27, Kharkiv, 61080, Ukraine

^d Kharkiv National University of Radioelectronics, 14 Nauky ave., Kharkiv 61166, Ukraine

CMIS-2021: The Fourth International Workshop on Computer Modeling and Intelligent Systems, April 27, 2021, Zaporizhzhia, Ukraine EMAIL: yaskov@ukr.net (G. Yaskov); chugay.andrey80@gmail.com (A. Chugay); tarom27@yahoo.com (T. Romanova) ; tarom7@yahoo.com (S. Shekhovtsov)

CEUR Workshop Proceedings (CEUR-WS.org)

Currently, the following main methods of topology optimization can be distinguished: SIMP (solid isotropic material with penalization), ESO (evolutionary structural optimization), Level-Set (level setting method) and their various combinations. One of the most effective applications of these methods is in optimizing the topology of continuous structures, i.e. finding the best placement location and geometry for holes (cavities) within the modeling area.

Circle packing problems (CPP) have a wide range of industrial and engineering applications, for example, facility layout design, cutting stock problems in the glass, metal, paper, textile and wood industries etc.

As a rule, practical optimization problems have several conflicting objectives. Such problems are called multi-objective. Optimization methods for multi-objective optimization problems and its applications are reviewed in [5, 6].

In this paper we first propose a bi-objective formulation for circular-hole based topology optimization which takes into account both the packing factor and the maximum mechanical stress of parts. A new approach for packing circles based on a modified finite Apollonian circle packing (ACP) and optimized homothetic transformations of circles is suggested. Both techniques allow to advantageously arrange circles within polygonal parts minimizing material expenses. The ε -constraint method [7] is applied to find out a trade-off circular arrangement.

In accordance with ACP (see, for example [8]), starting from three mutually tangent circles, next circles are added to be tangent to the three circles forming four mutually tangent circles (or tangent to the frontier of the container). We modify ACP for taking into account the upper bound of circle radii and the minimal allowed distance between the circles. Some circles are allowed to be moved within the container and located to positions which give a possibility to enlarge radii of next circles being packed.

The main contributions of the paper are as follows:

- A bi-objective model of non-standard circular packing problem considering both the maximum packing factor and mechanical stress of parts for a topology optimization
- A new approach for constructing starting points based on ACP
- New benchmark instances for packing circles with variable radii.

2. Related papers

The number of papers concerning CPP goes up and up each year. Paper [9] reviews selected works dealing with packing methods and applications for CPP. We make mention of some recent papers [10, 11, 12]. A powerful tool of solving CPP with unequal circles is treating additional variable metric characteristics of circles and/or containers (see, for example, [11, 12, 13, 14]). The best results for a set of benchmark CPP instances are continuously updated in the well known website [15].

Paper [16] proposes a circular packing model and a fast heuristic algorithm to optimize part geometries subject to the DMLS constraints. A feature of the model is that radii of circles are preassigned.

In [9] a model and a numerical solution approach to packing egg-shaped objects with arbitrary size and orientation into optimized convex containers is presented. The area of the container is minimized The solution strategy is based on the analysis of embedded Lagrange multipliers and nonlinear optimization. Within the universal model, circles and ellipses are considered to be special cases of egg.

The ε -constraint method introduced in [7] is often used for solving multi-objective optimization problems. The method optimizes only one objective while the other objectives are imposed by limits. In [5] the Pareto optimality of solutions obtained by the ε -constraint method is investigated.

A bi-objective function for packing in a spacecraft module is proposed in [17]. The dimensions of the module are minimized and other criteria such as desired adjacency between items and packing costs are also taken into account. Paper [18] uses a genetic algorithm for bi-objective topology optimization: minimization mass and maximization effective flexural and torsional rigidities. Methods for analysis of stress state in parts with different geometries are discussed in [16, 19]. Effective methods of nonsmooth optimization for allocation problems are considered in [20].

3. Problem statement

Let P_0 be a polygon given by its vertices $v_{0i} = (x_{0i}, y_{0i}), i \in I_0 = \{1, 2, ..., s_0\}$. We define a disconnected polygonal domain of the form

$$P = \bigcup_{l \in I_p} P_l \text{ , } P_l \subset P_0 \text{ , } l \in I_p \text{ , } P_l \text{ I } P_j = \emptyset \text{ , } l < j \in I_p = \{1, 2, ..., n_P\} \text{ , }$$

where

$$P_l = \{(x, y) \in \mathbf{R}^2 : \varphi_{ml}(x, y) \ge 0, m = 1, 2, ..., M_l\}$$

are convex polygons given by vertices $v_{li} = (x_{li}, y_{li}), \quad i \in I_l = \{1, 2, ..., s_l\};$ $\varphi_{ml}(x, y) = a_{ml}x + b_{ml}y + c_{ml} = 0, \ l \in I_p$, are normal equations of the edges of P_l , $l \in I_p$. Let us also define a collection of circles

$$C_q = C_q(v_q, r_q) = \{(x, y) \in \mathbf{R}^2 : (x - x_q)^2 + (y - y_q)^2 \le r_q^2\}$$

of variable radii r_q and translation vectors $v_q = (x_q, y_q)$ for $q \in I_N = \{1, 2, ..., N\}$, $0 < r^- \le r_q \le r^+ \le r^{++}$, r^- , r^+ are given lower and upper allowed values for r_q , r^{++} is the maximal possible radius of the circle which can be inscribed into P_l , $l \in I_p$.

Conditions of packing the circles $C_q(v_q, r_q)$, $q \in I_N$, into the domain P are determined as follows.

• Containment the circle $C_q(v_q, r_q)$ into the domain P

$$C_q(v_q, r_q) \subset P \Leftrightarrow \operatorname{int} C_q(v_q, r_q) \operatorname{I} P^* = \emptyset, \ q \in I_N,$$
(1)

where $P^* = \breve{y}^2 \setminus \operatorname{int} P$

• Minimal allowed distance between the circles $C_q(v_q, r_q)$ and $C_g(v_g, r_g)$

$$\operatorname{dist}(C_q(v_q, r_q), C_g(v_g, r_g)) \ge \rho, \ (q, g) \in \Theta_l, \ l \in I_p, \rho > 0$$

$$(2)$$

where

$$dist(C_q(v_q, r_q), C_g(v_g, r_g)) = \min_{a \in C_q(v_q, r_q), b \in C_g(v_g, r_g)} \rho(a, b),$$

 $\rho(a,b)$ is Euclidean distance between points $a, b \in \mathbf{R}^2$,

$$\Theta_l = \{(q,g): C_q(v_q, r_q) \subset P_l, \ C_g(v_g, r_g) \subset P_l, \ q < g\}$$

A problem of bi-objective circle topology optimization into the polygonal domain is formulated as follows.

Pack circles $C_q(v_q, r_q)$, $q \in I_N$, into the domain P providing containment λ_l circles into the polygon P_l , $l \in I_p$, $\sum_{l \in I_p} \lambda_l = n \le N$ and the distance constraints (2) and maximizing the packing factor while minimizing the maximum mechanical stress.

The packing conditions (1), (2) are analytically described using the phi-function technique [21], which makes it possible presenting a mathematical model as the following bi-objective problem:

$$\max{\kappa(\omega), -\sigma(\omega)}$$
subject to $\omega \in W$, (3)

where $\omega = (v, r)$ is a vector of variables; $v = (v_1, v_2, ..., v_n)$ is a vector of variable packing parameters; $r = (r_1, r_2, ..., r_n)$ is a vector of variable radii of circles; function

$$\kappa(\omega) = \pi \sum_{q \in I_n} r_q^2 \tag{4}$$

is the total sum of the circle areas; $\sigma(\omega)$ is an implicit function which defines the maximum mechanical stress depending on the vector v of center coordinates of circles and the vector r of radii of circles;

$$W = \{ \omega \in \mathbf{R}^{3n} \colon \Phi_{qg}(v_q, v_g, r_q, r_g) - \rho \ge 0, (q, g) \in \Theta_l, \ l \in I_p, \Phi_q(v_q, r_q) \ge 0, q \in I_n,$$
(5)
$$r_q - r_q^- \ge 0, \ q \in I_n, \ -r_q + r_q^+ \ge 0, \ q \in I_n \}$$

is a feasible region;

$$\Phi_{qg}(v_q, v_g, r_q, r_g) = (x_q - x_g)^2 + (y_q - y_g)^2 - (r_q + r_g + \rho)^2$$

is an adjusted phi-function of the circles C_q and C_g , $(q,g) \in \Theta_l$;

$$\Phi_q(v_q, r_q) = \max_{l \in I_p} \{\min_{m=1, 2, \dots, M_l} \{\varphi_{ml}(v_q) - r_q\}\}$$

is a phi-function of the circle C_q , $q \in I_n$, and the set $P^* = \mathbf{R}^2 \setminus \operatorname{int} P$.

The inequality $\Phi_{qg}(v_q, v_g, r_q, r_g) \ge 0$ ensures the condition (2) for packing the circles C_q and C_g , $(q,g) \in \Theta_l$, on the minimal allowed distance ρ and the inequality $\Phi_q(v_q, r_q) \ge 0$ provides the condition (1) for packing the circle C_q into the polygon P.

We note that $\kappa(\omega)$ and $-\sigma(\omega)$ are compromising objectives. Therefore, our aim is to find a tradeoff solution of the bi-objective problem (3)-(5).

4. Solution approach

We use the multistart strategy [22] for solving the circular problem (3)-(5).

4.1. Solution strategy

On the assumption that an accepted value of the maximum mechanical stress is tolerable we solve the problem by means of the ε -constraint method [7] which reduces the problem (3)-(5) to a singleobjective one

$$\max \kappa(\omega)$$
(6)
subject to $\omega \in W'$
$$U' = \{\omega \in W \mid -\sigma(\omega) + \varepsilon \ge 0\}.$$

The main objective is maximizing sum of squares of circles to be packed. Continual review of mechanical stress is a formidable problem. Of importance is the threshold value ϵ of mechanical stress.

Let us temporarily relax the inequality

W

$$-\sigma(\omega) + \varepsilon \ge 0 \tag{7}$$

Then we can evaluate a posteriori the maximum mechanical stress for the obtained topology of the domain $P_0 \setminus \operatorname{int} \bigcup_{i=1}^n C_i(\omega^*)$ and verify the condition (7) with respect to the local maximum point ω^* . If the condition (7) holds true, i.e. $-\sigma(\omega^*) + \varepsilon \ge 0$, then a feasible point of the problem (6)-(7) is found, otherwise we calculate another local maximum point ω^{**} and repeat the procedure until (7) will be met.

We decompose the problem (6)-(7) into l subproblems separately for each polygon P_l , $l \in I_p$. Our multistart strategy involves the following main stages.

Stage 1. Define a lower bound λ_l^- of the number λ_l of circles which can be packed into the appropriate polygon P_l , $l \in I_p$ with the maximum packing factor, using Algorithm 1 based on packing equal circles [14]. Form a point u_l^* .

Stage 2. Generate feasible points for the problem (6) starting from the point u_l^* by use of Algorithm 2 based on ACP (Apollonian Circle Packing) [8]. Form a point w_l^* .

Stage 3. Search for a local maximum point of the problem (6)-(7) starting from the point $\omega^0 = (w_1^*, w_2^*, ..., w_{n_n}^*)$ using IPOPT [23].

Stage 4. Choose the best local maximum point satisfying the inequality (7) found at Stage 3.

4.2. Solution algorithm

Let us consider our solution strategy in details.

4.2.1. Algorithm 1. Searching for a lower bound of the number of circles

Packing results depend heavily on the number of circles packed and starting points. We make use the idea of ACP. According to ACP circles are packed repeatedly touching three other circles [8]. To start ACP we first construct an initial configuration of tangent circles. To this end we realize a preliminary packing of equal circles with radius r^+ (if possible). The problem is known as IIPP (Identical Item Packing Problem) [24] The circle layout algorithm is based on the models described in [14].

We consider packing circles into the polygon P_l , $l \in I_p$. Let $n_{l-1} = \sum_{j=1}^{l-1} \lambda_j$ be packed into the polygons P_j , j = 1, 2, ..., l-1. Now we pack the circle C_q , $q = n_1 + 1$. By condition, r_q is bounded above by r^+ , that can be, in general, less than the maximal possible radius r_l^+ , $l \in I_p$, the circle $C_q(v_q, r_l^+)$ being inscribed into P_l . In this case the center v_q of the circle $C_q(v_q, r^+)$ is free to move within a polygonal set $\hat{P}_l \subset P_l$ (Figure 1) ensuring feasible locations of $C_q(v_q, r^+)$ in P_l .

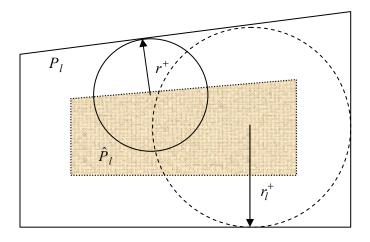


Figure 1: Packing the first circle into P_l

A random position of the circle center is chosen and then a step-by-step procedure of sequential addition of next circles according to the algorithm [14, 25] is carried out. If a circle with radius r^+ cannot be packed into P_l , we go to Stage 2 (ACP) starting from the circle with the maximal possible radius r_l^* , $l \in I_p$. If there are several possible locations for the circle, we choose a location for which the circle is tangent to the maximal number of the polygon edges.

To this end we solve consequently the problems.

$$\max r_{q+k}, \ k = 0, 1, 2, \dots, k_l^*$$
(8)

subject to
$$u_l^{(k)} \in W_l^{(k)}$$

where $u_l^{(k)} = (x_q, y_q, r_q) \in W_l^{(k)} \subset \mathbf{R}^3$ if k = 0 and $u_l^{(k)} = (x_q, y_q, ..., x_{q+k}, y_{q+k}, r_{q+k}) \in W_l^{(k)} \subset \mathbf{R}^{2k+3}$ for $k = 1, 2, ..., k_l^*$;

$$W_{l}^{(k)} = \{ u_{l}^{(k)} \in \mathbf{R}^{2k+3} : \psi_{ml}(x_{q}, y_{q}) - r_{q} \ge 0, \ m = 1, 2, ..., M_{l}, \ l \in I_{p},$$

$$\left(x_{q+j-1} - x_{q+t-1} \right)^{2} + \left(y_{q+j-1} - y_{q+t-1} \right)^{2} - \left(2r^{+} + \rho \right)^{2} \ge 0,$$

$$j, t = 1, 2, ..., k, \ j < t, \quad k \in \{2, ..., k^{*}\},$$

$$\left(x_{q+j-1} - x_{q+k} \right)^{2} + \left(y_{q+j-1} - y_{q+k} \right)^{2} - \left(r_{q}^{+} + r_{q+k} + d \right)^{2} \ge 0,$$

$$j = 1, 2, ..., k, \ k \in \{1, .2, ..., k_{l}^{*}\} \}.$$
(9)

A local maximum of the problem (8)-(9) is calculated. If $r_{q+k}^* = r^+$, then we continue to solve problem (8)-(9) for the next k, considering $u_l^{(k)*} = (x_q^*, y_q^*, ..., x_{q+k-1}^*, y_{q+k-1}^*, x_{q+k}, y_{q+k}, 0)$ where x_{q+k}, y_{q+k} are randomly chosen $(u_l^{(k)*} \in W_l^{(k)})$ as a starting point. If $r_{q+k}^* < r^+$, we stop the iterative process. The point

$$u_{l}^{*} = (v_{l}^{*}, r_{l}^{*}) = (x_{q}^{*}, y_{q}^{*}, \dots, x_{q+k-1}^{*}, y_{q+k-1}^{*}, x_{q+k}^{*}, y_{q+k}^{*}, r_{1}^{+}, r_{1}^{+}, r_{q+k_{l}^{*}}^{+})$$

is the algorithm output. Then $k = k_l^*$, the circle $C_{q+k_l^*}$ touches at least three circles (or edges of P_l) and can be considered as a first circle packed according to ACP (Figure 2).

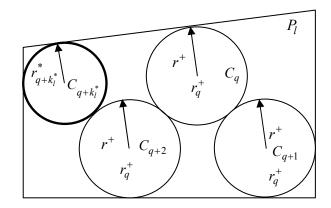


Figure 2: Construction of a starting circle configuration for ACP

4.2.2. Algorithm 2. Generating starting feasible points

If r_{q+k}^* is a strict local maximum of the problem (6)-(7), then the circles C_q , $C_{q+1},...,C_{q+k_l^*}$ are rigidly fixed forming a "jammed" packing [26]. We pack next circles $C_{q+k_l^*+1}$, $C_{q+k_l^*+2},...,C_{q+\lambda_l-1}$ according to ACP until the current radius $r_{q+k_l^*+k_{ASP}+1}^*$ where k_{ASP} is the number of additional circles following ACP becomes less than r^- (Figure 3). A point

$$w_{l}^{*} = (x_{q}^{*}, y_{q}^{*}, ..., x_{q+\lambda_{l}-1}^{*}, y_{q+\lambda_{l}-1}^{*}, r_{q+42}^{+}, q_{442}^{+}, r_{q+k_{l}^{*}}^{*}, ..., r_{q+\lambda_{l}-1}^{*})$$

is obtained. The total number of circles packed into P_l is $\lambda_l = k_l^* + k_{ASP}$, the radii values being within $[r^-, r^+]$.

4.2.3. Local optimization

After having constructed the starting packing for each polygon P_l , $l \in I_p$, we have the total number $n = \sum_{l \in I_p} \lambda_l$ of circles to be packed into P.

We turn to problem (6)-(7), calculate a local maximum point and then construct a starting point $\omega^0 = (w_1^*, w_2^*, ..., w_{n_p}^*)$. To solve the nonlinear programming problem we make use of IPOPT solver [23] together with the decomposition strategy [15].

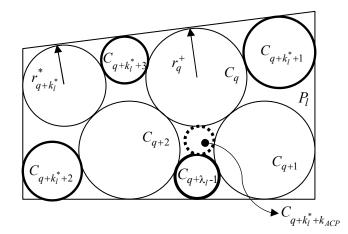


Figure 3: Circle arrangement according to ACP

Several local maximum points are computed and ordered in decreasing order of $\kappa(\omega)$ (see problem (6)-(7)) and then one can choose a point meeting (7). The first point in the ordering for which the inequality (7) holds true is a trade-off solution of the problem (3)-(5). If there is no a point satisfying the threshold value σ_a (see (7)), new local maximum points are computed or a compromise value $\sigma_a - \Delta \sigma$ is selected. Calculation of mechanical stress values is not considered in this paper. We refer to paper [10].

As computations show, local maximum points are close to or coincide with the starting points constructed according to ACP.

5. Computational results

We consider the benchmark geometry presented in [10] and provide new benchmark examples for packing circles with variable radii. The dependence of the number of circles packed and the packing density on the minimal allowed distance between circles is studied. All experiments were running on an Intel Core I5 750 computer. We use the Delphi programming language and the Windows 10 operation system. Software library IPOPT [23, 27] for nonlinear optimization problems exploiting first and second derivative (Hessians) information is utilized.

Example 1. P_0 is given by 11 vertices $v_{01} = (0,0)$, $v_{02} = (0,9)$, $v_{03} = (18,9)$, $v_{04} = (5,28)$, $v_{05} = (0,33)$, $v_{05} = (0,40)$, $v_{06} = (0,40)$, $v_{07} = (60,40)$, $v_{08} = (76,34)$, $v_{09} = (98,11)$, $v_{0,10} = (100,6)$,

 $v_{0,11} = (100,0)$. $P = \bigcup_{l \in I_p} P_l$, where $I_P = \{1,2,...,5\}$, vertices of P_l , $l \in I_p$, are $v_{11} = (22,31)$, $v_{12} = (35,27)$, $v_{13} = (6,8)$; $v_{21} = (40,25)$, $v_{22} = (54,9)$, $v_{23} = (12,7)$; $v_{31} = (44,30)$, $v_{32} = (68,12)$, $v_{33} = (59,8)$, $v_{34} = (42,28)$; $v_{41} = (42,36)$, $v_{42} = (63,36)$, $v_{43} = (89,30)$, $v_{34} = (73,13)$; $v_{51} = (74,37)$, $v_{52} = (95,37)$, $v_{53} = (91,31)$, $v_{54} = (74,35)$. The minimal allowed distance between circles is $\rho = 0$; $r^- = 0.5$; $r^+ = 5$;

The total number of circles packed into *P* is n = 91 ($\lambda_1 = 15, \lambda_2 = 23, \lambda_3 = 14, \lambda_4 = 31, \lambda_5 = 8$). Value of the objective in the starting point (ACP) is $\kappa(\omega^0) = 361.3287$ and one in the local maximum point is $\kappa^* = 362.0946$. Illustration of the circles packed is shown in Figure 4. This example is relevant to maximizing the packing factor and meaningless in relation to mechanical stress being infinite at $\rho = 0$.

Example 2. See Example 1. $\rho = 0.5$. The starting objective value is $\kappa(\omega^0) = 317.9666$ and the local maximum point is $\kappa^* = 319.3224$. Illustration is shown in Figure 5. n = 66 ($\lambda_1 = 11, \lambda_2 = 19, \lambda_3 = 10, \lambda_4 = 21, \lambda_5 = 5$).

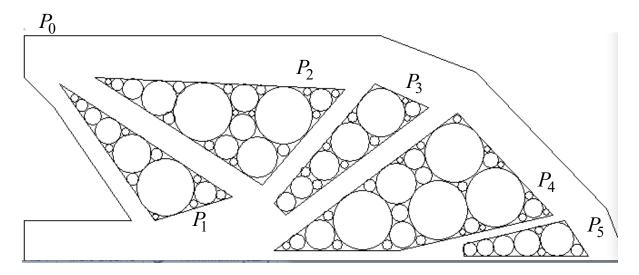


Figure 4: Circle arrangement according to Example 1

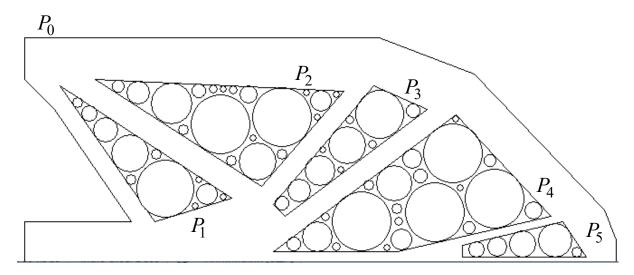


Figure 5: Circle arrangement according to Example 2

Example 3. See Example 1. $\rho = 0.75$. The starting objective value is $\kappa(\omega^0) = 301.0078$ and the local maximum point is $\kappa^* = 301.7119$. Illustration is shown in Figure 6. n = 50 ($\lambda_1 = 8$, $\lambda_2 = 12$, $\lambda_3 = 8$, $\lambda_4 = 17$, $\lambda_5 = 5$).

Example 4. See Example 1. $\rho = 1$. The starting objective value is $\kappa(\omega^0) = 288.9095$ and the local maximum point is $\kappa^* = 289.7335$. Illustration is shown in Figure 7. n = 47 ($\lambda_1 = 8$, $\lambda_2 = 12$, $\lambda_3 = 8$, $\lambda_4 = 14$, $\lambda_5 = 5$).

The runtime is within 30 seconds for all examples.

As computational results show, with an increase in the minimal allowed distance between circles, the contribution of large circles to the total circle area increases, since it is proportional to the squares of the circle radii. Obviously, this leads to a decrease in the number of circles with small radii and an increase in the radii of other circles.

In this regard, the choice of ρ is of importance. A compromise value is chosen: a too low value can lead to poor quality printing due to the technical features of the process, while a too large one causes additional material consumption. Furthermore, the secondary objective $\sigma(\omega)$ can be

influenced by varying the values of ρ , r^- and r^+ .

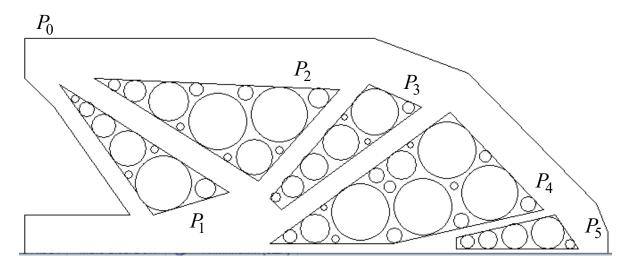


Figure 6: Circle arrangement according to Example 3

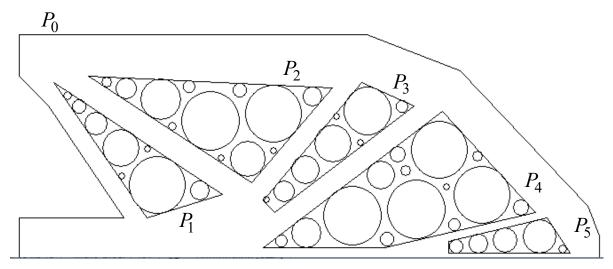


Figure 7: Circle arrangement according to Example 4

6. Conclusions

Topology optimization is a key point in additive manufacturing. Circular-hole based layout models help to cut down material expenses while meeting strength requirements.

We formulate non-standard packing problem of circles with variable metric characteristics. The proposed bi-objective model takes into account both the maximum packing factor and mechanical stress of parts. An efficient packing algorithm based on Apollonian circle packing, nonlinear programming and the ε -constraint method has been developed. The approach allows estimating the number of circular perforations needed and search for an approximate solution of the problem maximizing the packing factor and following a threshold value of mechanical stress.

Further research is directed to layout of circular perforations inside a 3D part considering balancing conditions [22, 28]. Therewith a more nuanced approach to multi-objective optimization should be constructed.

7. Acknowledgements

The investigation is partially supported by the "Program for the State Priority Scientific Research and Technological (Experimental) Development of the Department of Physical and Technical Problems of Energy of the National Academy of Sciences of Ukraine" (#6541230) and National Research Foundation of Ukraine (#02.2020/167).

8. References

- O. Sigmund, K. Maute, Struct topology optimization approaches, Structural and Multidisciplinary Optimization 48 (2013) 1031–1055. doi:10.1007/s00158-013-0978-6.
- [2] J. Liu, Y. Ma, A survey of manufacturing oriented topology optimization methods, Advances in Engineering Softwar 100 (2016) 161–175. doi:10.1016/j.advengsoft.2016.07.017.
- [3] A. Ramya, S. I. Vanapalli, 3D printing technologies in various applications, International Journal of Mechanical Engineering and Technology 7 (2016) 396–409. Available from: http://www.iaeme.com/ currentissue.asp?JType=IJMET&VType=7&IType=3.
- [4] J. D. Deaton, R. V. Grandhi, A survey of structural and multidisciplinary continuum topology optimization: post 2000, Structural and Multidisciplinary Optimization 49 (2014) 1–38. doi:10.1007/s00158-013-0956-z.
- [5] K. Miettinen, Nonlinear Multiobjective Optimization, Springer Science & Business Media, 2012.
- [6] N. Gunantara, Q. Ai, A review of multi-objective optimization: Methods and its applications, Cogent Engineering, 5:1 (2018). doi:10.1080/23311916.2018.1502242.
- [7] Y. Y. Haimes, L. S. Lasdon, D. A. Wismer, On a bicriterion formulation of the problems of integrated system identification and system optimization, IEEE Trans. Syst. Man. Cybern. 1 (1971) 296–297. doi:10.1109/TSMC.1971.4308298.
- [8] W. Chen, M. Jiao, C. Kessler, A. Malik, X. Zhang, Spatial Statistics of Apollonian Gaskets, Experimental Mathematics 28 (2019) 263270. doi:10.1080/10586458.2017.1385037.
- [9] F. J. Kampas, J. D. Pintér, I. Castillo, Packing ovals in optimized regular polygons, J Glob Optim 77 (2020) 175–196. doi:10.1007/s10898-019-00824-8.
- [10] S. P. Fekete, S. Morr, C. Scheffer, Split Packing: Algorithms for Packing Circles with Optimal Worst-Case Density, Discrete Comput Geom 61 (2019) 562–594. doi:10.1007/s00454-018-0020-2.
- [11] Y. Stoyan, G. Yaskov, T. Romanova, I. Litvinchev, S. Yakovlev, J. M. Velarde Cantú, Optimized packing multidimensional hyperspheres: a unified approach, Math Biosci Eng. 17 (2020) 6601–6630. doi:10.3934/mbe.2020344.
- [12] S. Yakovlev, O. Kartashov, K. Korobchynskyi, B. Skripka, Numerical Results of Variable Radii Method in the Unequal Circles Packing Problem, in: Proceedings of 2019 IEEE 15th International Conference on the Experience of Designing and Application of CAD Systems (CADSM), Polyana, Ukraine, 2019, pp. 1–4. doi:10.1109/CADSM.2019.8779288.

- [13] Y. Stoyan, G. Yaskov, Packing equal circles into a circle with circular prohibited areas, International Journal of Computer Mathematics 89 (2012) 1355–1369. doi:10.1080/00207160. 2012.685468.
- [14] S. Yakovlev, The Expanding Space Method in Sphere Packing Problem, in: S. Babichev, V. Lytvynenko, W. Wójcik, S. Vyshemyrskaya (Eds.), Lecture Notes in Computational Intelligence and Decision Making, ISDMCI 2020, Advances in Intelligent Systems and Computing, volume 1246, Springer, Cham, 2021, pp. 151–163. doi:10.1007/978-3-030-54215-3 10.
- [15] E. Specht, www.packomania.com, 2020. Available from: http://packomania.com.
- [16] I. Yanchevskyi, R. Lachmayer, I. Mozgova, R-B. Lippert, G. Yaskov, T. Romanova, I. Litvinchev, Circular packing for support-free structures, EAI Endorsed Transactions 7 (2020). doi:10.4108/eai.13-7-2018.164561.
- [17] R. A. Alaimo, Overlap Packing Optimization for Spacecraft Layout Design. M.S. thesis. The University of North Carolina, Charlotte, NC, 2018.
- [18] J Lim, C. You, I. Dayyani, Multi-objective topology optimization and structural analysis of periodic spaceframe structures, Materials & Design 190 (2020) 108552. doi:10.1016/ j.matdes.2020.108552.
- [19] T. Romanova, Y. Stoyan, A. Pankratov, I. Litvinchev, I. Yanchevsky, I. Mozgova, Optimal Packing in Additive Manufacturing, IFAC-PapersOnLine 52 (2019) 2758–2763. doi:10.1016/j.ifacol.2019.11.625.
- [20] E. M. Kiseleva, Y. E. Kadochnikova, Solving a Continuous Single-product Problem of Optimal Partitioning with Additional Conditions, Journal of Automation and Information Sciences 41 (2009) 48–63. doi: 10.1615/JAutomatInfScien.v41.i7.30.
- [21] N. Chernov, Y. Stoyan, T. Romanova, Mathematical model and efficient algorithms for object packing problem, Computational Geometry: Theory and Applications 43 (2014) 535–553. doi:10.1016/j.comgeo.2009.12.003.
- [22] P. I. Stetsyuk, T. E. Romanova, G. Scheithauer, On the global minimum in a balanced circular packing problem, Optim Lett 10 (2016) 1347–1360. doi:10.1007/s11590-015-0937-9.
- [23] A. Wächter, L. T. Biegler, On the implementation of a primal-dual interior point filter line search algorithm for large-scale nonlinear programming, Math. Program. 106 (2006) 25–57. doi:10.1007/s10107-004-0559-y.
- [24] G. Waescher, H. Haussner, An improved typology of cutting and packing problems. European Journal of Operational Research 183 (2007) 1109–1130. doi:10.1016/j.ejor.2005.12.047.
- [25] G. Yaskov, A. Chugay, Packing equal spheres by means of the block coordinate descent method, CMIS (2020) 156–168.
- [26] S. Torquato, A. Donev, F. H. Stillinger, Breakdown of elasticity theory for jammed hard-particle packings: conical nonlinear constitutive theory, International Journal of Solids and Structures 40 (2003) 7143–7153. doi:10.1016/S0020-7683(03)00359-7.
- [27] http://www.coin-or.org/download/source/Ipopt.
- [28] I. V. Grebennik, A. A. Kovalenko, T. E. Romanova, I. A. Urniaieva, S. B. Shekhovtsov, Combinatorial Configurations in Balance Layout Optimization Problems, Cybern Syst Anal 54 (2018) 221–231. doi:10.1007/s10559-018-0023-2.