# How do computed ontology mappings evolve?A case study for life science ontologies

Anika Gross<sup>1,2</sup>, Michael Hartung<sup>1,2</sup>, Andreas Thor<sup>1</sup>, and Erhard Rahm<sup>1,2</sup>

Department of Computer Science, University of Leipzig
Interdisciplinary Center for Bioinformatics, University of Leipzig {gross,hartung,thor,rahm}@informatik.uni-leipzig.de

Abstract. Mappings between related ontologies are increasingly used to support data integration and analysis tasks. Changes in the ontologies also require the adaptation of ontology mappings. So far the evolution of ontology mappings has received little attention albeit ontologies change continuously especially in the life sciences. We therefore analyze how mappings between popular life science ontologies evolve for different match algorithms. We also evaluate which semantic ontology changes primarily affect the mappings. Our results can be valuable for users working with ontology mappings, e.g., one can learn from past ontology/mapping changes and their correlation to estimate possible mapping changes if new ontology versions become available.

**Keywords:** mapping evolution, ontology matching, ontology evolution

## 1 Introduction

Ontologies are heavily used, e.g., to uniformly annotate and categorize objects. Different ontologies of the same domain often contain overlapping and related information. For instance, information about mammalian anatomy can be found in NCI Thesaurus [20] and Adult Mouse Anatomy [1]. Ontology mappings (ontology alignments) are used to express the semantic relationships between different but related ontologies, e.g., by linking equivalent concepts of two ontologies.

Mappings between related ontologies are useful in many ways, in particular for data integration and enhanced analysis. For instance, such mappings are needed to merge ontologies to create an integrated ontology such as the cross-species Uber anatomy ontology [30]. Furthermore, mappings can help finding objects with similar ontological properties as interesting targets for a comparative analysis. Ontology curators can further find missing ontology annotations and get recommendations for possible ontology enhancements based on mappings to other ontologies.

Ontologies underly continuous modifications so that new ontology versions are released periodically [14]. New versions typically incorporate enhanced knowledge, such as additional concepts, relationships, and attribute values. Existing information can also be revised or even deleted. Such ontology changes can invalidate previously determined ontology mappings [7] so that they may have to be re-determined to remain useful. Unfortunately, determining ontology mappings

is an expensive process even with the help of semi-automatic ontology matching techniques [8,25] that still involve a manual verification of correspondences and a parametrization effort. The importance on determining and adapting ontology mappings is underlined by the popular Ontology Alignment Evaluation Initiative (OAEI) [23]. OAEI provides real-world test data sets, in particular for matching the Adult Mouse Anatomy Ontology against the anatomy part of NCI Thesaurus. Unfortunately, the reference mapping of the anatomy task is based on 5 year old ontology versions<sup>1</sup> so that its quality for the current ontology versions remains unclear.

The evolution of ontology mappings has received very little attention so far, especially for the life science domain. For example it is unknown to what degree and how mappings between popular life science ontologies change and how ontology changes affect ontology mappings. There are many ways to compute mappings and it is not clear to what degree different match methods result in differently stable ontology mappings. Such information is expected to be useful for deciding about whether a previous ontology mapping is still reliable and upto-date or whether one has to perform an expensive adaptation of the mapping. To address these questions and issues we make the following contributions:

- We introduce a general versioning scheme which allows for studying the evolution of both, ontologies and mappings. (Sec. 2)
- We propose a generic change model to measure and compare the degree of change for ontologies and mappings. The model supports analyzing the impact of ontology evolution on mapping evolution, e.g., what ontology changes lead to the addition or deletion of correspondences in the mapping. (Sec. 3)
- We apply our model to three life science scenarios and evaluate how mappings between popular life science ontologies evolve. We also investigate mapping evolution for different match techniques. (Sec. 4)

In Sec. 5 we describe related work and conclude in Sec. 6.

# 2 Versioning Scheme for Ontologies and Mappings

# 2.1 Prelimiaries

In general an **ontology** O=(C,R,A) consists of concepts C which are interrelated by directed relationships R. Each concept has an unambiguous identifier such as an accession number. A concept typically has further attributes  $a \in A$  to describe the concept, e.g., name, synonyms, or definition. A relationship  $r \in R$  forms a directed connection between two concepts and has a specific type, e.g., is.a or part\_of. An **ontology mapping** (ontology alignment)  $M_{O1,O2}$  is a set of correspondences (c1,c2) whereby each correspondence interconnects two concepts  $c1 \in O1$  and  $c2 \in O2$  of the two ontologies. The mapping semantics depends on the intended use case but we assume that all correspondences of a mapping express the same semantic type, e.g., same-as or is-related-to.

<sup>&</sup>lt;sup>1</sup> As of 2012, the current reference ontology mapping has been created in 2007.

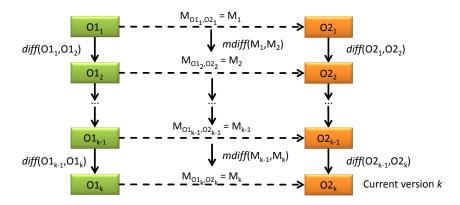


Fig. 1. General versioning scheme with multiple ontology and mapping versions

Since a purely manual creation of ontology mappings is a tedious and laborintensive task such mappings are usually determined by semi-automatic **ontology matching** techniques (see Sec. 5 for Related Work). Most matching approaches are metadata-based, i.e., they use the ontology representations themselves to find related concepts, in particular the names of concepts and contextual information like the names of the parent or child concepts within the ontologies. In our evaluation, we will analyze mapping changes for three typical metadata-based matchers (Sec. 4).

### 2.2 Versioning Scheme

We define an **ontology version**  $O_v = (C_v, R_v, A_v)$  as a snapshot of an ontology O released at a specific point in time. For simplicity we enumerate the versions with ascending numbers  $v = 1, 2, \ldots$  rather than using the actual release dates.

Ontology changes affect previously determined ontology mappings so that these mappings should be continuously adapted. Fig. 1 illustrates the general versioning scheme we adopt in this paper. There is a series of versions (v = 1...k) for a pair of ontologies O1 and O2 that are connected by an ontology mapping  $M_{O1,O2}$ . For simplicity we determine ontology mappings only between ontologies of the same version number, i.e., we create mappings  $M_v$  only between ontology versions  $O1_v$  and  $O2_v$  referring to the same specific point in time.

The difference between two ontology and mapping versions is denoted by  $diff(O_v, O_{v+1})$  and  $mdiff(M_v, M_{v+1})$ , respectively. The next section explains diff and mdiff in more detail.

# 3 Change Model for Ontologies and Mappings

We first describe our change model for ontologies and mappings and categorize the changes into different groups. We also propose simple change ratio indicators to assess the evolution intensity between successive ontology and mapping

Change operation	Type			
Insertion of a new concept to $O_{v+1}$				
Insertion of a subgraph to a concept				
Insertion of new relationship in $O_{v+1}$	Information extension			
Addition of an attribute (to an existing concept)				
Mark concept as non-obsolete				
Deletion of a concept in $O_v$				
Removal of a subgraph				
Deletion of an relationship in $O_v$	Information reduction			
Deletion of an existing attribute				
Mark concept as obsolete				
Split concept of $O_v$ into multiple concepts in $O_{v+1}$				
Merge concepts of $O_v$ into a single concept in $O_{v+1}$				
Concept substitution	Information revision			
Move concept				
Change attribute value				

**Table 1.** COntoDiff change operations (including their categorization in three groups) for ontology evolution  $O_v \mapsto O_{v+1}$ .

versions. We then propose indicators to assess the impact of ontology changes on ontology mappings.

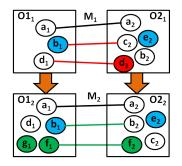
## 3.1 Ontology Changes

We start by defining what changes can occur between successive ontology versions  $O_v$  and  $O_{v+1}$ . Our model is based on the COntoDiff algorithm described in [13]. COntoDiff computes the difference  $diff(O_v, O_{v+1})$  between an old and a new version of an ontology and consists of the set of change operations that – when applied to  $O_v$  – transform the old into the new version. Basic change operations are concept and attribute additions or deletions. COntoDiff also determines more complex changes such as merging or splitting of concepts or the addition/deletion of subgraphs.

Table 1 lists all considered change operations and additionally categorizes them into one of three groups. The first group contains information extending operations that add information in  $O_v$  such as new concepts, relationships or attribute values. The second group, information reduction, includes change operations that remove information from  $O_v$ . All other operations including split and merge changes belong to the revise group.

For a quantitative change analysis we assign concepts both from  $O_v$  and  $O_{v+1}$  based on their change operations to one of the following sets:

- **Extension set:**  $Ext(O_{v \mapsto v+1}) = \text{set of concepts in } O_v \cup O_{v+1}$  where all concept-related change operations are information extending.



Ontologies		EXT	RED	REV	
Марр	ing	$\{f_1, g_1\} \cup \{f_2\}$	$\emptyset \cup \{d_2\}$	$\{b_1\} \cup \{e_2\}$	
ADD	$\{(b_1,b_2),(f_1,f_2)\}$ 2/3		0	1/2	
DEL	$\{(b_1,c_2),(d_1,d_2)\}$	0	1	1/2	

**Fig. 2.** left: Example evolution of two ontologies and a mapping. Concepts  $b_1$  and  $e_2$  have been revised,  $d_2 \in O2$  has been removed, and  $g_1$ ,  $f_1$ , and  $f_2$  have been added during the evolution from version  $v = 1 \mapsto 2$ . The mapping change between O1 and O2 comprises two new correspondences  $((b_1, b_2), (f_1, f_2))$  and two removed correspondences  $((b_1, c_1), (d_1, d_2))$ . **right:** Impact matrix of ontology and mapping changes.

- Reduction set:  $Red(O_{v \mapsto v+1})$  = set of concepts in  $O_v \cup O_{v+1}$  where all concept-related change operations are information reducing.
- **Revision set:**  $Rev(O_{v \mapsto v+1})$  = set of concepts in  $O_v \cup O_{v+1}$  that are involved in at least one change operation but belong neither to Ext nor to Red. Each concept is thus related to a revise operation or is related to both extending and reducing operations.

All other concepts remain unchanged, i.e., they are not affected by any change operation. Fig. 2 illustrates an evolution example for two ontologies O1 and O2. For example, the evolution from  $O2_1$  to  $O2_2$  might contain three change operations: insertion of concept  $f_2$ , deletion of concept  $d_2$ , and an attribute value change for concept  $e_2$ . The three concepts are thus assigned to Ext, Red, and Rev, respectively, i.e.,  $Ext(O2_{1\mapsto 2}) = \{f_2\}$ ,  $Red(O2_{1\mapsto 2}) = \{d_2\}$ , and  $Rev(O2_{1\mapsto 2}) = \{e_2\}$ . All other concepts of Fig. 2 are not affected by the change operations.

The size of the three concept sets Ext, Red, and Rev quantitatively characterizes the degree of change during the evolution from  $O_v$  to  $O_{v+1}$ . We therefore define the **ontology change ratio** as follows:

$$OCR(O_{v \mapsto v+1}) = \frac{|Ext(O_{v \mapsto v+1}) \cup Red(O_{v \mapsto v+1}) \cup Rev(O_{v \mapsto v+1})|}{|O_v \cup O_{v+1}|}$$

The ontology change ratio for O2 of our running example (Fig. 2) is thus  $OCR(O2_{1\mapsto 2}) = |\{f_2, d_2, e_2\}|/|\{a_2, b_2, c_2, d_2, e_2, f_2\}| = 0.5$ .

# 3.2 Mapping Changes

For ontology mapping evolution we employ a simple model that distinguishes between the addition and deletion of correspondences. Thus, between two consecutive mapping versions  $M_v$  and  $M_{v+1}$  we consider whether a new correspondence has been added (Add) or a previous one has been removed (Del). We group changed correspondences into the following sets:

- Addition set:  $Add(M_{v \mapsto v+1}) = M_{v+1} \setminus M_v$ - Deletion set:  $Del(M_{v \mapsto v+1}) = M_v \setminus M_{v+1}$ 

All other correspondences appear in both mapping versions and are thus unchanged. Based on the introduced sets we define the **mapping change ratio** as follows:

$$MCR(M_{v \mapsto v+1}) = \frac{|Add(M_{v \mapsto v+1}) \cup Del(M_{v \mapsto v+1})|}{|M_v \cup M_{v+1}|}$$

In the example of Fig. 2 there are two new correspondences, i.e.,  $Add(M_{1\mapsto 2}) = \{(b_1, b_2), (f_1, f_2)\}$ . and two deleted correspondences,  $(b_1, c_2)$  and  $(d_1, d_2)$ . Since there is one unchanged correspondence  $(a_1, a_2)$ , the mapping change ratio  $MCR(M_{1\mapsto 2})$  equals 4/5.

## 3.3 Impact of Ontology on Mapping Changes

To determine how ontology changes influence or trigger mapping changes it is useful to interrelate the different kinds of ontology changes and mapping changes. For this purpose, we interrelate the three sets of changed concepts (Ext, Red, Rev) with the two sets of changed correspondences (Add, Del). We will define six corresponding indicators and use them for both analyzing mapping evolution (see Sec. 4).

The **impact ratio** is the share of changed concepts that actually had an impact on the correspondences. For any set of ontology changes  $O_{Ch}$  (Ext, Red, or Rev) and mapping changes  $M_{Ch}$  (Add or Del) it is defined as follows:

$$IR(O_{Ch}, M_{Ch}) = \frac{|\{c \in O_{Ch} | \exists c' : (c, c') \in M_{Ch} \lor (c', c) \in M_{Ch}\}|}{|O_{Ch}|}$$

For example, to determine which fraction of additive ontology changes led to new correspondences we determine the impact ratio for  $O_{Ch} = Ext(O1_{1\mapsto 2}) \cup Ext(O2_{1\mapsto 2})$  and  $M_{Ch} = Add(M_{1\mapsto 2})$ . For the example in Fig. 2, two  $(f_1$  and  $f_2)$  out of the three Ext-concepts appear in the set of added correspondences, i.e., the changes in these two concepts had an impact on the mapping. Therefore IR(Ext, Add) equals  $\frac{2}{3}$ .

One would expect that Ext concepts mostly lead to correspondence additions whereas Red concepts usually account for correspondence deletions. However, as we will see in our evaluation (see Sec. 4), Ext concepts may also trigger correspondence deletions and Red concepts may lead to new correspondences depending on the match technique.

# 4 Analysis of Mapping Evolution

After introducing the experimental setup, we analyze ontology and mapping evolution for different life science scenarios. We then compare mapping evolution for different match strategies and evaluate the impact of ontology changes on mapping changes.

# 4.1 Setup

We consider three mapping scenarios:

- Anatomy: map Adult Mouse Anatomy Ontology (MA) to the anatomy part of NCI Thesaurus (NCITa)
- Molecular Biology: map the two Gene Ontology[10] sub-ontologies Molecular Functions (MF) and Biological Processes (BP)
- Chemistry: map Chemical Entities of Biological Interest (ChEBI) [5] to NCI Thesaurus (NCIT)

For each input ontology we map 10 versions on a half year basis between 2006-06 and 2010-12 with each other. We use the following meta-data based matchers to compute the confidence (similarity) for any concept pair of two ontologies:

- Name: String (trigram) similarity of concept names
- NameSyn: Maximal string (trigram) similarity of names and synonyms
- Context: String (trigram) similarity of the concatenated parent, concept, and children names

In this study we focus on the evolution of ontology mappings and do not evaluate the quality of matching. The choice of match strategies is based on previous studies where matching on concept names and synonyms achieved high quality especially for anatomy ontologies [11,12]. To obtain precise results we need to select the most likely correspondences exceeding a certain confidence threshold. We applied a default confidence threshold of 0.6; for the NameSyn matcher, we also considered a stricter threshold of 0.8. Moreover, for each input ontology concept, we only select the top correspondences in a small delta range (MaxDelta selection [6]).

#### 4.2 Ontology and Mapping Evolution

Fig. 3 gives an overview about the ontology and mapping sizes as well as their growth between June 2006 and Dec. 2010. For Anatomy, the combined size of concepts in domain and range ontology (|C|) grew only slightly by a factor 1.1 to almost 10,000 concepts. By contrast, |C| increased by 60 - 70 % to 30,000 and 120,000 concepts for  $Molecular\ Biology$  and Chemistry. In two of the three scenarios (Anatomy and  $Molecular\ Biology$ ), the mappings grow similarly strong as the ontologies while the Chemistry mappings grew by up to a factor 6. The especially high mapping growth for the Context matcher seems influenced by its

	ontologies		Name 0.6		NameSyn 0.6		NameSyn 0.8		Context 0.6	
	$ C_{2006-06} $	growth	$ M_{2006\text{-}06} $	growth	$ \mathbf{M}_{2006\text{-}06} $	growth	$ M_{2006\text{-}06} $	growth	$ \mathbf{M}_{2006\text{-}06} $	growth
Anatomy	8,806	1.1	1,496	1.1	1,636	1.1	1,264	1.1	1,272	1.0
Molecular Biology	18,974	1.6	852	1.1	1,531	1.7	251	1.6	465	1.6
Chemistry	69,005	1.7	1,353	3.9	3,242	3.2	1,930	3.7	277	6.1

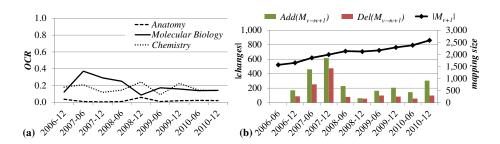
**Fig. 3.** Ontology and mapping growth factors. Number of concepts ( $|C_{2006-06}|$ ) and number of mapping correspondences ( $|M_{2006-06}|$ ) in the first considered version. |C| is the sum of domain and range ontology size for each match problem. Growth factors compare the first (2006-06) and last (2010-12) considered version.

very small mapping size which in turn is caused by its need to find similar names not only for the concepts but also for their parent and child concepts. Comparing the results for NameSyn with two different thresholds, we find that a higher threshold produces smaller mappings and achieves only a relatively small coverage, especially for  $Molecular\ Biology$ . For  $Molecular\ Biology$ , the  $Name\ matcher$  proved to determine the most stable mappings.

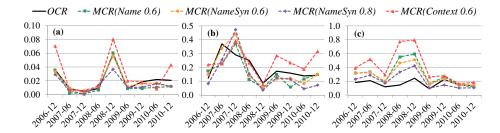
Fig. 4(a) shows ontology change factors (see Sec.3.3) between succeeding versions for the three domains during the 5-year observation period. For Anatomy there were only few changes compared to the other two domains. Molecular Biology shows high change rates until 2007 (nearly 40%). From 2008 on, change rates are comparable to those of Chemistry (around 20%). Fig. 4(b) illustrates more detailed mapping evolution results for NameSyn 0.6 in Molecular Biology. In general, correspondence additions dominate leading to a final mapping size of more than 2,500 correspondences. But there has also been a considerable number of deletions. In 2007-12 nearly 500 correspondences were removed from the mapping. This shows that there can be very heavy mapping changes.

## 4.3 Comparison of Match Strategies

To analyze the mapping stability for different match strategies in more detail, we examine a possible correlation between ontology and mapping changes over time. We therefore compute ontology and mapping change factors for all three



**Fig. 4.** (a) Ontology change factors. (b) Mapping evolution for *NameSyn 0.6* matcher in *Molecular Biology* example.



**Fig. 5.** Ontology and mapping change factors for three life science domain examples (a) *Anatomy*, (b) *Molecular Biology*, (c) *Chemistry* 

match scenarios and the four match strategies (Fig. 5 a-c). For Anatomy, ontologies and mappings only slightly changed (see y-axis range), while the other two scenarios experience a surprisingly high degree of mapping changes between 10 and 80 %. Except for *Chemistry* we observe a strong correlation between the ontology change factor (black continuous line) and the mapping change factors of the different match strategies (colored dashed lines). The Name matcher was relatively stable in general while the *Context* matcher was most heavily influenced by ontology evolution. This especially holds for *Chemistry* where 80% of the Context mappings changed in 2008. The reason for the relative instability of *Context* is mainly in its use of more ontological information that can change, i.e., changes on both parent and child concepts have an influence. For instance, moving a concept from one parent concept to another might completely change a concept's context. For *Molecular Biology* the mappings, (especially *NameSyn*), changed heavily in 2007-12, although the maximum ontology evolution already occurred in 2007-06. This results from successive modification of GO-BP and GO-MF in 2007. The combined changes in both sub-ontologies seem to have led to numerous mapping changes in 2007-12.

## 4.4 Impact of Ontology on Mapping Changes

Fig. 6 illustrates the real impact of ontology changes (Ext, Red, Rev) on mapping changes (Add, Del). We exemplarily show results for  $NameSyn\ 0.6$  and computed the average over all versions. The table shows the number of changed concepts as well as the ratio having impact on mapping changes (IR). First, we can observe that a high number of ontology extensions, reductions and revisions has no impact on the ontology mappings (>80%). This is due to a limited match coverage since changed ontology parts that are not covered by the ontology mapping do not result in mapping changes. Second, extending ontology changes (Ext) primarily cause correspondence additions and no or only few correspondence deletions for all three scenarios. Third, Red concepts are primarily involved in correspondence deletions but also in some additions. The latter might result from specific matcher characteristics. Imagine a concept loses a synonym and also the correspondence based on this synonym. This can enable a new correspondence

	Ext	IR <sub>Ext</sub>		Red	IR <sub>Red</sub>		Rev	IR <sub>Rev</sub>	
		$\rightarrow Add$	→Del	iKea i	→Add	→Del	inevi	$\rightarrow Add$	→Del
Anatomy	95	18.7%	0.1%	7	0.0%	7.8%	89	6.8%	4.1%
Molecular Biology	2,359	4.6%	0.7%	223	2.4%	8.8%	2,209	3.5%	2.1%
Chemistry	8,377	11.7%	1.2%	366	3.5%	5.3%	6,441	8.1%	4.0%

**Fig. 6.** Impact of ontology concept changes (Ext, Red, Rev) on mapping changes (Add, Del) for NameSyn 0.6. Average values for absolute change number (|Ext|, |Red|, |Rev|) and impact association ratios  $(IR(O_{Ch}, M_{Ch})$  displayed as percentage) over all considered versions

by relating the concept to another one than before. Thus, a synonym deletion can lead to a correspondence deletion and addition in one evolution step. Finally, revised concepts (Rev) trigger both, Add and Del. This is intuitive since revised concepts might have been extended and reduced in one evolution step (e.g., attribute addition and deletion). In general, ontology revisions account for a high share of mapping changes while deletions play only a minor role.

# 4.5 Summary

We evaluated ontology and mapping evolution for three real-world life science domains (Anatomy, Molecular Biology and Chemistry) and took four match-strategies into account. The analysis results show that especially Molecular Biology and Chemistry underlie heavy ontology extensions and revisions whereas Anatomy is relatively stable. Since existing knowledge is mainly extended or revised, we find only few ontology reducing changes for all domains. Ontology evolution heavily influenced mappings computed by different metadata-based match strategies. Especially, the structural matcher Context produced rather unstable results whereas mappings based on the Name matcher are relatively stable. As expected, ontology extensions primarily lead to correspondence additions and information reducing ontology changes primarily lead to the removal of correspondences. Ontology revisions play an important role and result in both the addition and deletion of correspondences.

## 5 Related Work

In the last decade, ontology matching to semi-automatically create ontology mappings has become an active research field (see [8,24] for overviews). In the life sciences especially the matching of anatomy ontologies [31] and molecular biological ontologies [2] has attracted considerable interest. Most match approaches focus on improving the quality of computed mappings by applying different matchers (e.g., based on the name/synonyms of concepts, the ontology structure or associated instances) in a workflow-like manner. For comparing available match systems w.r.t. their quality the OAEI [23] provides gold standard mappings, e.g., between MA and NCIT.

Previous work on ontology evolution (see [9,15] for surveys) focused on ontology versioning [18], the evolution process itself [26] as well as the detection of changes between ontology versions [21]. Few approaches investigate how changes in ontologies should be propagated to dependent artifacts such as instances or annotations. For example, the ontology evolution process proposed in [27] includes a change propagation phase where performed changes are propagated to other ontologies that are based on the modified ontology.

The evolution of ontology mappings has received only little attention so far. In our previous work [14] we studied the evolution of mappings without considering interdependencies to ontology evolution. In a further study [29] we focused on the stability of correspondences created by an instance-based matcher and proposed measures which allow for a classification of (un)stable correspondences. [7] discusses possible techniques to maintain mappings in an automatic way.

In contrast to previous work this study focuses on the impact of ontology on mapping changes, i.e., we investigate (1) how ontology mappings change and (2) study how ontology changes correlate with mapping changes for different matchers. In our evaluation we use real-world data sets from several life science domains. The mapping versions under investigation were created with previously evaluated matchers such as name or name/synonym using the GOMMA system [17].

## 6 Conclusion and Future Work

We studied the evolution of ontology mappings and analyzed the ontology changes triggering mapping changes as well as the influence of different match techniques. Our analysis covered three life science mappings and three match strategies. Except for anatomy ontologies, we observed that ontology mappings based on common match strategies using name and synonym information often experience heavy changes. The results indicate a significant correlation between ontology and mapping changes depending on the utilized match strategy and mapping coverage.

In future work, we plan to investigate how known ontology changes can be used to semi-automatically adapt ontology mappings without a completely new mapping determination.

## References

- 1. Adult Mouse Anatomy: http://www.informatics.jax.org/searches/AMA\_form
- 2. Bodenreider, O., Burgun, A.: Linking the gene ontology to other biological ontologies. In: Proc. ISMB2005 SIG meeting on Bio-ontologies. pp. 17–18 (2005)
- 3. Bodenreider, O., Hayamizu, T., Ringwald, M., et al.: Of mice and men: Aligning mouse and human anatomies. In: Proc. of AMIA Annual Symposium (2005)
- 4. Bodenreider, O., Stevens, R.: Bio-ontologies: current trends and future directions. Briefings in bioinformatics 7(3), 256–274 (2006)
- 5. Chemical entities of biological interest: http://www.ebi.ac.uk/chebi/

- Do, H.H., Rahm, E.: Coma: a system for flexible combination of schema matching approaches. In: Proceedings of VLDB. pp. 610–621 (2002)
- 7. Dos Reis, J., Pruski, C., Da Silveira, M., Reynaud, C.: Analyzing and supporting the mapping maintenance problem in biomedical knowledge organization systems. In: In Proc. of SIMI Workshop at ESWC (2012)
- 8. Euzenat, J., Shvaiko, P.: Ontology matching. Springer-Verlag New York (2007)
- 9. Flouris, G., Manakanatas, D., Kondylakis, H., et al.: Ontology change: Classification and survey. The Knowledge Engineering Review 23(2), 117–152 (2008)
- Gene Ontology Consortium: The gene ontology project in 2008. Nucleic Acids Res. 36(Database Issue), D440–D444 (2008)
- 11. Ghazvinian, A., Noy, N., Musen, M.: Creating mappings for ontologies in biomedicine: Simple methods work. In: Proc. of AMIA Annual Symposium (2009)
- 12. Gross, A., Hartung, M., Kirsten, T., Rahm, E.: Mapping composition for matching large life science ontologies. In: 2nd Intl. Conf. on Biomed. Ontology (ICBO) (2011)
- Hartung, M., Gross, A., Rahm, E.: Rule-based Generation of Diff Evolution Mappings between Ontology Versions. CoRR abs/1010.0122 (2010)
- 14. Hartung, M., Kirsten, T., Rahm, E.: Analyzing the evolution of life science ontologies and mappings. In: Data Integration in the Life Sciences. pp. 11–27 (2008)
- 15. Hartung, M., Terwilliger, J.F., Rahm, E.: Recent advances in schema and ontology evolution. In: Schema Matching and Mapping, pp. 149–190. Springer (2011)
- 16. Jakoniene, V., Lambrix, P.: Ontology-based integration for bioinformatics. In: Proc. of ODBIS Workhop at VLDB. pp. 55–58 (2005)
- 17. Kirsten, T., Gross, A., Hartung, M., Rahm, E.: Gomma: a component-based infrastructure for managing and analyzing life science ontologies and their evolution. Journal of Biomedical Semantics 2, 6 (2011)
- Klein, M., Fensel, D., Kiryakov, A., Ognyanov, D.: Ontology versioning and change detection on the web. In: Proc. of EKAW. pp. 247–259 (2002)
- Lambrix, P., Tan, H., Jakoniene, V., Strömbäck, L.: Biological ontologies. In: Semantic Web: Revolutionizing Knowledge Discovery in the Life Sciences, pp. 85–99. Springer Verlag (2007)
- 20. NCI Thesaurus: http://ncit.nci.nih.gov/
- 21. Noy, N.F., Musen, M.A.: Promptdiff: A fixed-point algorithm for comparing ontology versions. In: Proc. of Nat. Conf. on Artificial Intelligence. pp. 744–750 (2002)
- 22. Noy, N., Shah, N., Whetzel, P., et al.: Bioportal: ontologies and integrated data resources at the click of a mouse. Nucleic acids res. 37(suppl 2), W170–W173 (2009)
- 23. Ontology Alignment Evaluation Initiative: http://oaei.ontologymatching.org/
- 24. Rahm, E.: Towards Large Scale Schema and Ontology Matching. In: Schema Matching and Mapping, chap. 1, pp. 3–27. Springer (2011)
- 25. Rahm, E., Bernstein, P.A.: A survey of approaches to automatic schema matching. The VLDB Journal 10(4), 334–350 (2001)
- 26. Stojanovic, L.: Methods and tools for ontology evolution. Ph.D. thesis, University of Karlsruhe (2004)
- 27. Stojanovic, L., Maedche, A., Motik, B., Stojanovic, N.: User-driven ontology evolution management. In: Proc. of EKAW. pp. 285–300 (2002)
- 28. Thomas, P., Mi, H., Lewis, S.: Ontology annotation: mapping genomic regions to biological function. Current opinion in chemical biology 11(1), 4–11 (2007)
- 29. Thor, A., et al.: An evolution-based approach for assessing ontology mappings a case study in the life sciences. In: BTW. pp. 277–286 (2009)
- 30. UBERON: http://obofoundry.org/wiki/index.php/UBERON:Main\_Page
- 31. Zhang, S., Bodenreider, O.: Experience in aligning anatomical ontologies. International journal on Semantic Web and information systems 3(2), 1–26 (2007)