# Smart Jacket as a Collaborative Tangible User Interface in Crisis Management

Monica Divitini<sup>1</sup>, Babak A. Farshchian<sup>2</sup>, Jacqueline Floch<sup>2</sup>, Bjørn Magnus Mathisen<sup>2</sup>, Simone Mora<sup>1</sup> and Thomas Vilarinho<sup>2</sup>

> <sup>1</sup> NTNU, N-7491 Trondheim, Norway {monica.divitini, simone.mora}@idi.ntnu.no

<sup>2</sup> SINTEF ICT, N-7465 Trondheim, Norway {babak.farshchian, jacqueline.floch, bjornmagnus.mathisen, thomas.vilarinho }@sintef.no

**Abstract.** Collaborative AmI technologies have the potential to increase the efficiency and effectiveness of rescuers during crisis response work. However, few AmI technologies are designed specifically for such scenarios. Our findings from a number of case studies have resulted in a set of requirements. In this paper we present some of these findings. We then present a second generation AmI tool that was developed to support our users. The tool is a jacket equipped with a number of sensors/actuators allowing coordinators to draw the attention of rescuers in the field and to provide them information and commands. The tool is currently undergoing evaluation in collaboration with our users.

## 1 Introduction

The ability to get accurate and on-time situation awareness and to coordinate rescuer teams effectively is essential for crisis management. The efficiency of response actions impacts directly on the extent of damages, the number of saved lives and the reduction of risks for rescuers. A major challenge for rescuers on the fields is to combine tasks that require full concentration and physical effort with the use of communication and collaboration tools. Today, a number of technical tools, such as computers, sensors, cameras and ad-hoc networking equipment, are regularly operated by rescuers in disaster areas. Pervasive and ambient computing technology can be applied to support the rapid and accurate collection of data, and efficient decision-making, and situational awareness [1]. Moreover, a variety of collaborative software tools are used to manage and coordinate rescuer teams [2]. Research shows that traditional desktop-based computer interfaces are not suited for supporting all the collaboration needs in the field. Social and cognitive aspects should be considered strongly when designing future systems. For instance, Kwon et al. [3] report that that the use of synchronous audio communication can create overload and sometimes confuse the rescuers.

This paper focuses on the user interface with the system. We explore tangible user interfaces that can be integrated in a smooth and non-intrusive manner in the rescuer environment, and plugged in and shared in a collaborative software tool. An example of such tangible interfaces, a smart jacket, is presented. In addition, related to cognitive aspects, we explain how the capabilities of the presented tool can be exploited to reduce abruptions when sharing information during a rescue.

This paper is structured as follows: Section 2 shortly introduces the research approach. Section 3 describes our findings from a number of case studies and observations of users. Section 4 and 5 describe our scenario and how our implementation can potentially solve some coordination problems for the rescuers. Section 6 presents the system implementation. Finally Section 7 concludes this paper and presents our future research plan.

## 2 Research approach

Our research follows the design science paradigm [4]. While behavioural-science approaches focus mainly on the use and benefits of a system implemented in an organization, design science approaches develop and evaluate IT artefacts intended to solve identified organizational problems. Developing such artefacts requires *domain knowledge* and justification in form of proper *evaluations*. The design science recursive process was used to develop our system.

Our research started with two sets of domain-related data from two European R&D projects, Mirror<sup>1</sup> and SOCIETIES<sup>2</sup>. As part of the Mirror project, a set of case studies and observations involved rescuers from the Italian civil defence during a simulation of a massive disaster held in 2011 in Italy [5]. Another set of data came from focus groups and interviews with the European Urban Search And Rescue (USAR) as part of the SOCIETIES project [6]. The analysis of these data gave us a set of overall requirements that will be discussed in the next section. Based on this set of requirements we developed a first generation tool: a wristband developed using the Arduino platform<sup>3</sup> for the rescuer (see Figure 1), and a table-top interface for the coordinator[5]. Informal demonstrations of the tool for our users revealed several shortcomings in the tool. Based on this feedback we developed the second generation of the tool which is documented in the following sections in this paper. The second generation is also integrated with the collaboration-support platform being developed in the EU project SOCIETES, and in this way is also used as a proof-of-concept for that platform.

<sup>&</sup>lt;sup>1</sup> http://www.mirror-project.eu/

<sup>&</sup>lt;sup>2</sup> http://www.ict-societies.eu/

<sup>&</sup>lt;sup>3</sup> http://www.arduino.cc/




Figure 1: The first prototype of a tangible interface to support cooperation during a crisis

## **3** User observations and requirements

User studies carried out during a simulation of a massive disaster held in 2011 in Italy have shown that rescuers still rely largely on handheld transceivers (e.g. walkie-talkies) to communicate and coordinate the work. During rescue operations, the rescuers are given instructions by a coordinator through radio broadcasts. At the same time, they have to communicate back information, such as their position, environmental data (temperature, humidity, air quality) in a half-duplex communication channel. Rescuers need to remember and execute the tasks they are assigned to (by the coordinator) without any technological aid. In the meantime personnel in the coordinator side transcribe radio communication and update the positions of the teams and data they have collected using annotations on a map.

We divided our analysis based on the two main users in our scenarios: the *rescuers* (in the disaster field) and the *coordinators* (in a back office or in a tent coordinating the rescue). From an AmI perspective, the rescuer role is the most interesting one. Our observations showed that the usage of consumer hardware, like touch-screen smartphones or tablets, is not a good design choice for the rescuers. Indeed rescuers wear touchscreen-unfriendly gloves, require high screen readably, and depend on high battery capacity. Also, they often wear blouses without additional pockets for such devices. Furthermore the design should avoid requiring the rescuer to interrupt her task in order to interact with the tool.

The first prototype of a tangible and wearable device to support data capturing and inter-role coordination was developed in the shape of a wristband (Figure 1). It supports automatic capture of the rescuer's location, environmental temperature and noise, and it is able to display text messages broadcasted by the coordinators. The rescuer can send a digital acknowledgement to the coordinators, for example when a task has been accomplished, without interrupting the work (using gestures and proximity-activated buttons). An early evaluation of the prototype with users has revealed a good acceptance of the system. However, the size of the tool and its wearability weren't considered satisfactory. The users called for a smaller device and asked for a user interface able to be operated leaving hand and lower arms totally free to operate in the rescue scene.

## 4 Scenario and tool functionality

Based on our observations the following application scenario (see Figure 2) is set up and implemented. The scenario will be evaluated by the USAR team in SOCIETIES.

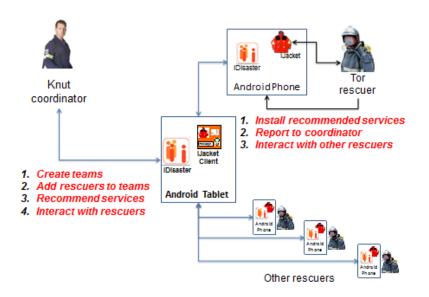


Figure 2: Coordinator and rescuers each have their own user interface.

**Background.** An earthquake of magnitude 7.8 with epicentre about 32 km South-West of the island of Cyprus has caused severe damage and casualties. The local response capacity is exceeded and the government of Cyprus has requested international assistance. Several international rescue experts, like USAR and medical support have been sent to Cyprus to support the local emergency management.

**Initial technical setup**. All team members are equipped with Android devices running the collaboration tool *iDisaster*. Knut the coordinator uses an Android tablet (simulating a laptop), while Tor the rescuer uses an Android touch-based phone (see Figure 2). As part of the initial setup (prior to the operational phase in the field) the following actions are performed by the coordinator and each rescuer:

Knut (Coordinator):

- 1. Creates teams: Knut uses iDisaster GUI to create a new team called "Larnaca" with information about the mission, location of the mission, and other relevant information about the disaster.
- 2. Adds rescuers to the team: Knut browses a directory of rescuers and adds the ones needed for this mission, including Tor. After the rescuers are added, they get access to the "Larnaca" shared space provided by iDisaster, created in step 1 above.

#### Smart Jacket as a Collaborative Tangible User Interface in Crisis Management 5

3. Recommends services: Each mission will have specific needs regarding what tools will be used. Knut browses a directory of services and adds them as recommended services to the shared area for the team to use. One of these services is *iJacket*. Services give access to external physical tools such as sensors and actuators.

Tor (Rescuer):

- Installs recommended services: After Tor is added to the "Larnaca" team 1. he receives a notification and is asked whether he wants to add the recommended services (apps) to his phone. He answers yes and some software is downloaded and installed automatically on the smart phone.
- Sets up services and tools: One of the services that were recommended by 2. Knut was the iJacket service. This is a service that supports communication with the smart jacket that all rescuers wear (see Figure 3). Tor scans the jacket QR-code to establish connection between his Android smartphone and the smart jacket (Figure 3.B). The service displays the set of actuators and sensors available on the jacket. Tor can test that they all work properly: display, loudspeaker, LED lamp and vibrator are all operative.

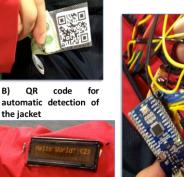
Operation in the field. Following the preliminary set up, all rescuers have now joined their teams. Knut coordinates individuals and teams using the iDisaster GUI and the services. Using the iJacket client, he commands Tor to examine the structure of a building in the Athenon street. Tor's jacket immediately vibrates and displays the command. Later, as the weather forecast indicates shifting winds, he sends a warning to all team members in Larnaca. The LED lamps on their jackets are switched on. At any moment, the team members can, using iDisaster, retrieve the messages sent to the teams or to themselves.



B) QR

the jacket

A) The smart jacket is embedded in a normal iacket and can be worn as a normal iacket.



D) The Arduino board and the wiring inside the lining of the jacket

C) LCD screen showing messages sent by coordinator

Figure 3: The smart jacket

## 5. Analysis of the scenario

Rapid and undisruptive coordination of actions and situation awareness are the main goals of the system. This is done through

- a) A light-weight mechanism for sharing of information: The system supports real-time sharing of information that is posted in a shared space called a CIS (Collaborative Interaction Space). "Larnaca" in the example above is a CIS.
- b) Undisruptive interaction mechanism, in particular for the rescuers: Rescuers should be able to concentrate on their tasks. Physical user interfaces support peripheral awareness of situations without the need for complicated operations. The system interface, in form of the smart jacket, tries not to compete for their attention.

In this phase of our research we have focused mainly on the "Operation in the field" part of the scenario. We have tried to apply points a) and b) to the field operation phase. The "Initial technical setup" might seem too complicated in its current form. There are a number of opportunities to improve the setup phase such as using templates and recommendations. One particular example is the use of QR codes and NFC tags to facilitate the setting up of tools such as the smart jacket and other sensors/actuators. This is already part of our implementation. In the near future we will do more experiments in order to improve the initial setup phase.

## 6 Implementation

We are using a number of exiting platforms to realize our scenario.

- Arduino<sup>4</sup> boards and sensors/actuators are used inside the jacket in order to implement the physical prototype. Figure 3.C and D show how the physical prototype looks like. Figure 4 below shows how this is done in the overall architecture.
- Android OS<sup>5</sup> and devices are used to implement the remaining parts of the user interaction (the middle box of Figure 4).
- Virgo and OSGi<sup>6</sup> are used for implementing a back-end where shared data from a CIS is stored and accessed by the various Android devices (left-most box in Figure 4).

On top of the above platform we have built a number of components (shown as grey boxes in Figure 4):

• CIS Manager: This is a back-end component that stores data about shared spaces (CISs). It provides interfaces for creating, managing and notifying about changes.

<sup>&</sup>lt;sup>4</sup> http://www.arduino.cc/

<sup>&</sup>lt;sup>5</sup> http://android.com/

<sup>&</sup>lt;sup>6</sup> http://www.eclipse.org/virgo/

### Smart Jacket as a Collaborative Tangible User Interface in Crisis Management 7

- CIS Manager client: This is an Android-based client for CIS Manager. It is implemented in form of an Android Content Provider<sup>7</sup>. It communicates with CIS Manager using XMPP messaging technology<sup>8</sup>.
- iDisaster and iJacket: These are Android applications that allow coordinator and rescuer to interact with and configure the functionalities provided by CIS Manager and the smart jacket.
- Bluetooth library (BT lib) and Jacket app are Arduino-based applications that facilitate communication between iJacket and the real jacket.

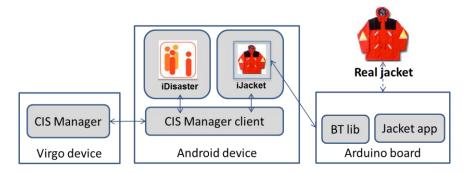


Figure 4: Overall architecture. Grey boxes are implemented for the realization of the scenario.

## 7 Conclusion and further work

Our near future work is to evaluate the current prototype with our users. Our focus will be on the user interaction mechanism, which metaphors are suited for crisis management work and which hare not, and get feedback on what sensors and actuators will be necessary for a real field deployment of such a physical tool. In the long run we want to collect and systematise knowledge about what interaction metaphors are empirically proven to work in the similar scenarios where physical work is in focus.

From a technical point of view, our goal is to develop a library or toolkit of primitives that will make it easier for application developers to develop similar physical applications on top of Arduino and Android.

**Acknowledgments.** Our research is supported by EU IST 7th framework programme. This paper results from the collaboration between the projects SOCIETIES (contract 257493) and Mirror (contract 257617).

<sup>&</sup>lt;sup>7</sup> Content providers are a standard way of providing access to shared data in an Android device.
<sup>8</sup> http://xmpp.org

## References

- 1. Lukowicz, P., Baker, M.G., Paradiso, J.: Guest Editors' Introduction: Hostile Environments. IEEE Pervasive Computing. 9, 13–15 (2010).
- Hiltz, S.R., Diaz, P., Mark, G.: Introduction: Social media and collaborative systems for crisis management. ACM Transactions on Computer-Human Interaction. 18, 1–6 (2011).
- Kwon, G.H., Smith-Jackson, T.L., Bostian, C.W.: Socio-cognitive aspects of interoperability: Understanding communication task environments among different organizations. ACM Transactions on Computer-Human Interaction. 18, 1–21 (2011).
- 4. Hevner, A.R., March, S.T., Park, J., Ram, S.: Design Science in Information Systems Research. MIS Quarterly. 28, (2004).
- Cernea, D., Mora, S., Perez, A., Ebert, A., Kerren, A., Divitini, M., Gil de La Iglesia, D., Otero, N.: Tangible and Wearable User Interfaces for Supporting Collaboration among Emergency Workers. In: Herskovic, V., Hoppe, H.U., Jansen, M., and Ziegler, J. (eds.) Collaboration and Technology. pp. 192–199. Springer Berlin Heidelberg, Berlin, Heidelberg (2012).
- 6. Jacqueline Floch, Michael Angermann, Edel Jennings, Mark Roddy: Exploring Cooperating Smart Spaces for Efficient Collaboration in Disaster Management. Proceedings of the 9th International ISCRAM Conference., Vancouver, Canada (2012).